

ANNUAL REPORT 2 0 2 0





About Us

Accountemps®

Robert Half® Finance & Accounting

Robert Half® Management Resources

Robert Half® Technology

OfficeTeam®

Robert Half® Legal

The Creative Group®

Protiviti[®]

Founded in 1948, Robert Half is a global specialized staffing and consulting firm. Our purpose and the lasting effect we have on the people we serve have never wavered: We provide job seekers with meaningful employment, and we assist businesses in locating the talent they need to succeed. Our consulting and internal audit business, Protiviti, helps companies solve increasingly complex business problems, often through managed solutions where our staffing practice areas and Protiviti work together.

Our staffing professionals have expert knowledge of local labor markets around the world and use advanced artificial intelligence to match clients with skilled talent regardless of geography. That unique combination of personal attention and cutting-edge technology helps Robert Half deliver exceptional service to both employers and job candidates. The deep expertise of Protiviti professionals provides clients with consulting and managed solutions in finance, technology, operations, data, analytics, governance, risk and internal audit.

Robert Half has more than 300 staffing locations worldwide, including 88 locations in 17 countries outside the United States. Protiviti and its independently and locally owned Member Firms serve clients through a network of more than 85 locations in 28 countries.

Selected Financial Data

(in millions, except per share amounts) YEARS ENDED DECEMBER 31,


	2020	2019	2018	2017	2016	2015	2014	2013	2012	2011	2010
INCOME STATEMENT											
Service revenues	\$ 5,109.0	\$ 6,074.4	\$5,800.3	\$ 5,266.8	\$5,250.4	\$ 5,094.9	\$ 4,695.0	\$4,245.9	\$ 4,111.2	\$ 3,777.0	\$ 3,175.1
Combined segment income,* non-GAAP**	\$ 421.8	\$ 621.8	\$ 588.9	\$ 517.3	\$ 554.5	\$ 580.7	\$ 497.2	\$ 398.3	\$ 343.4	\$ 249.4	\$ 115.0
Net income	\$ 306.3	\$ 454.4	\$ 434.3	\$ 290.6	\$ 343.4	\$ 357.8	\$ 305.9	\$ 252.2	\$ 209.9	\$ 149.9	\$ 66.1
Diluted net income per share, as reported	\$ 2.70	\$ 3.90	\$ 3.57	\$ 2.33	\$ 2.67	\$ 2.69	\$ 2.26	\$ 1.83	\$ 1.50	\$ 1.04	\$.44
Diluted net income per share, non-GAAP**			\$ 3.61	\$ 2.60							
Diluted shares	113.3	116.4	121.6	124.9	128.8	132.9	135.5	137.6	139.4	141.8	144.0
Dividends declared per share	\$ 1.36	\$ 1.24	\$ 1.12	\$.96	\$.88	\$.80	\$.72	\$.64	\$.60	\$.56	\$.52
CASH FLOWS											
Net cash flows before financing activities	\$ 606.0	\$ 417.5	\$ 483.8	\$ 374.5	\$ 329.8	\$ 320.3	\$ 252.1	\$ 211.4	\$ 216.2	\$ 192.9	\$ 136.8
Capital expenditures***	\$ 66.6	\$ 89.8	\$ 42.5	\$ 40.8	\$ 83.0	\$ 75.1	\$ 62.8	\$ 53.7	\$ 50.1	\$ 56.5	\$ 35.1
BALANCE SHEET											
Total assets	\$2,557.4	\$ 2,311.4	\$ 1,903.1	\$ 1,867.5	\$ 1,778.0	\$ 1,671.0	\$ 1,620.8	\$ 1,497.7	\$ 1,367.0	\$ 1,297.4	\$ 1,272.6
Debt financing	\$ 0.2	\$ 0.5	\$ 0.7	\$ 0.8	\$ 1.0	\$ 1.2	\$ 1.3	\$ 1.4	\$ 1.5	\$ 1.7	\$ 1.8

Stockholders'

equity

\$1,205.3 \$ 1,143.7 \$ 1,063.2 \$ 1,105.3 \$ 1,086.6 \$ 1,003.8 \$ 979.9 \$ 919.6 \$ 842.0 \$ 800.5 \$ 834.4

^{*} Previously labeled operating income
** See Appendix A to the Company's Proxy Statement mailed to stockholders in April 2021 for a reconciliation of the non-GAAP measures to the most comparable GAAP measures: https://www.roberthalf.com/investor-center/sec-filings/definitive-14a.
*** Capital expenditures for the years ended December 31, 2020, and 2019 include capitalized cloud computing implementation costs.





To Our Stockholders

2020 was a year unlike any other, and our business quickly adapted to the resulting challenges. We prioritized the health and safety of our employees and engagement professionals by quickly transitioning to a remote work infrastructure. Despite these unprecedented times, our workforce helped our clients manage their businesses and our job candidates find rewarding work. We remained both cost-disciplined and adaptive. We applaud our dedicated employees for their agility, persistence and resilience throughout this time. As we look ahead, we are encouraged by the passion and commitment of our leaders and employees.

While the impact of COVID-19 on the global economy and labor market adversely affected our results, particularly during the second and third quarters, we began to meaningfully recover by year-end.

Full-year global revenues were \$5.1 billion, a decrease of 16 percent from \$6.1 billion in 2019. U.S. revenues decreased by 15 percent to \$4.0 billion. International revenues decreased by 18 percent to \$1.1 billion compared with 2019 and accounted for 22 percent of the company total.

Protiviti, our global business consulting subsidiary, performed particularly well, demonstrating resiliency, growth and accelerated integration with our staffing divisions. Full-year revenues of \$1.3 billion grew by 12 percent compared to 2019. In the fourth quarter alone, Protiviti revenues increased 19 percent, to \$362 million, over the fourth quarter of 2019. As of the end of 2020, this business had

registered 13 consecutive quarters of year-over-year revenue growth and represented 25 percent of total annual revenue.

Net income was \$306 million, or \$2.70 per share, on revenues of \$5.1 billion. This compares to net income of \$454 million, or \$3.90 per share, on revenues of \$6.1 billion in 2019.

Despite the pandemic headwinds, our 2020 cash flow remained strong as we converted receivables to cash at a rate consistent with pre-COVID times. This allowed us to continue driving our capital allocation strategy forward. We increased our dividend for 2020, totaling \$1.36 per share for the year or total cash outlay of \$156 million. We also resumed share repurchases in the third quarter after a brief pause during the second quarter. We then renewed our share repurchase plan, authorizing the repurchase of an additional 10 million shares. Return on invested capital for the year was 26 percent.

Financial Highlights

AND HISTORY

SERVICE REVENUES

(in millions)





NET INCOME

(in millions)



DILUTED NET INCOME PER SHARE

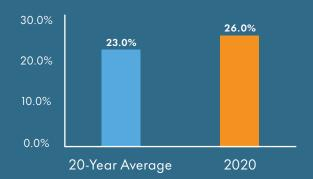


DIVIDENDS DECLARED PER SHARE

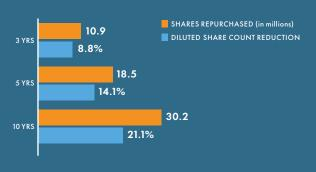


RETURN ON INVESTED CAPITAL

2020 vs. 20-Year Average



REPURCHASES AND DILUTED SHARE **COUNT REDUCTION** (as of Q4 2020)



GAAP measures: https://www.roberthalf.com/investor-center/sec-filings/definitive-14a.

OUR PEOPLE

Now more than ever, we believe the strength of our brands, people, technology and professional business model positions us for future success.

Robert Half's personalized service delivered by our passionate employees is the backbone of the enterprise. Our workforce is well-tenured and focused on increasing productivity as we move through 2021. Our cycle-tested management team has a strong track record of navigating through economic downturns and into recoveries.

TECHNOLOGY AND INNOVATION

Given the transition to remote work, our multiyear digital transformation accelerated, bolstered by our deep experience with technology solutions, proven methodology and expertise. Our people and platforms showed critical agility in how we were able to transition to remote operations, all while maintaining our high levels of client service and support.

Our technology investments improved our client and candidate interaction experience, making it easier to hire or be hired and providing our customers with choice. Our advanced AI-driven technology

"Our people and platforms showed critical agility in how we were able to transition to remote operations."

capabilities provided clients with real-time choices of candidates from inside and outside their local market area. As of this writing, we are the No. 1ranked talent and staffing app in both the Apple and Google app stores. We improved our customerfacing web experience, and our talent acquisition strategies helped our staffing professionals make better matches and be more productive.

OPPORTUNITIES FOR GROWTH

Today's labor market is more intricate and nuanced than ever before. We are in the midst of a global health crisis, a technological revolution and an increasing focus on sustainability, all of which are moving the job market in new directions.

Our core staffing business has a long history of navigating complex economic cycles, and recent events have proved to be no different. Our traditional small-business client base is poised to participate in any early-cycle recovery, which has long been a significant source of growth for the company.

Protiviti has significantly expanded its capabilities to a balanced suite of service offerings that includes technology consulting, internal audit and financial advisory, regulatory compliance remediation and transformation, and business performance improvement. This diversified portfolio of solution offerings provides the foundation for multiple avenues of additional growth.

We are seeing more firms utilize a combination of integrated consulting services and talent support. Accordingly, we are experiencing heightened demand for our Protiviti and Robert Half managed solutions. By offering expert consulting capabilities along with our deep, geographically diverse talent pool, our solutions are as nimble as the companies that solicit them. These offerings have enabled better integration with our staffing solutions, creating a compelling value proposition and facilitating entry into new markets. The collaboration between Protiviti and staffing is at an all-time high, and we believe this offering is unique in today's marketplace and will be a high-potential growth opportunity going forward.

Because of our long operating history, new technology innovations, vast candidate pool and joint offerings with Protiviti, we have expanded our client portfolio to many more midsize and large clients. Our aggressive go-to-market strategy with clients in the public sector and financial institutions of all sizes has also yielded meaningful wins and new relationships. As a result, our mid- and largecap client base as a percentage of total revenues has increased to over 30 percent as of the end of the year.

LOOKING AHEAD

We face 2021 with renewed optimism. Our key staff are committed to driving the continued success of our enterprise. We expect our ongoing investments in growth opportunities and technology innovation will accelerate performance once pandemic conditions subside.

"Ultimately our brands are among the strongest, most recognized and respected across both the staffing and consulting industries."

Fundamentals improved during the second half of 2020, and most economists expect this to accelerate into 2021. As business conditions improve, our clients will be entering one of the best labor markets in recent memory. We will be well-positioned to help them with pent-up project demand and increasing transaction volumes as well as upskilling staff where needed, including out-of-market remote resources.

Our strategic staffing consultants can and will help clients of all sizes plan ahead and understand how to shape their future talent needs. Protiviti's pipeline remains strong across each of its solution areas, and its future is bright.

Ultimately our brands are among the strongest, most recognized and respected across both the staffing and consulting industries. Our balance sheet remains rock solid and has positioned us for future success. Our people are among the most driven and resourceful in the industry. Their dedication to serving our customers and their businesses and sparking innovation is unwavering.

We sincerely thank our dedicated employees, directors, business partners and you, our loyal stockholders, for continuing to support our promising mission. Here's to a healthy 2021.

Respectfully submitted,

Harold M. Messmer, Jr.

Executive Chairman

Abd Assomer

March 24, 2021

M. Keith Waddell

M. Keith Waddell

President and Chief **Executive Officer**

March 24, 2021







Corporate Responsibility

Robert Half is committed to acting as a responsible corporate citizen. This means applying Ethics First, our founding principle, to everything we do. It means having a positive effect on our key stakeholders and society at large. It also means managing material Environmental, Social and Governance (ESG) risks and opportunities that affect our business.

This last year was like no other for our business — and for our corporate responsibility efforts. Due to the global COVID-19 pandemic, almost 100 percent of our workforce quickly transitioned to remote work early in the year. This abrupt change required us to devise new ways of working together to serve our clients and candidates and develop new approaches to supporting our teams. As social unrest grew in response to racial inequity, we reaffirmed our commitment to building and supporting a diverse workforce and standing in solidarity with the Black community. As California experienced the most severe wildfires in its history, we supported employees facing evacuations and power outages.

Helping us respond to every challenge was our commitment to understanding the priorities of our stakeholders, including shareholders, clients, employees, suppliers and community partners. As interest in our corporate responsibility initiatives has grown, so too has our commitment to evaluate and report on material ESG indicators related to our operations, business practices and community programs. In addition to the ESG highlights we include in this report, we provide more detailed ESG data in our biennial Corporate Citizenship Report and annual UN Global Compact Communication on Progress, and on roberthalf.com.

Our corporate governance practices are the infrastructure that supports all of our business activities. We also believe that good governance is at the heart of corporate citizenship. For this reason, we continue to strengthen board and executive oversight of key policies and programs that impact our internal and external stakeholders.

ESG Policies

- Code of Business Conduct and Ethics
- Equal Opportunity Employer Policy
- Global Human Rights Policy
- Global Environmental Policy

- Supplier Code of Conduct
- Sustainable Procurement Policy
- Cybersecurity Governance Statement
- Privacy Policies







OUR WORKFORCE – The talent and commitment of our employees are the primary reasons for our success. Our workforce faced new challenges in 2020, and while the health and safety of our employees have always been important, the global pandemic shed a spotlight on the policies, benefits and safety protocols we have in place to protect our employees' well-being. We also strengthened our commitment to building a sense of belonging among a diverse workforce and developed new diversity, equity and inclusion programs to amplify the voices and perspectives of traditionally underrepresented groups.

Health, Safety and Well-Being

- In 2020, we put our employees' health and safety first, quickly transitioning almost 100 percent of our workforce to remote work, leveraging technology to improve connectivity between employees and establishing new methods to communicate, including CEO-led live virtual events.
- We augmented our paid leave benefits and made sure employees had the wellness resources needed to balance work and home life.
- We expanded our backup childcare and dependent-care benefits for working parents and caretakers, subsidizing the cost of both in-home and facility-based care.
- We launched the Robert Half Emergency **Fund**, a matching gifts program that enables employees to support colleagues experiencing financial hardship.

Employee Engagement

- In 2020, our training and development activities focused primarily on helping our global workforce transition to remote work while continuing to provide best-in-class services to our clients.
- We set up virtual training sites to host our signature skill-based trainings, along with new programs centered on remote team management and collaboration.
- We increased the cadence and changed the formatting of our **employee surveys** in order to quickly respond to the evolving

- needs of our employees during the pandemic. We used employee feedback to guide our strategies for eventually returning to our offices.
- In response to a 2020 survey of Robert Half Corporate Services employees in North America, nearly eight in 10 employees responded favorably to our engagement questions: "How happy are you working at Robert Half?" and "Would you recommend Robert Half as a great place to work?"

Diversity, Equity and Inclusion

- · Our top three executives have signed the **CEO Action for Diversity & Inclusion** pledge.
- As of December 2020, Robert Half's global workforce, including our Corporate Services, Staffing and Protiviti employees, is approximately **54 percent women**. Women make up approximately 46 percent of our leaders and managers, which include senior officers, senior managers and managers who supervise other staff.* Women also represent 41 percent of our employees in technology roles.
- For the 2020 calendar year, women made up just over 50 percent of our new hires and promoted employees.
- In the United States, people of color make up approximately 30 percent of our employees, including: 14 percent Asian and Pacific Islanders; 8 percent Hispanic and Latinx; 6 percent Black; and 2 percent identifying as "Other."
- We launched a new unconscious bias training directed at Robert Half's corporate and staffing professionals. Protiviti expanded its unconscious bias training to include suggested actions for employees.

Employee Network Groups

Our Employee Network Groups (ENGs) are created and led by **employees from** traditionally underrepresented groups.

These ENGs unite employees who share common interests, purpose and backgrounds. In 2020, we expanded the number and reach of our ENGs to create a stronger sense of belonging among employees and support a more diverse workforce.

Our ENGs not only encourage the personal and professional development of women and people of color, they also facilitate dialogue that informs our human resources policies, programs and benefits.

The following is a sample of the specific employee groups supported by Robert Half and Protiviti's ENGs:

- Black
- Hispanic and Latinx
- Pan-Asian
- Women
- LGBTQ+
- **Parents**
- Veterans





OUR COMMUNITIES – While the pandemic required us to modify our community relations programs, it did not stop us from providing critical support to the communities where we live and work. In the past year, Robert Half and Protiviti employees sought out opportunities to volunteer remotely and developed creative approaches to supporting our nonprofit partners.

- We launched our "Giving for Equality" program, which matches up to \$500 in employee donations to our strategic, diversity-focused nonprofit partners, and increased the annual amount of funds available to employees through our Matching Gifts program to \$2,000 per year.
- In place of our annual Suit Drive, we hosted a virtual fundraiser to benefit Dress for Success and the low-income women they empower to find jobs and achieve economic independence. Many teams organized virtual walks, solicited donations and applied for "Happy Hours" volunteer grants. Our participants raised more than \$100,000 through employee fundraising, matching gifts and corporate support, exceeding our goal.
- Our fourth annual Week of Service
 went virtual, with employees collectively
 volunteering 1,000 hours of service to
 nonprofits through online walk-a-thons,
 craft projects and letter-writing campaigns
 directed toward first responders, the elderly
 and other groups disproportionately
 affected by COVID-19.
- Protiviti's i on Hunger program continued to provide meals to those in need through a new "Together as One" virtual campaign. Through virtual fundraisers, walks and runs, food drives, and personal contributions by Protiviti leaders, the campaign grew our cumulative total of meals provided to more than 11 million.



OUR ENVIRONMENT – Robert Half remains committed to decreasing our environmental impact and finding ways to operate more sustainably. In 2020, under the leadership of our executive Environmental Committee, we developed new strategies for monitoring and decreasing energy use, waste and greenhouse gas emissions.

- We enhanced our environmental sustainability reporting and continued to disclose global emissions data to CDP, a nonprofit that helps companies and cities disclose their environmental impact.
- We migrated more data to the cloud and supported Protiviti clients in doing so
- through our cloud transformation and enablement services.
- We expanded Protiviti's Green Team program. Local teams have been created in Protiviti offices across the United States and are rolling out globally.

















Industry Recognition

rh Robert Half®

America's Best Large Employers America's Best Employers for Women America's Best Executive Recruiting Firms America's Best Temporary Staffing Firms - Forbes

America's Most Responsible Companies

- Newsweek

Best Places to Work for LGBTQ Equality

- Human Rights Campaign Foundation

All-Stars of Supplier Diversity

- Minority Business News USA

Best of the Best Top Employer and Top Supplier **Diversity Programs**

- Black EOE Journal, HISPANIC Network Magazine, Professional Woman's Magazine, U.S. Veterans Magazine

Management Top 250 World's Most Sustainably Managed Companies

- The Wall Street Journal

protiviti°

Best Workplaces for Diversity

- Fortune

100 Best Companies Best Companies for Working Dads

- Working Mother

Best Firms to Work For

- Consulting Magazine

Best Workplaces in Consulting and **Professional Services** Best Workplaces for Parents

- Great Place to Work

All referenced trademarks are the property of their respective owners.

Barron's and Forbes award logos are reprinted with permission of Barron's and Forbes.

From FORTUNE, ©2021 FORTUNE Media IP Limited. All rights reserved. Used under license. FORTUNE, World's Most Admired Companies and 100 Best Companies to Work For are registered trademarks of Fortune Media IP Limited and are used under license. FORTUNE and Fortune Media IP Limited are not affiliated with, and do not endorse products or services of, Robert Half International Inc. and Protiviti Inc.

UNITED STATES SECURITIES AND EXCHANGE COMMISSION

Washington, D.C. 20549

ANNUAL REPORT PURSUANT TO SECTION 13 OR 15(d) OF THE SECURITIES EXCHANGE ACT OF 1934

FORM 10-K

For the fiscal year ended December 31, 2020 TRANSITION REPORT PURSUANT TO SECTION 13 OR 15(d) OF THE SECURITIES EXCHANGE ACT OF 1934 Commission file number 1-10427 ROBERT HALF INTERNATIONAL INC. (Exact name of registrant as specified in its charter) **Delaware** 94-1648752 (State or other jurisdiction of (I.R.S. Employer Identification No.) incorporation or organization) 94025 2884 Sand Hill Road, Suite 200, Menlo Park, California (Address of principal executive offices) (Zip code) Registrant's telephone number, including area code: (650) 234-6000 Securities registered pursuant to Section 12(b) of the Act: Name of each exchange Title of each class Trading Symbol(s) on which registered Common Stock, Par Value \$.001 per Share RHI New York Stock Exchange Securities registered pursuant to Section 12(g) of the Act: None Indicate by check mark if the registrant is a well-known seasoned issuer, as defined in Rule 405 of the Securities Act. Yes **⋈** No □

Indicate by check mark if the registrant is not required to file reports pursuant to Section 13 or 15(d) of the Act. Yes \square No \square Indicate by check mark whether the registrant (1) has filed all reports required to be filed by Section 13 or 15(d) of the Securities Exchange Act of 1934 during the preceding 12 months (or for such shorter period that the registrant was required to file such reports), and (2) has been subject to such filing requirements for the past 90 days. Yes \square No \square

Indicate by check mark whether the registrant has submitted electronically every Interactive Data File required to be submitted pursuant to Rule 405 of Regulation S-T during the preceding 12 months (or for such shorter period that the registrant was required to submit such files). Yes \blacksquare No \square

Indicate by check mark if disclosure of delinquent filers pursuant to Item 405 of Regulation S-K is not contained herein, and will not be contained, to the best of registrant's knowledge, in definitive proxy or information statements incorporated by reference in Part III of this Form 10-K or any amendment to this Form 10-K.

Indicate by check mark whether the registrant is a large accelerated filer, an accelerated filer, a non-accelerated filer, a smaller reporting company, or an emerging growth company. See the definitions of "large accelerated filer," "accelerated filer," "smaller reporting company," and "emerging growth company" in Rule 12b-2 of the Exchange Act. Large accelerated filer 🗷

Accelerated filer □ Non-accelerated filer □ Smaller reporting company □ Emerging growth company □

If an emerging growth company, indicate by check mark if the registrant has elected not to use the extended transition period for complying with any new or revised financial accounting standards provided pursuant to Section 13(a) of the Exchange Act. \Box

Indicate by check mark whether the registrant has filed a report on and attestation to its management's assessment of the effectiveness of its internal control over financial reporting under Section 404(b) of the Sarbanes-Oxley Act (15 U.S.C. 7262(b)) by the registered public accounting firm that prepared or issued its audit report.

Indicate by check mark whether the registrant is a shell company. ☐ Yes 🗷 No

As of June 30, 2020, the aggregate market value of the Common Stock held by non-affiliates of the registrant was approximately \$5,876,880,362 based on the closing sale price on that date. This amount excludes the market value of 3,394,402 shares of Common Stock directly or indirectly held by registrant's directors and officers and their affiliates.

As of January 31, 2021, there were 113,124,854 outstanding shares of the registrant's Common Stock.

×

DOCUMENTS INCORPORATED BY REFERENCE

Portions of the registrant's Proxy Statement to be mailed to stockholders in connection with the registrant's annual meeting of stockholders, scheduled to be held in May 2021, are incorporated by reference in Part III of this report. Except as expressly incorporated by reference, the registrant's Proxy Statement shall not be deemed to be part of this report.

PART I

Item 1. Business

Robert Half International Inc. (the "Company") provides specialized staffing and risk consulting services through such divisions as Accountemps®, Robert Half® Finance & Accounting, OfficeTeam®, Robert Half® Technology, Robert Half® Management Resources, Robert Half® Legal, The Creative Group®, and Protiviti®. The Company, through its Accountemps, Robert Half Finance & Accounting, and Robert Half Management Resources divisions, is the world's largest specialized provider of temporary, full-time, and project professionals in the fields of accounting and finance. OfficeTeam specializes in highly skilled temporary administrative support personnel. Robert Half Technology provides information technology professionals. Robert Half Legal provides temporary, project, and full-time staffing of attorneys and specialized support personnel within law firms and corporate legal departments. The Creative Group provides project staffing in the digital, marketing, and creative fields. Protiviti, which began operations in 2002, is a global business consulting and internal audit firm. Protiviti, which primarily employs professionals specializing in risk, advisory and transactional services, is a wholly owned subsidiary of the Company.

The Company's business was originally founded in 1948. Prior to 1986, the Company was primarily a franchisor, under the names *Accountemps* and *Robert Half* (now called *Robert Half Finance & Accounting*), of offices providing temporary and full-time professionals in the fields of accounting and finance. Beginning in 1986, the Company and its current management embarked on a strategy of acquiring franchised locations. All of the franchises have been acquired. The Company believes that direct ownership of offices allows it to better monitor and protect the image of its trade names, promotes a more consistent and higher level of quality and service throughout its network of offices and improves profitability by centralizing many of its administrative functions. Since 1986, the Company has significantly expanded operations at many of the acquired locations, opened many new locations and acquired other local or regional providers of specialized temporary service personnel. The Company has also expanded the scope of its services by launching the new product lines *OfficeTeam*, *Robert Half Technology*, *Robert Half Management Resources*, *Robert Half Legal* and *The Creative Group*.

In 2002, the Company hired more than 700 professionals who had been affiliated with the internal audit and business and technology risk consulting practice of Arthur Andersen LLP, including more than 50 individuals who had been partners of that firm. These professionals formed the base of the Company's Protiviti Inc. subsidiary. *Protiviti* has enabled the Company to enter the market for business consulting and internal audit services, which market the Company believes offers synergies with its traditional lines of business.

Accountemps

The *Accountemps* temporary services division offers customers a reliable and economical means of dealing with uneven or peak workloads for accounting, finance, and bookkeeping personnel caused by such predictable events as vacations, taking inventories, tax work, month-end activities and special projects, and such unpredictable events as illness and emergencies. Businesses view the use of temporary employees as a means of controlling personnel costs and converting such costs from fixed to variable. The cost and inconvenience to clients of hiring and firing regular employees are eliminated by the use of *Accountemps* temporaries. The temporary workers are employees of *Accountemps* and are paid by *Accountemps*. The customer pays a fixed rate only for hours worked.

Accountemps clients may fill their regular employment needs by using an Accountemps employee on a trial basis and, if so desired, "converting" the temporary position to a regular position. The client typically pays a one-time fee for such conversions.

OfficeTeam

The Company's *OfficeTeam* division, which commenced operations in 1991, places temporary and full-time office and administrative personnel, ranging from executive and administrative assistants to receptionists and customer service representatives. *OfficeTeam* operates in much the same fashion as the *Accountemps* division.

Robert Half Finance & Accounting

Established in 1948, the Company's first division and specialized recruitment pioneer *Robert Half Finance & Accounting* specializes in the placement of full-time accounting, financial, tax and accounting operations personnel. Fees for successful placements are paid only by the employer and are generally a percentage of the new employee's annual compensation. No fee for placement services is charged to employment candidates.

Robert Half Technology

The Company's *Robert Half Technology* division, which commenced operations in 1994, specializes in providing information technology contract consultants, placing full-time employees, and offering managed services in areas ranging from multiple platform systems integration to end-user technical and desktop support, including specialists in application development (including mobile, cloud and enterprise applications), networking, systems integration and deployment, database design and administration, and security and business continuity.

Robert Half Legal

Since 1992, the Company has been placing temporary and full-time employees in attorney, paralegal, legal administrative and legal secretarial positions through its *Robert Half Legal* division. The legal profession's requirements (the need for confidentiality, accuracy and reliability, a strong drive toward cost-effectiveness, and frequent peak caseload periods) are similar to the demands of the clients of the *Accountemps* division. *Robert Half Legal* offers a full suite of legal staffing and consulting services to help organizations manage constantly changing workloads and access expertise across in-demand legal practice areas.

Robert Half Management Resources

The Company's *Robert Half Management Resources* division, which commenced operations in 1997, specializes in providing senior level project professionals in the accounting and finance fields, including chief financial officers, controllers, senior financial analysts, internal auditors, and business systems analysts for such tasks as financial systems conversions, expansion into new markets, business process reengineering, business systems performance improvement, and post-merger financial consolidation.

The Creative Group

The Creative Group division commenced operations in 1999 and specializes in identifying for its clients creative professionals in the areas of interactive media, design, marketing, advertising and public relations. The division places freelance and project consultants in a variety of positions such as creative directors, graphics designers, web content developers, web designers, media buyers, brand managers, and public relations specialists.

Protiviti

Protiviti is a global consulting firm that delivers an expanding set of services across its defined solution offerings of Business Performance Improvement, Internal Audit, Managed Solutions, Risk and Compliance and Technology Consulting. Protiviti and its independently owned member firms works collaboratively with its clients in over 25 countries to help them achieve their business objectives and delivers confidence in an ever-evolving dynamic business world. Clients range from high-growth, pre-public/transactional established start-ups to the largest global companies, across seven focused industries.

Marketing and Recruiting

The Company markets its staffing services to clients and employment candidates via both national and local advertising activities, including radio, digital advertising, job boards, alliance partners, and events. The Company also markets its services via its website, blog and mobile app as well as through targeted online tactics, email, and social media. Direct marketing to customers is a significant portion of the Company's total marketing efforts. Joint marketing arrangements have been entered into with major software manufacturers and typically provide for the development of proprietary skills tests, cooperative advertising, joint campaigns, and similar promotional activities. The Company also actively seeks endorsements and affiliations with professional organizations in the accounting and finance, technology, legal, and creative and marketing fields. The Company also conducts public relations activities designed to enhance public recognition of the Company and its services. Central to the public relations activities is research-based content, targeted media relations and thought leadership. Robert Half employees are encouraged to be active in civic organizations and industry trade groups in their local communities.

Protiviti markets its business and technology consulting and internal audit services to a variety of global clients in a range of industries. Industry and competency teams conduct targeted marketing efforts, locally, nationally and globally, including digital advertising, production of thought leadership, social media and live and virtual speaking events. Protiviti regularly conducts a variety of programs to share its insights with clients on current topics such as risk, technology, corporate governance, and industry challenges. It conducts public relations activities, such as distributing press releases, white papers, case studies and newsletters, designed to enhance recognition for the Protiviti brand, establish its expertise in key issues

surrounding its businesses and promote its services. *Protiviti* plans to expand both the services and value-added content on the *Protiviti.com* website and increase traffic through targeted digital advertising. Employees are encouraged to be active in relevant social media communities, civic organizations and industry trade groups.

The Company and its subsidiaries own many trademarks, service marks and tradenames, including the *Robert Half*[®] *Finance & Accounting, Accountemps*[®], *OfficeTeam*[®], *Robert Half*[®] *Technology, Robert Half*[®] *Management Resources, Robert Half*[®] *Legal, The Creative Group*[®] and *Protiviti*[®] marks, which are registered in the United States and in a number of foreign countries.

Organization

Management of the Company's staffing operations is coordinated from its headquarters facilities in Menlo Park and San Ramon, California. The Company's headquarters provides support and centralized services to its offices in the administrative, marketing, public relations, accounting, information technology, training and legal areas, particularly as it relates to the standardization of the operating procedures of its offices. As of December 31, 2020, the Company conducted its staffing services operations through 326 offices in 42 states, the District of Columbia and 17 foreign countries. Office managers are responsible for most activities of their offices, including sales, local advertising and marketing and recruitment.

The day-to-day operations of *Protiviti* are managed by a chief executive officer and a senior management team with operational and administrative support provided by individuals located in San Ramon and Menlo Park, California. As of December 31, 2020, *Protiviti* had 62 offices in 23 states and 12 foreign countries.

Competition

The Company's staffing services face competition in attracting clients as well as skilled specialized employment candidates. The staffing business is highly competitive, with a number of firms offering services similar to those provided by the Company on a national, regional or local basis. In many areas the local companies are the strongest competitors. The most significant competitive factors in the staffing business are price and the reliability of service, both of which are often a function of the availability and quality of personnel. The Company believes it derives a competitive advantage from its long experience with and commitment to the specialized employment market, its national presence, its investments in technology, and its various marketing activities.

Protiviti faces competition in its efforts to attract clients, expand relationships with existing clients and win proposal presentations. The global professional service business is highly competitive with a dynamic regulatory environment, disruptive new technologies, security and privacy concerns and high demand for skilled professionals all driving significant opportunities. The principal competitors of Protiviti remain the "big four" accounting firms. Significant competitive factors include reputation, technology, tools, project methodologies, price of services and depth of skills of personnel. Protiviti believes its competitive strengths lie in the collaborative approach it takes to working with clients which drive knowledge transfer, understanding of client issues and value creation. This is coupled with a "configure-to-fit" resourcing model to create blended teams of full-time Protiviti professionals and engagement professionals from Robert Half's network of specialized talent to precisely match expertise, approach and people to the changing global needs of clients on consulting and managed solutions projects.

Human Capital Management

Employees. The Company has approximately 13,000 full-time internal staff, including approximately 5,000 employees engaged directly in Protiviti operations. In addition, the Company placed approximately 150,500 engagement professionals on assignments with clients during 2020. In 2019, the Company had approximately 16,000 full-time internal staff, including approximately 4,500 employees engaged directly in Protiviti operations. In 2019, the Company placed approximately 205,600 engagement professionals on assignments with clients. The substantial majority of engagement professionals placed on assignment by the Company are the Company's legal employees while they are working on assignments. The Company pays the related costs of employment, such as workers' compensation insurance, state and federal unemployment taxes, social security and certain fringe benefits. The Company provides access to voluntary health insurance coverage to interested employees.

Diversity and Inclusion. The Company believes that its rich culture of inclusion and diversity enables it to create, develop and fully leverage the strengths of its workforce to exceed customer expectations and meet its growth objectives. In 2020, Robert Half President and CEO M. Keith Waddell, and President and CEO of Staffing Services Paul F. Gentzkow, joined President and CEO of Protiviti Joe Tarantino, along with more than 1,400 company leaders who have signed the CEO Action for Diversity & Inclusion ("D&I") pledge, making a commitment to advance inclusion and diversity in the workplace and community.

Current key initiatives include a company-wide D&I education series, the creation of Communities of Inclusion ("COI")/ Employee Network Groups ("ENG") as business resources groups, and a focus on external strategic partnerships to increase engagement and representation of underrepresented communities. The Company places a high value on inclusion, engaging employees in its COI/ENG programs staffed by employees with diverse backgrounds, experiences, or characteristics who share a common interest in professional development, improving corporate culture, and delivering sustained business results. In 2020, Robert Half launched three COI chapters: Black, Asian, and Hispanic/Latinx, with LGBT+ and Women set to launch in the coming year. Protiviti has a number of Employee Network Groups that have existed for several years. The Company uses these groups to serve as a source of inclusion and to support the acquisition of diverse talent internally and externally. Each COI/ENG is sponsored and supported by senior leaders across the enterprise.

Across both Robert Half and Protiviti, as of June 30, 2020, approximately 55% of the Company's global workforce was female and 46% of the Company's employees in managerial and leadership roles were female. As of June 30, 2020, approximately 30% of the Company's US workforce were from underrepresented groups.

Employee Engagement. As part of the Robert Half employee voice initiative to provide its employees with feedback opportunities, in 2020, the Company conducted frequent surveys to understand employee needs and support employees both prior to and, more importantly, during the pandemic. The survey results were analyzed by an independent third-party and then reviewed by the executive officers. The results of this engagement survey were shared with individual managers, who were then tasked with taking action based on their employees' confidential feedback (both quantitative and qualitative). By paying close attention to the results both at an aggregate enterprise level as well as at a department/business/workgroup level, the Company has been able to enhance its culture of rewards and recognition, drive efforts to promote inclusion and diversity, increase communication in support of employee well-being and modernize its approach to foster a culture of continuous learning and feedback. Protiviti leverages surveys in the United States and internationally, including the Great Place to Work survey.

Learning and Development. The Company emphasizes employee development and training as a priority for the organization. Training and development are key elements to overall retention, engagement, and employee experience strategy. Our strategy is designed to empower employees to reach their full potential, and we provide a wide range of development programs, opportunities, and resources needed to be successful. The Company has specialized programs for all audiences, new hires, tenured, and leadership. We provide a variety of learning channels including instructor-led, facilitated custom workshops, leader-led, cohort and mentorships, self-paced, e-learning and a catalog of vendor-provided courses, videos, resources, and books. The Company is committed to the organization's overall health and providing career progression by providing individual development, readiness, and transition plans as a part of its talent review and succession planning process.

Compensation, Benefits and Well-being. The Company offers fair, competitive compensation and benefits that support its employees' overall well-being. To ensure alignment with management's short- and long-term objectives, the Company's compensation programs for all employees include competitive base pay and short-term and long-term incentives for some of its employees. The Company offers a wide array of benefits including comprehensive health and welfare insurance, generous time-off and leave, and retirement and financial support. The Company provides emotional well-being services through its Employee Assistance Program as well as a number of perks and other convenience benefits.

In response to the COVID-19 pandemic, the enterprise implemented significant changes. We provided all employees with the unconditional opportunity to work from home and the vast majority did so. We also implemented additional safety measures for employees continuing critical on-site work. The Company also ensured employees received unlimited paid time off to care for themselves or their families who were impacted by COVID-19, whether due to illness, quarantine, or lack of childcare resources.

Other Information

The Company is not dependent upon a single customer or a limited number of customers. The Company's staffing services operations are generally more active in the first and fourth quarters of a calendar year. *Protiviti* is generally more active in the third and fourth quarters of a calendar year. Order backlog is not a material aspect of the Company's staffing services business. Backlog is of greater importance to *Protiviti* and is typically realized within a twelve-month period. An insignificant portion of the Company's business is subject to government contracts.

Available Information

The Company's Internet address is www.roberthalf.com. The Company makes available, free of charge, through its website, its Annual Reports on Form 10-K, proxy statements for its annual meetings of stockholders, its Quarterly Reports on Form 10-Q, and Current Reports on Form 8-K, and any amendments to those reports, as soon as is reasonably practicable after such reports are filed with or furnished to the Securities and Exchange Commission. Also available on the Company's website are its Corporate Governance Guidelines, its Code of Business Conduct and Ethics, and the charters for its Audit Committee, Compensation Committee and Nominating and Governance Committee, each of which is available in print to any stockholder who makes a request to Robert Half International Inc., 2884 Sand Hill Road, Suite 200, Menlo Park, CA 94025, Attn: Corporate Secretary. The Company's Code of Business Conduct and Ethics is the Code of Ethics required by Item 406 of Securities and Exchange Commission Regulation S-K. The Company intends to satisfy any disclosure obligations under Item 5.05 of Form 8-K regarding any amendment or waiver relating to its Code of Business Conduct and Ethics by posting such information on its website.

Item 1A. Risk Factors

The Company's business prospects are subject to various risks and uncertainties that impact its business. The most important of these risks and uncertainties are as follows:

Risks Related to the Company's Business Environment

Any reduction in global economic activity may harm the Company's business and financial condition. The demand for the Company's services, in particular its staffing services, is highly dependent upon the state of the economy and upon the staffing needs of the Company's clients. Certain of the Company's markets have recently experienced economic uncertainty characterized by increasing unemployment, limited availability of credit and decreased consumer and business spending. In addition, certain geopolitical events, including ongoing trade negotiations and the United Kingdom's withdrawal from the European Union ("Brexit"), have caused significant economic, market, political and regulatory uncertainty in some of the Company's markets. Any decline in the economic condition or employment levels of the U.S. or of any of the foreign countries in which the Company does business, or in the economic condition of any region of any of the foregoing, or in any specific industry may severely reduce the demand for the Company's services and thereby significantly decrease the Company's revenues and profits. Further, continued or intensifying economic, political or regulatory uncertainty in the Company's markets could reduce demand for the Company's services.

The Company's business depends on a strong reputation and anything that harms its reputation will likely harm its results. As a provider of temporary and permanent staffing solutions as well as consultant services, the Company's reputation is dependent upon the performance of the employees it places with its clients and the services rendered by its consultants. The Company depends on its reputation and name recognition to secure engagements and to hire qualified employees and consultants. If the Company's clients become dissatisfied with the performance of those employees or consultants or if any of those employees or consultants engage in or are believed to have engaged in conduct that is harmful to the Company's clients, the Company's ability to maintain or expand its client base may be harmed.

The Company faces risks in operating internationally. The Company depends on operations in international markets for a significant portion of its business. These international operations are subject to a number of risks, including general political and economic conditions in those foreign countries, the burden of complying with various foreign laws and technical standards and unpredictable changes in foreign regulations, U.S. legal requirements governing U.S. companies operating in foreign countries, legal and cultural differences in the conduct of business, potential adverse tax consequences and difficulty in staffing and managing international operations. In addition, the Company's business may be affected by foreign currency exchange fluctuations. In particular, the Company is subject to risk in translating its results in foreign currencies into the U.S. dollar. If the value of the U.S. dollar strengthens relative to other currencies, the Company's reported income from these operations could decrease. The value of the U.S. dollar has recently weakened against a number of major foreign currencies, but an increase in strength relative to these other currencies could adversely impact the Company's reported income from its international markets and cause its revenue in such markets, when translated into U.S. dollars, to decline.

Significant U.K. or European developments stemming from the U.K.'s decision to withdraw from the European Union could have a material adverse effect on the Company. In the past several years, the European market experienced economic uncertainty, which adversely affected, and the return of which may in the future adversely affect, the Company's operations in Europe. In particular, Brexit has contributed to, and may continue to contribute to, European economic, market and regulatory uncertainty and could adversely affect European or worldwide economic, market, regulatory, or political conditions. To the

extent that adverse economic conditions and uncertainty in Europe (related to Brexit or otherwise) worsen, demand for the Company's services may decline, which could significantly harm its business and results of operations.

The currently evolving situation of the outbreak of a novel coronavirus disease ("COVID-19") has impacted demand for the Company's services, disrupted the Company's operations and may continue to do so. The COVID-19 outbreak has emerged as a serious threat to the health and economic well-being of the Company's clients, candidates, employees, and the overall economy. Since the beginning of the outbreak, many counties, states and countries have taken dramatic action including, without limitation, ordering all non-essential workers to stay home, mandating the closure of schools and non-essential business premises and imposing isolation measures on large portions of the population. These measures, while intended to protect human life, have had serious adverse impacts on domestic and foreign economies and the severity and the duration of these is highly uncertain. The effectiveness of economic stabilization efforts, including proposed government payments to affected citizens and industries, continue to be uncertain and many economists are predicting extended local or global recessions. The accelerating number of deaths and hospitalizations resulting from this disease are further exacerbating the uncertainties and challenges facing the Company's business.

Actions intended to mitigate the spread of COVID-19 have caused a dramatic increase in unemployment in the United States and in certain other regions in which the Company operates and created significant uncertainty and volatility in the Company's business. Mandated business closures and slowing economic activity have reduced use of temporary workers and reduced businesses' recruitment of new employees resulting in less demand for the Company's services, which may in the future materially harm the Company's business and financial condition. Many of the Company's clients have or may be required to or choose to voluntarily close their worksites and the Company has at various times during the pandemic witnessed a significant drop in the demand of the Company's services by clients, particularly the Company's recruiting and temporary staffing clients, most of whom are small and midsize businesses that are feeling the crisis. Deterioration in economic conditions or the financial or credit markets could also have an adverse impact on the Company's clients' ability to pay for services the Company has already provided. Furthermore, the spread of COVID-19 may adversely impact the Company's ability to recruit sufficient candidates for certain industries or regions in which the Company operates.

The Company has transitioned a significant number of the Company's corporate employee population to a remote work environment in an effort to mitigate the spread of COVID-19. This transition to remote working and the spread of COVID-19 may negatively impact the availability of key personnel necessary to conduct the Company's business and the business and operations of the Company's third-party service providers who perform critical services for the Company's business. This transition to remote working has also increased the Company's vulnerability to risks related to the Company's computer and communications hardware and software systems and exacerbated certain related risks, including risks of phishing and other cybersecurity attacks.

The Company is continuing to monitor the spread of COVID-19, including the new recently announced variants of the disease, and related risks, including risks related to efforts to mitigate the disease's spread. The rapid development and fluidity of the situation, however, precludes any prediction as to its ultimate impact on us. If the spread and related business restrictions continue, such impact could grow and the Company's business, financial condition, results of operations and cash flows could be materially adversely affected. The continued spread and related business restrictions could also adversely impact global economies and financial markets resulting in an economic downturn that would likely impact demand for the Company's services. While the Company has navigated the COVID-19 pandemic thus far, the ongoing surge of the COVID-19 pandemic in the United States, the United Kingdom and the European Union, among other territories, will have a continued negative impact on the Company's business.

Any of the above factors, or other cascading effects of the COVID-19 pandemic that are not currently foreseeable, could materially increase the Company's costs, severely negatively impact the Company's revenue, net income, and other results of operations, and impact the Company's liquidity position. The duration of any such impacts cannot be predicted and such impacts may also have the effect of heightening many of the other material risks the Company faces.

Natural disasters and unusual weather conditions, pandemic outbreaks, terrorist acts, global political events and other serious catastrophic events could disrupt business and otherwise materially adversely affect the Company's business and financial condition. With operations in many states and multiple foreign countries, the Company is subject to numerous risks outside of the Company's control, including risks arising from natural disasters, such as fires, earthquakes, hurricanes, floods, tornadoes, unusual weather conditions, pandemic outbreaks such as the COVID-19 pandemic and other global health emergencies, terrorist acts or disruptive global political events, or similar disruptions that could materially adversely affect the Company's business and financial performance. Historically, the Company's operations are heavily dependent on the ability of employees and consultants to travel from business to business and from location to location. Any public health emergencies, including a real or potential global pandemic such as those caused by the avian flu, SARS, Ebola, coronavirus, or even a

particularly virulent flu, could decrease demand for the Company's services and the Company's ability to offer them. Uncharacteristic or significant weather conditions can affect travel and the ability of businesses to remain open, which could lead to decreased ability to offer the Company's services and materially adversely affect the Company's short-term results of operations. In addition, these events could result in delays in placing employees and consultants, the temporary disruption in the transport of employees and consultants overseas and domestically, the inability of employees and consultants to reach or have transportation to clients directly affected by such events and disruption to the Company's information systems. Although it is not possible to predict such events or their consequences, these events could materially adversely affect the Company's reputation, business and financial condition.

Risks Related to the Company's Operations

The Company may be unable to find sufficient candidates for its staffing business. The Company's staffing services business consists of the placement of individuals seeking employment. There can be no assurance that candidates for employment will continue to seek employment through the Company. Candidates generally seek temporary or regular positions through multiple sources, including the Company and its competitors. Before the COVID-19 pandemic, unemployment in the United States was at historic lows. When unemployment levels are low, finding sufficient eligible candidates to meet employers' demands is more challenging. Any shortage of candidates could materially adversely affect the Company.

The Company operates in a highly competitive business and may be unable to retain clients or market share. The staffing services business is highly competitive and, because it is a service business, the barriers to entry are quite low. There are many competitors, some of which have greater resources than the Company, and new competitors are entering the market all the time. In addition, long-term contracts form a negligible portion of the Company's revenue. Therefore, there can be no assurance that the Company will be able to retain clients or market share in the future. Nor can there be any assurance that the Company will, in light of competitive pressures, be able to remain profitable or, if profitable, maintain its current profit margins.

The Company may incur potential liability to employees and clients. The Company's temporary services business entails employing individuals on a temporary basis and placing such individuals in clients' workplaces. The Company's ability to control the workplace environment is limited. As the employer of record of its temporary employees, the Company incurs a risk of liability to its temporary employees for various workplace events, including claims of physical injury, discrimination, harassment or failure to protect confidential personal information. Furthermore, as the employer of record for some individuals who have been placed in client workplaces where exposure to COVID-19 is possible, the Company may be subject to risk of liability should such employees allege their workplaces failed to adequately mitigate the risk of exposure to COVID-19. In addition, in order to facilitate remote working arrangements, some of the Company's temporary workers are accessing client workspaces from their personal devices through cloud-based systems, which could increase cybersecurity risks to the Company's clients for which they may hold the Company liable. While such claims have not historically had a material adverse effect upon the Company, there can be no assurance that such claims in the future will not result in adverse publicity or have a material adverse effect upon the Company. The Company also incurs a risk of liability to its clients resulting from allegations of errors, omissions or theft by its temporary employees, or allegations of misuse of client confidential information. In many cases, the Company has agreed to indemnify its clients in respect of these types of claims. The Company maintains insurance with respect to many of such claims. While such claims have not historically had a material adverse effect upon the Company, there can be no assurance that the Company will continue to be able to obtain insurance at a cost that does not have a material adverse effect upon the Company or that such claims (whether by reason of the Company not having sufficient insurance or by reason of such claims being outside the scope of the Company's insurance) will not have a material adverse effect upon the Company.

The Company is dependent on its management personnel and employees and a failure to attract and retain such personnel could harm its business. The Company is engaged in the services business. As such, its success or failure is highly dependent upon the performance of its management personnel and employees, rather than upon technology or upon tangible assets (of which the Company has few). There can be no assurance that the Company will be able to attract and retain the personnel that are essential to its success.

The Company's results of operations and ability to grow could be materially negatively affected if it cannot successfully keep pace with technological changes impacting the development and implementation of its services and the evolving needs of its clients. The Company's success depends on its ability to keep pace with rapid technological changes affecting both the development and implementation of its services and the staffing needs of its clients. Technological advances such as artificial intelligence, machine learning, and automation are impacting industries served by all the Company's lines of business. In addition, the Company's business relies on a variety of technologies, including those that support hiring and tracking, order management, billing, and client data analytics. If the Company does not sufficiently invest in new technology and industry

developments, appropriately implement new technologies, or evolve its business at sufficient speed and scale in response to such developments, or if it does not make the right strategic investments to respond to these developments, the Company's services, results of operations, and ability to develop and maintain its business could be negatively affected.

The demand for the Company's services related to Sarbanes-Oxley or other regulatory compliance may decline. The operations of both the staffing services business and *Protiviti* include services related to Sarbanes-Oxley and other regulatory compliance. There can be no assurance that there will be ongoing demand for these services. For example, the Jumpstart Our Business Startup ("JOBS") Act signed into law in April of 2012 allows most companies going public in the U.S. to defer implementation of some of the provisions of Sarbanes-Oxley for up to five years after their initial public offering. Similarly, a number of proposals have been recently or are currently being considered by the U.S. Congress to further delay or, in some cases, remove the requirements of Sarbanes-Oxley for a number of public companies. These or other similar modifications of the regulatory requirements could decrease demand for Protiviti's services.

Demand for the Company's services from government and public sector clients related to the COVID-19 pandemic may decrease over time. The Company has reported increased business from services rendered to the public sector during the pandemic due to, among other developments, the volume of unemployment claims and housing assistance claims, as well as the demands faced by public school districts that must meet the technical support requirements of virtual learning models. This business has contributed to our revenue over the past year. It is unknown to what extent business with state, local and other public sector clients may decrease as the effects of the pandemic lessen or change over time. Demand for the Company's services from government and public sector clients may also fall as clients adapt to the effects of the pandemic and their needs evolve. The Company will continue to monitor the situation, but the future impact of the pandemic and its effects on the needs of the Company's clients are impossible to fully predict, and there can be no assurance that the Company's increased business in the public sector will be sustained.

Long-term contracts do not comprise a significant portion of the Company's revenue. Because long-term contracts are not a significant part of the Company's staffing services business, future results cannot be reliably predicted by considering past trends or extrapolating past results. Additionally, the Company's clients will frequently enter non-exclusive arrangements with several firms, which the client is generally able to terminate on short notice and without penalty. The nature of these arrangements further exacerbates the difficulty in predicting the Company's future results.

Protiviti may be unable to attract and retain key personnel. Protiviti is a services business and is dependent upon its ability to attract and retain qualified, skilled personnel. While Protiviti has retained its key personnel to date, there can be no assurance that it will continue to be able to do so.

Protiviti operates in a highly competitive business and faces competitors who are significantly larger and have more established reputations. Protiviti operates in a highly competitive business. As with the Company's staffing services business, the barriers to entry are quite low. There are many competitors, some of which have greater resources than Protiviti and many of which have been in operation far longer than Protiviti. In particular, Protiviti faces competition from the "big four" accounting firms, which have been in operation for a considerable period of time and have established reputations and client bases. Because the principal factors upon which competition is based are reputation, technology, tools, project methodologies, price of services and depth of skills of personnel, there can be no assurance that Protiviti will be successful in attracting and retaining clients or be able to maintain the technology, personnel and other requirements to successfully compete.

Protiviti's operations could subject it to liability. The business of Protiviti consists of providing business consulting and internal audit services. Liability could be incurred, or litigation could be instituted against the Company or Protiviti for claims related to these activities or to prior transactions or activities. There can be no assurance that such liability or litigation will not have a material adverse impact on Protiviti or the Company.

Legal and Regulatory Risks

The Company and certain subsidiaries are defendants in several lawsuits that could cause the Company to incur substantial liabilities. The Company and certain subsidiaries are defendants in several actual or asserted class and representative action lawsuits brought by or on behalf of the Company's current and former employees alleging violations of federal and state law with respect to certain wage and hour related matters, as well as claims challenging the Company's compliance with the Fair Credit Reporting Act. The various claims made in one or more of such lawsuits include, among other things, the misclassification of certain employees as exempt employees under applicable law, failure to comply with wage statement requirements, failure to compensate certain employees for time spent performing activities related to the interviewing process, and other related wage and hour violations. Such suits seek, as applicable, unspecified amounts for unpaid overtime

compensation, penalties, and other damages, as well as attorneys' fees. It is not possible to predict the outcome of these lawsuits. However, these lawsuits may consume substantial amounts of the Company's financial and managerial resources and might result in adverse publicity, regardless of the ultimate outcome of the lawsuits. In addition, the Company and its subsidiaries may become subject to similar lawsuits in the same or other jurisdictions, or to various other claims, disputes, and legal or regulatory proceedings that arise in the ordinary course of business. An unfavorable outcome with respect to these lawsuits and any future lawsuits or regulatory proceedings could, individually or in the aggregate, cause the Company to incur substantial liabilities or impact its operations in such a way that may have a material adverse effect upon the Company's business, financial condition or results of operations. Furthermore, any future lawsuits, claims, disputes, or legal or regulatory proceedings may also consume substantial amounts of the Company's financial and managerial resources and might result in adverse publicity, regardless of the ultimate outcome. In addition, an unfavorable outcome in one or more of these cases could cause the Company to change its compensation plans for its employees, which could have a material adverse effect upon the Company's business.

Government regulations may result in prohibition or restriction of certain types of employment services or the imposition of additional licensing or tax requirements that may reduce the Company's future earnings. In many jurisdictions in which the Company operates, the employment services industry is heavily regulated. For example, governmental regulations in some countries restrict the length of contracts and the industries in which the Company's employees may be used. In other countries, special taxes, fees or costs are imposed in connection with the use of its employees. Additionally, trade unions in some countries have used the political process to target the industry, in an effort to increase the regulatory burden and expense associated with offering or utilizing temporary staffing solutions.

The countries in which the Company operates may, among other things:

- create additional regulations that prohibit or restrict the types of employment services that the Company currently provides;
- require new or additional benefits be paid to the Company's employees;
- require the Company to obtain additional licensing to provide employment services; or
- increase taxes, such as sales or value-added taxes, payable by the providers of temporary workers.

Any future regulations may have a material adverse effect on the Company's business and financial results because they may make it more difficult or expensive for the Company to continue to provide employment services. Additionally, as the Company expands existing service offerings, adds new service offerings, or enters new markets, it may become subject to additional restrictions and regulations which may impede its business, increase costs and impact profitability.

The Company's business is subject to extensive government regulation and a failure to comply with regulations could harm its business. The Company's business is subject to regulation or licensing in many states in the U.S. and in certain foreign countries. While the Company has had no material difficulty complying with regulations in the past, there can be no assurance that the Company will be able to continue to obtain all necessary licenses or approvals or that the cost of compliance will not prove to be material. Any inability of the Company to comply with government regulation or licensing requirements could materially adversely affect the Company. Further, changes to existing regulation or licensing requirements could impose additional costs and other burdens or limitations on the Company's operations. In addition, the Company's temporary services business entails employing individuals on a temporary basis and placing such individuals in clients' workplaces. Increased government regulation of the workplace or of the employer-employee relationship, or judicial or administrative proceedings related to such regulation, could materially adversely affect the Company. In addition, to the extent that government regulation imposes increased costs upon the Company, such as unemployment insurance taxes, there can be no assurance that such costs will not adversely impact the Company's profit margins. Further, lawsuits or other proceedings related to the Company's compliance with government regulations or licensing requirements could materially adversely affect the Company. For example, the Company is currently named as a defendant in litigation challenging its compliance with the Fair Credit Reporting Act. It is not possible to predict the outcome of such litigation; however, such litigation or any future lawsuits or proceedings related to the Company's compliance with government regulation or licensing requirements could consume substantial amounts of the Company's financial and managerial resources and might result in adverse publicity, regardless of the ultimate outcome of any such lawsuits or other proceedings. An unfavorable outcome with respect to such litigation or any future lawsuits or proceedings could, individually or in the aggregate, cause the Company to incur substantial liabilities that may have a material adverse effect upon the Company's business, financial condition or results of operations.

Health care reform could increase the costs of the Company's temporary staffing operations. In March 2010, the Patient Protection and Affordable Care Act and the Health Care and Education Reconciliation Act of 2010 (the "PPACA") was signed into law in the United States. In 2015, the Company redesigned its employee benefits to offer health insurance coverage to its temporary candidates in order to meet the requirements of the PPACA's employer mandate.

The U.S. Congress has made several attempts to repeal or modify the PPACA and in 2020, the United States Supreme Court heard an appeal of a decision from the U.S. Court of Appeals for the Fifth Circuit that invalidated significant portions of the PPACA. It is unclear at this point what the scope of any such future legislation will be and when it will become effective. Because of the uncertainty surrounding proposed replacement health care reform legislation or any modifications to such legislation to deal with these court challenges, the Company cannot predict with any certainty the likely impact of the PPACA's repeal or the adoption of any other health care reform legislation on the Company's financial condition or operating results. Whether or not there is alternative health care legislation enacted in the U.S., there is likely to be significant disruption to the health care market in the coming months and years and the costs of the Company's health care expenditures may increase.

Risks Related to the Company's Information Technology, Cybersecurity and Data Protection

The Company's computer and communications hardware and software systems are vulnerable to damage and interruption. The Company's ability to manage its operations successfully is critical to its success and largely depends upon the efficient and uninterrupted operation of its computer and communications hardware and software systems, some of which are managed by third-party vendors. The Company's primary computer systems and operations are vulnerable to damage or interruption from power outages, computer and telecommunications failures, computer viruses, security breaches, catastrophic events and errors in usage by the Company's employees and those of the Company's vendors.

The Company's employees or vendors may have access or exposure to personally identifiable or otherwise confidential information and customer data and systems, the misuse of which could result in legal liability. Cyber-attacks, including attacks motivated by grievances against the business services industry in general or against the Company in particular, may disable or damage its systems. It is possible that the Company's security controls or those of its third-party vendors over personal and other data and other practices it follows may not prevent the improper access to or disclosure of personally identifiable or otherwise confidential information. Such disclosure or damage to the Company's systems could harm its reputation and subject it to government sanctions and liability under its contracts and laws that protect personal data and confidential information, resulting in increased costs or loss of revenue. The potential risk of security breaches and cyber-attacks may increase as the Company introduces new service offerings.

Changes in data privacy and protection laws and regulations in respect of control of personal information could increase the Company's costs or otherwise adversely impact its operations. In the ordinary course of business, the Company collects, uses, and retains personal information from its employees, employment candidates, and contractors, including, without limitation, full names, government-issued identification numbers, addresses, birthdates, and payroll-related information. The possession and use of personal information in conducting the Company's business subjects it to a variety of complex and evolving domestic and foreign laws and regulations regarding data privacy, protection and security, which, in many cases, apply not only to third-party transactions, but also to transfers of information among the Company and its subsidiaries. For example, the European Union's General Data Protection Regulation ("GDPR"), which became effective in May 2018, imposes stringent operational requirements for entities processing personal information, such as strong safeguards for data transfers to countries outside the European Union and strong enforcement authorities and mechanisms. Complying with the enhanced obligations imposed by the GDPR and other current and future laws and regulations relating to data transfer, residency, privacy and protection has increased and may continue to increase the Company's operating costs and require significant management time and attention, while any failure by the Company or its subsidiaries to comply with applicable laws could result in governmental enforcement actions, fines, and other penalties that could potentially have an adverse effect on the Company's operations and reputation.

Risks Related to the Company's Internal Controls and Accounting Policies

Failure to maintain adequate financial and management processes and controls could lead to errors in the Company's financial reporting. Failure to maintain adequate financial and management processes and controls could lead to errors in the Company's financial reporting. If the Company's management is unable to certify the effectiveness of its internal controls or if its independent registered public accounting firm cannot render an opinion on the effectiveness of its internal control over financial reporting, or if material weaknesses in the Company's internal controls are identified, the Company could be subject to regulatory scrutiny and a loss of public confidence. In addition, if the Company does not maintain adequate financial and management personnel, processes and controls, it may not be able to accurately report its financial performance on a timely basis, which could cause its stock price to fall.

Failure to identify and respond to risk issues in a timely manner could have a material adverse effect on the Company's business. Although the Company has processes in place to attempt to identify and respond to risk issues in a timely manner, the Company's efforts may not be sufficient.

The collective impact of the tone at the top, tone in the middle and tone at the bottom on risk management, compliance and responsible business behavior has a huge effect on timely escalation of risk issues, particularly those affecting core operations, and the Company's processes, corporate culture and general ethical climate may not be sufficient to ensure timely identification and escalation of significant risk issues.

General Risk Factors

The Company's compliance policies and controls may not prevent violations that could result in significant fines and penalties. The Company could also be exposed to fines and penalties under U.S. or local jurisdiction trade sanctions and controls as well as laws prohibiting corrupt payments to governmental officials including the Foreign Corrupt Practices Act and similar laws that prohibit payments to foreign officials. Failure to comply with local laws in a particular market may result in substantial liability and could have a significant and negative effect not only on the Company's business in that market but also on the Company's reputation generally. Although the Company has implemented policies and procedures designed to ensure compliance with these laws, it cannot be sure that its employees, contractors or agents will not violate such policies. Any such violations could materially damage the Company's reputation, brand, business and operating results.

Further, changes in U.S. laws and policies governing foreign trade or investment and use of foreign operations or workers, and any negative sentiments towards the United States as a result of such changes, could adversely affect the Company's operations.

U.S. federal tax regulations and interpretations could adversely affect the Company. On December 22, 2017, the Tax Cuts and Jobs Act (the "TCJA") was signed into law. Notwithstanding the reduction in the corporate income tax rate, the overall impact of these changes on the Company's results of operations will likely evolve as new regulations and interpretations relating to the TCJA are implemented. In addition, various political figures have pledged their support to overturning or modifying key aspects of the TCJA which could further increase the uncertainty relating to the impact of this or any future tax legislation on the Company's results of operations.

Item 1B. Unresolved Staff Comments.

Not applicable.

Item 2. Properties

The Company's headquarters operations are located in Menlo Park and San Ramon, California. As of December 31, 2020, placement activities were conducted through 326 offices located in the United States, Canada, the United Kingdom, Belgium, Brazil, France, the Netherlands, Germany, Luxembourg, Switzerland, Japan, China, Singapore, Australia, New Zealand, Austria, the United Arab Emirates, and Chile. As of December 31, 2020, *Protiviti* had 62 offices in the United States, Canada, Australia, China, France, Germany, Italy, the Netherlands, Japan, Singapore, India, Switzerland and the United Kingdom. All of the offices are leased.

Item 3. Legal Proceedings

On March 23, 2015, Plaintiff Jessica Gentry, on her own behalf and on behalf of a putative class of allegedly similarly situated individuals, filed a complaint against the Company in the Superior Court of California, San Francisco County, which was subsequently amended on October 23, 2015. The complaint alleges that a putative class of current and former employees of the Company working in California since March 13, 2010 were denied compensation for the time they spent interviewing "for temporary and permanent employment opportunities" as well as performing activities related to the interview process. Gentry seeks recovery on her own behalf and on behalf of the putative class in an unspecified amount for this allegedly unpaid compensation. Gentry also seeks recovery of an unspecified amount for the alleged failure of the Company to provide her and the putative class with accurate wage statements. Gentry also seeks an unspecified amount of other damages, attorneys' fees, and statutory penalties, including penalties for allegedly not paying all wages due upon separation to former employees and statutory penalties on behalf of herself and other allegedly "aggrieved employees" as defined by California's Labor Code Private Attorneys General Act ("PAGA"). On January 4, 2016, the Court denied a motion by the Company to compel all of Gentry's claims, except the PAGA claim, to individual arbitration. At this stage of the litigation, it is not feasible to predict the outcome of or a range of loss, should a loss occur, from this proceeding and, accordingly, no amounts have been provided in the Company's Financial Statements. The Company believes it has meritorious defenses to the allegations and the Company intends to continue to vigorously defend against the litigation.

On April 6, 2018, Plaintiff Shari Dorff, on her own behalf and on behalf of a putative class of allegedly similarly situated individuals, filed a complaint against the Company in the Superior Court of California, County of Los Angeles. In addition to certain claims individual to Plaintiff Dorff, the complaint alleges that salaried recruiters based in California have been misclassified as exempt employees and seeks an unspecified amount for: unpaid wages resulting from such alleged misclassification; alleged failure to provide a reasonable opportunity to take meal periods and rest breaks; alleged failure to pay wages on a timely basis both during employment and upon separation; alleged failure to comply with California requirements regarding wage statements and record-keeping; and alleged improper denial of expense reimbursement. Plaintiff Dorff also seeks an unspecified amount of other damages, attorneys' fees, and penalties, including but not limited to statutory penalties on behalf of herself and other allegedly "aggrieved employees" as defined by PAGA. At this stage of the litigation, it is not feasible to predict the outcome of or a range of loss, should a loss occur, from this proceeding and, accordingly, no amounts have been provided in the Company's Financial Statements. The Company believes it has meritorious defenses to the allegations and the Company intends to continue to vigorously defend against the litigation.

The Company is involved in a number of other lawsuits arising in the ordinary course of business. While management does not expect any of these other matters to have a material adverse effect on the Company's results of operations, financial position or cash flows, litigation is subject to certain inherent uncertainties.

Legal costs associated with the resolution of claims, lawsuits and other contingencies are expensed as incurred.

Item 4. Mine Safety Disclosure

Not applicable.

PART II

Item 5. Market for Registrant's Common Equity, Related Stockholder Matters and Issuer Purchases of Equity Securities

Market Price, Dividends and Related Matters

The Company's Common Stock is listed for trading on the New York Stock Exchange under the symbol "RHI". On January 31, 2021, there were 1,225 holders of record of the Common Stock.

Issuer Purchases of Equity Securities

	Total Number of Shares Purchased		Pr	verage ice Paid er Share	Total Number of Shares Purchased as Part of Publicly Announced Plans	Maximum Number of Shares that May Yet Be Purchased Under Publicly Announced Plans (b)
October 1, 2020 to October 31, 2020	248,680		\$	49.79	248,680	10,773,102
November 1, 2020 to November 30, 2020	250,000		\$	58.02	250,000	10,523,102
December 1, 2020 to December 31, 2020	657,183	(a)	\$	63.51	575,146	9,947,956
Total October 1, 2020 to December 31, 2020	1,155,863				1,073,826	

- (a) Includes 82,073 shares repurchased in connection with employee stock plans, whereby Company shares were tendered by employees for the payment of applicable withholding taxes.
- (b) Commencing in October 1997, the Company's Board of Directors has, at various times, authorized the repurchase, from time to time, of the Company's common stock on the open market or in privately negotiated transactions depending on market conditions. Since plan inception, a total of 128,000,000 shares have been authorized for repurchase of which 118,052,044 shares have been repurchased as of December 31, 2020.

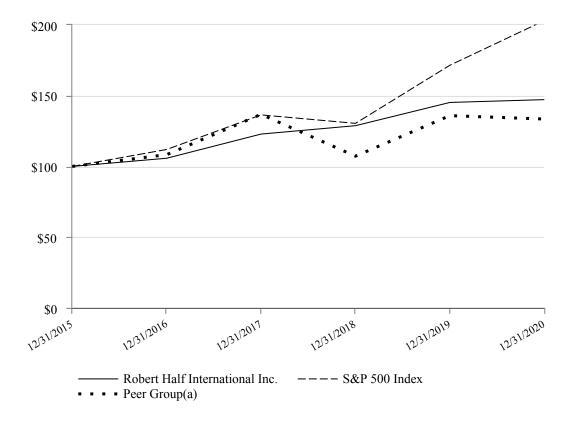
Equity Compensation Plan Information

Plan Category	Number of securities to be issued upon exercise of outstanding options, warrants and rights A	Weighted average exercise price of outstanding options, warrants and rights	Number of securities remaining available for future issuance under equity compensation plans (excluding securities reflected in column A)
Equity compensation plans approved by security holders	_	_	4,297,266
Equity compensation plans not approved by security holders	_	_	_
Total	_	_	4,297,266

Since May 2005, all grants have been made pursuant to the Stock Incentive Plan, which was approved by stockholders in May 2005 and re-approved in May 2008, May 2011, May 2013, May 2014 and May 2019. Such plan authorizes the issuance of stock options, restricted stock, stock units and stock appreciation rights to directors, executive officers and employees.

Stock Performance Graph

The following graph compares, through December 31, 2020, the cumulative total return of the Company's Common Stock, an index of certain publicly traded employment services companies, and the S&P 500. The graph assumes the investment of \$100 at the beginning of the period depicted in the chart and reinvestment of all dividends. The peer companies are weighted by their respective market caps at the beginning of each period. The information presented in the graph was obtained by the Company from outside sources it considers to be reliable but has not been independently verified by the Company.



(a) This index represents the cumulative total return of the Company and the following corporations providing temporary or permanent employment services: Kelly Services, Inc.; Kforce Inc.; ManpowerGroup; and Resources Connection Inc.

Item 6. Selected Financial Data

The selected five-year financial data presented below should be read in conjunction with the information contained in Item 7. Management's Discussion and Analysis of Financial Condition and Results of Operations, and the Company's Consolidated Financial Statements and the Notes thereto contained in Item 8. Financial Statements and Supplementary Data.

	Year Ended December 31,							
	2020	2019	2018	2017	2016			
			(in thousands)					
Income Statement Data:								
Service revenues	\$5,109,000	\$6,074,432	\$5,800,271	\$5,266,789	\$5,250,399			
Costs of services (a)	3,096,389	3,549,303	3,389,259	3,105,144	3,090,385			
Gross margin (a)	2,012,611	2,525,129	2,411,012	2,161,645	2,160,014			
Selling, general and administrative expenses (a)	1,666,041	1,958,295	1,810,601	1,674,112	1,615,408			
(Income) loss from investments held in employee deferred compensation trusts (a)	(75,188)	(54,917)	11,486	(29,747)	(9,853)			
Amortization of intangible assets	1,219	1,361	1,705	1,563	1,237			
Interest income, net	(1,343)	(5,125)	(4,382)	(1,799)	(888)			
Income before income taxes	421,882	625,515	591,602	517,516	554,110			
Provision for income taxes	115,606	171,082	157,314	226,932	210,721			
Net income	\$ 306,276	\$ 454,433	\$ 434,288	\$ 290,584	\$ 343,389			
			Year Ended December 31,					
	2020	2019	2018	2017	2016			
		(in thousands, except per share amounts)						
Net Income Per Share:								
Basic	\$ 2.72	\$ 3.93	\$ 3.60	\$ 2.34	\$ 2.68			
Diluted	\$ 2.70	\$ 3.90	\$ 3.57	\$ 2.33	\$ 2.67			
Shares:								
Basic	112,729	115,656	120,513	124,152	127,991			
Diluted	113,318	318 116,411 121		124,892	128,766			
Dividends Declared Per Share	\$ 1.36	\$ 1.24	\$ 1.12	\$.96	\$.88			
			December 31,					
	2020	2019	2018	2017	2016			
			(in thousands)					
Balance Sheet Data:			*******	*				
Total assets	\$2,557,424	\$2,311,408	\$1,903,097	\$1,867,454	\$1,777,971			
Notes payable, less current portion	\$ —	\$ 239	\$ 457	\$ 657	\$ 840			
Stockholders' equity	\$1,205,289	\$1,143,683	\$1,063,198	\$1,105,265	\$1,086,599			

⁽a) Change in Presentation. The Company has changed its Consolidated Statements of Operations to separately present (income) loss from investments held in employee deferred compensation trusts. Under the Company's employee deferred compensation plans, employees direct the investment of their account balances, and the Company invests amounts held in the associated investment trusts consistent with these directions. As realized and unrealized investment gains and losses occur, the Company's deferred compensation obligation to employees changes accordingly. However, the value of the related investment trust assets also changes by an equal and offsetting amount, leaving no net cost to the Company. Under the new presentation, changes in the Company's employee deferred compensation obligations remain in selling, general and administrative expenses or, in the case of risk consulting and internal audit services, costs of services. However, the offsetting changes in the investment trust assets will be presented separately below selling, general and administrative expenses. This does not change the previously reported levels of pre-tax or after-tax income or cash flow.

Item 7. Management's Discussion and Analysis of Financial Condition and Results of Operations

Certain information contained in Management's Discussion and Analysis and in other parts of this report may be deemed forward-looking statements regarding events and financial trends that may affect the Company's future operating results or financial positions. These statements may be identified by words such as "estimate", "forecast", "project", "plan", "intend", "believe", "expect", "anticipate", or variations or negatives thereof or by similar or comparable words or phrases. Forwardlooking statements are subject to risks and uncertainties that could cause actual results to differ materially from those expressed in the statements. These risks and uncertainties include, but are not limited to, the following: changes to or new interpretations of U.S. or international tax regulations, the global financial and economic situation; the duration and impact of the COVID-19 pandemic and efforts to mitigate its spread; changes in levels of unemployment and other economic conditions in the United States or foreign countries where the Company does business, or in particular regions or industries; reduction in the supply of candidates for contract employment or the Company's ability to attract candidates; the entry of new competitors into the marketplace or expansion by existing competitors; the ability of the Company to maintain existing client relationships and attract new clients in the context of changing economic or competitive conditions; the impact of competitive pressures, including any change in the demand for the Company's services, on the Company's ability to maintain its margins; the possibility of the Company incurring liability for its activities, including the activities of its engagement professionals, or for events impacting its engagement professionals on clients' premises; the possibility that adverse publicity could impact the Company's ability to attract and retain clients and candidates; the success of the Company in attracting, training, and retaining qualified management personnel and other staff employees; the Company's ability to comply with governmental regulations affecting personnel services businesses in particular or employer/employee relationships in general; whether there will be ongoing demand for Sarbanes-Oxley or other regulatory compliance services; the Company's reliance on short-term contracts for a significant percentage of its business; litigation relating to prior or current transactions or activities, including litigation that may be disclosed from time to time in the Company's Securities and Exchange Commission ("SEC") filings; the ability of the Company to manage its international operations and comply with foreign laws and regulations; the impact of fluctuations in foreign currency exchange rates; the possibility that the additional costs the Company will incur as a result of health care reform legislation may adversely affect the Company's profit margins or the demand for the Company's services; the possibility that the Company's computer and communications hardware and software systems could be damaged or their service interrupted or the Company could experience a cybersecurity breach; and the possibility that the Company may fail to maintain adequate financial and management controls and as a result suffer errors in its financial reporting. Additionally, with respect to Protiviti, other risks and uncertainties include the fact that future success will depend on its ability to retain employees and attract clients; there can be no assurance that there will be ongoing demand for Sarbanes-Oxley or other regulatory compliance services; failure to produce projected revenues could adversely affect financial results; and there is the possibility of involvement in litigation relating to prior or current transactions or activities. Because long-term contracts are not a significant part of the Company's business, future results cannot be reliably predicted by considering past trends or extrapolating past results.

Executive Overview

The Company's financial results during 2020 were affected by the economic crisis resulting from the COVID-19 pandemic, primarily in the Company's staffing business. Annual service revenues reached \$5.11 billion in 2020, a decrease of 15.9% from the prior year. Full-year 2020 net income decreased to \$306 million and diluted net income per share decreased to \$2.70. Both the temporary and consultant staffing segment and the permanent placement staffing segment experienced revenue declines, while revenue in the risk consulting and internal audit services segment increased 11.8% in 2020 compared to last year.

Demand for the Company's contract and consulting staffing, permanent placement staffing, and risk consulting and internal audit services is largely dependent upon general economic and labor trends both domestically and abroad. Although COVID-19 continues to impact the global economy, the Company has prioritized the health and safety of its employees, and a majority of global staffing and Protiviti employees continue working remotely. The Company has maintained full operations even where physical locations have remained closed. We believe that the Company is well positioned to participate fully as broader economic growth returns. Despite continued general economic declines, there is still strong competition for skilled talent, which increases the Company's value to clients.

The extent of the economic disruption on the Company's operational and financial performance will depend on future developments, including the duration and spread of the pandemic and related actions taken by the U.S. government, state and local government officials, and international governments to prevent disease spread, all of which are uncertain and cannot be predicted.

Given the magnitude of the COVID-19 impact on the Company's business, we have worked to effectively manage our costs and pursue revenue-generation opportunities.

Protiviti continued its record of multi-year double-digit revenue growth, with particular strength in its technology consulting practice, and it continues to benefit from multiple solutions offerings and pipeline, including particularly robust growth from the blended solutions with the Company's temporary and consultant staffing operations.

The United States economic backdrop during 2020 was one of uncertainty as real gross domestic product ("GDP") decreased 3.5% compared with an increase of 2.3% in 2019. The unemployment rate increased from 3.5% in December 2019, to a peak of 14.7% during April 2020, ending with 6.7% in December 2020.

We monitor various economic indicators and business trends in all of the countries in which we operate to anticipate demand for the Company's services. We evaluate these trends to determine the appropriate level of investment, including personnel, which will best position the Company for success in the current and future global macroeconomic environment. The Company's investments in headcount are typically structured to proactively support and align with expected revenue growth trends and productivity metrics. We have limited visibility into future revenues not only due to the dependence on macroeconomic conditions noted above, but also because of the relatively short duration of the Company's client engagements. Accordingly, we typically assess headcount and other investments on at least a quarterly basis. As such, during 2020, we decreased headcount in our staffing lines of business but increased headcount in the Protiviti line of business when compared to prior year-end levels. We are focused on the productivity levels of tenured staff and believe we have aligned staffing levels to drive increased profitability.

Capital expenditures, including \$33 million related to cloud computing implementations, in 2020 totaled \$67 million, approximately 71% of which represented investments in software initiatives and technology infrastructure, both of which are important to the Company's future growth opportunities. Capital expenditures for cloud computing implementation costs are included in cash flows from operating activities on the Company's Consolidated Statements of Cash Flows. Capital expenditures also included amounts spent on tenant improvements and furniture and equipment in the Company's leased offices. We currently expect that 2021 capitalized expenditures will range from \$85 million to \$95 million, of which \$50 million to \$60 million relates to software initiatives and technology infrastructure, including capitalized costs relating to the implementation of cloud computing arrangements.

Critical Accounting Policies and Estimates

As described below, the Company's most critical accounting policies and estimates are those that involve subjective decisions or assessments.

Service Revenues. The Company derives its revenues from three segments: temporary and consultant staffing, permanent placement staffing, and risk consulting and internal audit services. Revenues are recognized when promised goods or services are delivered to customers, in an amount that reflects the consideration the Company expects to be entitled to in exchange for those goods or services. See Note C—"Revenue Recognition" to the Company's Consolidated Financial Statements included under Part II—Item 8 of this report.

Income Taxes. The Company's operations are subject to U.S. federal, state and local, and foreign income taxes. In establishing its deferred income tax assets and liabilities and its provision for income taxes, the Company makes judgments and interpretations based on the enacted tax laws that are applicable to its operations in various jurisdictions. Deferred tax assets and liabilities are measured and recorded using current enacted tax rates, which the Company expects will apply to taxable income in the years in which those temporary differences are recovered or settled. The likelihood of a material change in the Company's expected realization of its deferred tax assets is dependent on future taxable income and the effectiveness of its tax planning in the various relevant jurisdictions.

The Company also evaluates the need for valuation allowances to reduce the deferred tax assets to realizable amounts. Management evaluates all positive and negative evidence and uses judgment regarding past and future events, including operating results, to help determine when it is more likely than not that all or some portion of the deferred tax assets may not be realized. When appropriate, a valuation allowance is recorded against deferred tax assets to offset future tax benefits that may not be realized. Valuation allowances of \$24.1 million and \$21.6 million were recorded as of December 31, 2020 and 2019, respectively. The valuation allowances recorded relate primarily to net operating losses in certain foreign operations. If such losses are ultimately utilized to offset future segment income, the Company will recognize a tax benefit up to the full amount of the related valuation reserve.

While management believes that its judgments and interpretations regarding income taxes are appropriate, significant differences in actual experience may materially affect the future financial results of the Company.

Recent Accounting Pronouncements

See Note B—"New Accounting Pronouncements" to the Company's Consolidated Financial Statements included under Part II—Item 8 of this report.

Results of Operations

Demand for the Company's temporary and consultant staffing, permanent placement staffing and risk consulting and internal audit services is largely dependent upon general economic and labor market conditions both domestically and abroad. Because of the inherent difficulty in predicting economic trends, future demand for the Company's services cannot be forecast with certainty. The Company's investments in technology have allowed its internal staff to remain fully functional while working remotely during this pandemic. While uncertainty remains in the overall economic environment, we enter 2021 with renewed optimism about the Company's positioning for future growth. We have retained our key staff and they are committed to driving our success as the backbone of our enterprise. Our technology investments have facilitated remote working models internally and, with the Company's advanced AI-driven capabilities, are providing clients with real-time choices of candidates from outside their local market area. Owing to its diversified solution offerings, Protiviti continues its record of multi-year double-digit revenue growth. The collaboration between Protiviti and staffing is at an all-time high.

The Company's temporary and permanent staffing business conducts placement activities through 326 offices in 42 states, the District of Columbia and 17 foreign countries, while Protiviti has 62 offices in 23 states and 12 foreign countries.

The Company has changed its Consolidated Statements of Operations to separately present (income) loss from investments held in employee deferred compensation trusts. Under the Company's employee deferred compensation plans, employees direct the investment of their account balances, and the Company invests amounts held in the associated investment trusts consistent with these directions. As realized and unrealized investment gains and losses occur, the Company's deferred compensation obligation to employees changes accordingly. However, the value of the related investment trust assets also changes by an equal and offsetting amount, leaving no net cost to the Company. Under the new presentation, changes in the Company's employee deferred compensation obligations remain in selling, general and administrative expenses or, in the case of risk consulting and internal audit services, costs of services. However, the offsetting changes in the investment trust assets will be presented separately below selling, general and administrative expenses. This does not change the previously reported levels of pre-tax or after-tax income or cash flow. Under the new presentation, we replaced the discussion of consolidated operating income with the non-GAAP measure of combined segment income. This is calculated as consolidated income before income taxes adjusted for net interest income and amortization of intangible assets, and is equal to the sum of segment income.

Non-GAAP Financial Measures

The financial results of the Company are prepared in conformity with accounting principles generally accepted in the United States of America ("GAAP") and the rules of the SEC. To help readers understand the Company's financial performance, the Company supplements its GAAP financial results with the following non-GAAP measures: as adjusted revenue growth rates and combined segment income.

Variations in the Company's financial results include the impact of changes in foreign currency exchange rates, billing days, and certain intercompany adjustments. The Company provides "as adjusted" revenue growth calculations to remove the impact of these items. These calculations show the year-over-year revenue growth rates for the Company's reportable segments on both a reported basis and also on an as adjusted basis for global, U.S. and international operations. The Company has provided this data because it focuses on the Company's revenue growth rates attributable to operating activities and aids in evaluating revenue trends over time. The Company expresses year-over-year revenue changes as calculated percentages using the same number of billing days and constant currency exchange rates.

In order to calculate constant currency revenue growth rates, as reported amounts are retranslated using foreign currency exchange rates from the prior year's comparable period. Management then calculates a global, weighted-average number of billing days for each reporting period based upon input from all countries and all lines of business. In order to remove the fluctuations caused by comparable periods having different billing days, the Company calculates same billing day revenue growth rates by dividing each comparative period's reported revenues by the calculated number of billing days for that period to arrive at a per billing day amount. Same billing day growth rates are then calculated based upon the per billing day amounts. The term "as adjusted" means that the impact of different billing days and constant currency fluctuations are removed from the revenue growth rate calculation.

Combined segment income is defined as income before income taxes adjusted for net interest income and amortization of intangible assets, and is equal to the sum of segment income. The Company provides combined segment income because it is

how the Company evaluates segment performance. A reconciliation of combined segment income to reported income before income taxes is provided herein.

The non-GAAP financial measures provided herein may not provide information that is directly comparable to that provided by other companies in the Company's industry, as other companies may calculate such financial results differently. The Company's non-GAAP financial measures are not measurements of financial performance under GAAP, and should not be considered as alternatives to actual revenue growth derived from revenue amounts presented in accordance with GAAP. The Company does not consider these non-GAAP financial measures to be a substitute for, or superior to, the information provided by GAAP financial results. A reconciliation of the as adjusted revenue growth rates to the reported revenue growth rates is provided herein.

Refer to Item 7a. "Quantitative and Qualitative Disclosures About Market Risk" for further discussion of the impact of foreign currency exchange rates on the Company's results of operations and financial condition.

Years ended December 31, 2020 and 2019

Revenues. The Company's revenues were \$5.11 billion for the year ended December 31, 2020, decreasing by 15.9% compared to \$6.07 billion for the year ended December 31, 2019. Revenues from foreign operations represented 22% of total revenues for both the years ended December 31, 2020 and 2019, respectively. The Company analyzes its revenues for three reportable segments: temporary and consultant staffing, permanent placement staffing and risk consulting and internal audit services. In 2020 revenues for the two staffing segments of the Company were down whereas revenue was up for the Company's risk consulting and internal audit segment when compared to 2019. The Company's revenues for the year ended December 31, 2020 were adversely affected by the global stay-at-home orders, significant travel restrictions, and business closures which resulted in global economic disruptions. Revenue declines were experienced both domestically and internationally. Risk consulting and internal audit services continued to post strong growth rates. Contributing factors for each reportable segment are discussed below in further detail.

Temporary and consultant staffing revenues were \$3.48 billion for the year ended December 31, 2020, decreasing by 21.2% compared to revenues of \$4.41 billion for the year ended December 31, 2019. Key drivers of temporary and consultant staffing revenues include average hourly bill rates and the number of hours worked by the Company's engagement professionals on client engagements. On an as adjusted basis, temporary and consultant staffing revenues decreased 21.5% for 2020, compared to 2019, due primarily to fewer hours worked by the Company's engagement professionals, partially offset by a 6.4% increase in weighted average bill rates. In the U.S., 2020 revenues decreased 21.4% on an as reported basis and 21.7% on an as adjusted basis, compared to 2019. For the Company's international operations, 2020 revenues decreased 20.4% on an as reported basis and decreased 20.6% on an as adjusted basis, compared to 2019.

Permanent placement staffing revenues were \$370 million for the year ended December 31, 2020, decreasing by 30.6% compared to revenues of \$533 million for the year ended December 31, 2019. Key drivers of permanent placement staffing revenues consist of the number of candidate placements and average fees earned per placement. On an as adjusted basis, permanent placement staffing revenues decreased 30.9% for 2020 compared to 2019, primarily driven by a decrease in number of placements. In the U.S., 2020 revenues decreased 31.7% on an as reported basis and 32.0% on an as adjusted basis, compared to 2019. For the Company's international operations, 2020 revenues decreased 28.1% on an as reported basis, and decreased 28.3% on an as adjusted basis, compared to 2019. Historically, demand for permanent placement services is even more sensitive to economic and labor market conditions than demand for temporary and consultant staffing and this is expected to continue.

Risk consulting and internal audit services revenues were \$1.26 billion for the year ended December 31, 2020, increasing by 11.8% compared to revenues of \$1.13 billion for the year ended December 31, 2019. Key drivers of risk consulting and internal audit services revenues are the billable hours worked by consultants on client engagements and average hourly bill rates. On an as adjusted basis, risk consulting and internal audit services revenues increased 11.0% for 2020 compared to 2019, driven primarily by an increase in billable hours. In the U.S., 2020 revenues increased 15.4% on an as reported basis, or 14.9% on an as adjusted basis, compared to 2019. For the Company's international operations, 2020 revenues decreased 0.8% on an as reported basis, or decreased 2.3% on an as adjusted basis, compared to 2019.

A reconciliation of the non-GAAP year-over-year revenue growth rates to the as reported year-over-year revenue growth rates for the year ended December 31, 2020, is presented in the following table:

	Global	United States	International
Temporary and consultant staffing			
As Reported	-21.2%	-21.4%	-20.4%
Billing Days Impact	-0.4%	-0.3%	-0.5%
Currency Impact	0.1%		0.3%
As Adjusted	-21.5%	-21.7%	-20.6%
Permanent placement staffing			
As Reported	-30.6%	-31.7%	-28.1%
Billing Days Impact	-0.4%	-0.3%	-0.5%
Currency Impact	0.1%		0.3%
As Adjusted	-30.9%	-32.0%	-28.3%
Risk consulting and internal audit services			
As Reported	11.8%	15.4%	-0.8%
Billing Days Impact	-0.6%	-0.5%	-0.7%
Currency Impact	-0.2%		-0.8%
As Adjusted	11.0%	14.9%	-2.3%

Gross Margin. The Company's gross margin dollars were \$2.01 billion for the year ended December 31, 2020, down 20.3% from \$2.53 billion for the year ended December 31, 2019. Contributing factors for each reportable segment are discussed below in further detail.

Gross margin dollars for temporary and consultant staffing represent revenues less costs of services, which consist of payroll, payroll taxes and benefit costs for engagement professionals, and reimbursable expenses. The key drivers of gross margin are: i) pay-bill spreads, which represent the differential between wages paid to engagement professionals and amounts billed to clients; ii) fringe costs, which are primarily composed of payroll taxes and benefit costs for temporary and consultant staffing employees; and iii) conversion revenues, which are earned when a temporary position converts to a permanent position with the Company's client. Gross margin dollars for the Company's temporary and consultant staffing division were \$1.31 billion for the year ended December 31, 2020, down 21.7% from \$1.68 billion for the year ended December 31, 2019. As a percentage of revenues, gross margin dollars for temporary and consultant staffing were 37.8% in 2020, down from 38.0% in 2019. This year-over-year decline in gross margin percentage was primarily attributable to lower conversion revenues.

Gross margin dollars for permanent placement staffing represent revenues less reimbursable expenses. Gross margin dollars for the Company's permanent placement staffing division were \$369 million for the year ended December 31, 2020, down 30.6% from \$532 million for the year ended December 31, 2019. Because reimbursable expenses for permanent placement staffing are de minimis, gross margin dollars are substantially explained by the decline in revenues previously discussed.

Gross margin dollars for risk consulting and internal audit services represent revenues less costs of services, which consist primarily of professional staff payroll, payroll taxes, benefit costs and reimbursable expenses. The primary drivers of risk consulting and internal audit services gross margin are: i) the relative composition of and number of professional staff and their respective pay and bill rates; and ii) staff utilization, which is the relationship of time spent on client engagements in proportion to the total time available for the Company's risk consulting and internal audit services staff. Gross margin dollars for the Company's risk consulting and internal audit division were \$330 million for the year ended December 31, 2020, up 4.8% from \$315 million for the year ended December 31, 2019. Impacting gross margin is employee deferred compensation expense related to changes in the fair value of participants' accounts of \$12 million and \$6 million for the years ended December 31, 2020 and 2019, respectively. Equal and offsetting amounts are included in income from investments held in employee deferred compensation trusts. As a percentage of revenues, gross margin dollars for risk consulting and internal audit services were 26.2% in 2020, down from 27.9% in 2019. The year-over-year decline in gross margin percentage was due primarily to a decline in staff utilization.

Selling, General and Administrative Expenses. The Company's selling, general and administrative expenses consist primarily of staff compensation, advertising, variable overhead, depreciation and occupancy costs. The Company's selling, general and administrative expenses were \$1.67 billion for the year ended December 31, 2020, down 14.9% from \$1.96 billion for the year ended December 31, 2019. As a percentage of revenues, the Company's selling, general and administrative expenses were 32.6% in 2020, up slightly from 32.2% in 2019. Contributing factors for each reportable segment are discussed below in further detail.

Selling, general and administrative expenses for the Company's temporary and consultant staffing division were \$1.13 billion for the year ended December 31, 2020, decreasing by 13.6% from \$1.31 billion for the year ended December 31, 2019. This includes employee deferred compensation expense related to changes in the fair value of participants' accounts of \$57 million and \$44 million for the years ended December 31, 2020 and 2019, respectively. As a percentage of revenues, selling, general and administrative expenses for temporary and consultant staffing were 32.6% in 2020, up from 29.7% in 2019 due primarily to negative leverage as revenues decreased as a result of economic conditions during the year and an increase in employee deferred compensation expense related to changes in the fair value of participants' accounts.

Selling, general and administrative expenses for the Company's permanent placement staffing division were \$347 million for the year ended December 31, 2020, decreasing by 23.6% from \$454 million for the year ended December 31, 2019. This includes employee deferred compensation expense related to changes in the fair value of participants' accounts of \$6 million and \$5 million for the years ended December 31, 2020 and 2019, respectively. As a percentage of revenues, selling, general and administrative expenses for permanent placement staffing services were 93.7% in 2020, up from 85.1% in 2019 due primarily to negative leverage as revenues decreased as a result of economic conditions during the year.

Selling, general and administrative expenses for the Company's risk consulting and internal audit services division were \$186 million for the year ended December 31, 2020, decreasing by 3.4% from \$193 million for the year ended December 31, 2019. As a percentage of revenues, selling, general and administrative expenses for risk consulting and internal audit services were 14.8% in 2020, down from 17.1% in 2019. The decrease in selling, general and administrative expenses as a percentage of revenue is primarily due to positive operating leverage resulting from increased revenue.

Income from Investments Held in Employee Deferred Compensation Trusts. Under the Company's employee deferred compensation plans, employees direct the investment of their account balances, and the Company invests amounts held in the associated investment trusts consistent with these directions. As realized and unrealized investment gains and losses occur, the Company's employee deferred compensation obligations noted above remain in selling, general and administrative or in the case of the Company's risk consulting and internal audit services division, costs of services. The value of the related investment trust assets also changes by the equal and offsetting amount, leaving no net costs to the Company. The Company's income from investments held in employee deferred compensation trusts consists primarily of unrealized and realized gains and losses and dividend income from trust investments. The Company's income from investments held in employee deferred compensation trusts was \$75 million and \$55 million for the years ended December 31, 2020 and 2019, respectively. The increase in income from trust investments was due to positive market returns in 2020.

Income before income taxes and Segment income. The Company's total income before income taxes was \$422 million, or 8.3% of revenues, for the year ended December 31, 2020, down from \$626 million, or 10.3% of revenues, for the year ended December 31, 2019. Combined segment income was \$422 million, or 8.3% of revenues, for the year ended December 31, 2020, down from \$622 million, or 10.2% of revenues, for the year ended December 31, 2019.

The following table provides a reconciliation of the reported income before income taxes to the non-GAAP combined segment income for the years ended December 31, 2020 and 2019 (in thousands):

		mber 31,		
	2020			2019
Income before income taxes	\$	421,882	\$	625,515
Interest income, net		(1,343)		(5,125)
Amortization of intangible assets		1,219		1,361
Combined segment income	\$	421,758	\$	621,751

For the Company's temporary and consultant staffing division, segment income was \$237 million, or 6.8% of applicable revenues, down from segment income of \$410 million, or 9.3% of applicable revenues, in 2019. For the Company's permanent placement staffing division, segment income was \$29 million, or 7.8% of applicable revenues, down from segment income of \$84 million, or 15.7% of applicable revenues, in 2019. For the Company's risk consulting and internal audit services division, segment income was \$156 million, or 12.3% of applicable revenues, up from segment income of \$128 million, or 11.3% of applicable revenues, in 2019.

Provision for income taxes. The provision for income taxes was 27.4% for both the years ended December 31, 2020 and 2019, respectively.

Years ended December 31, 2019 and 2018

A complete discussion of changes regarding our financial condition and results of operations for the year ended December 31, 2019, compared to the year ended December 31, 2018, can be found in "Management's Discussion and Analysis of Financial Condition and Results of Operations" in Part II, Item 7 of the Company's Annual Report on Form 10-K for the fiscal year ended December 31, 2019, filed with the SEC on February 14, 2020, which is available free of charge on the SEC's website at www.sec.gov and at www.roberthalf.com/investor-center.

Change in Presentation. In 2020 the Company changed its Consolidated Statements of Operations to separately present (income) loss from investments held in employee deferred compensation trusts. Under the Company's employee deferred compensation plans, employees direct the investment of their account balances, and the Company invests amounts held in the associated investment trusts consistent with these directions. As realized and unrealized investment gains and losses occur, the Company's deferred compensation obligation to employees changes accordingly. However, the value of the related investment trust assets also changes by an equal and offsetting amount, leaving no net cost to the Company. Under the new presentation, changes in the Company's employee deferred compensation obligations remain in selling, general and administrative expenses or, in the case of risk consulting and internal audit services, costs of services. However, the offsetting changes in the investment trust assets are presented separately below selling, general and administrative expenses. This does not change the previously reported levels of pre-tax or after-tax income or cash flow. Under the new presentation, we replaced the discussion of consolidated operating income with the non-GAAP measure of combined segment income. This is calculated as consolidated income before income taxes adjusted for net interest income and amortization of intangible assets, and is equal to the sum of segment income.

Discussions regarding financial conditions and results of operations for the year ended December 31, 2019, compared to the year ended December 31, 2018, which were impacted by this change in presentation are presented herein.

Gross Margin. The Company's gross margin dollars were \$2.53 billion for the year ended December 31, 2019, up 4.7% from \$2.41 billion for the year ended December 31, 2018. Contributing factors for each reportable segment are discussed below in further detail.

Gross margin dollars for risk consulting and internal audit services represent revenues less costs of services, which consist primarily of professional staff payroll, payroll taxes, benefit costs and reimbursable expenses. The primary drivers of risk consulting and internal audit services gross margin are: i) the relative composition of and number of professional staff and their respective pay and bill rates; and ii) staff utilization, which is the relationship of time spent on client engagements in proportion to the total time available for the Company's risk consulting and internal audit services staff. Gross margin dollars for the Company's risk consulting and internal audit division were \$315 million for the year ended December 31, 2019, up 16.6% from \$270 million for the year ended December 31, 2018. Impacting gross margin is deferred compensation expense related to changes in the fair value of participants' accounts of \$6 million and (\$1 million) for the years ended December 31, 2019 and 2018, respectively. Equal and offsetting amounts are included in (income) loss from investments held in employee deferred compensation trusts. As a percentage of revenues, gross margin dollars for risk consulting and internal audit services were 27.9% in 2019, down from 28.2% in 2018. The year-over-year deterioration in gross margin percentage was due primarily to an increase in deferred compensation expense related to changes in the fair value of participants' accounts partially offset by improved staff utilization.

Selling, General and Administrative Expenses. The Company's selling, general and administrative expenses consist primarily of staff compensation, advertising, variable overhead, depreciation and occupancy costs. The Company's selling, general and administrative expenses were \$1.96 billion for the year ended December 31, 2019, up 8.2% from \$1.81 billion for the year ended December 31, 2018. As a percentage of revenues, the Company's selling, general and administrative expenses were 32.2% for the year ended December 31, 2019, and 31.2% for the year ended 2018. Contributing factors for each reportable segment are discussed below in further detail.

Selling, general and administrative expenses for the Company's temporary and consultant staffing division were \$1.31 billion for the year ended December 31, 2019, increasing by 7.9% from \$1.22 billion for the year ended December 31, 2018. This includes deferred compensation expense related to changes in the fair value of participants' accounts of \$44 million and (\$9 million) for the years ended December 31, 2019 and 2018, respectively. Equal and offsetting amounts are included in (income) loss from investments held in employee deferred compensation trusts. As a percentage of revenues, selling, general and administrative expenses for temporary and consultant staffing were 29.7% in 2019, up from 28.1% in 2018 due primarily to increased deferred compensation expense related to changes in the fair value of participants' accounts and negative leverage resulting from the Company's international operations.

Selling, general and administrative expenses for the Company's permanent placement staffing division were \$454 million for the year ended December 31, 2019, increasing by 8.3% from \$419 million for the year ended December 31, 2018. This includes deferred compensation expense related to changes in the fair value of participants' accounts of \$5 million and (\$1 million) for the years ended December 31, 2019 and 2018, respectively. Equal and offsetting amounts are included in (income) loss from investments held in employee deferred compensation trusts. As a percentage of revenues, selling, general and administrative expenses for permanent placement staffing services were 85.1% in 2019, up from 81.9% in 2018 due primarily to increased deferred compensation expense related to changes in the fair value of participants' accounts and negative leverage resulting from the Company's international operations.

(Income) loss from Investments Held in Employee Deferred Compensation Trusts. Under the Company's employee deferred compensation plans, employees direct the investment of their account balances, and the Company invests amounts held in the associated investment trusts consistent with these directions. As realized and unrealized investment gains and losses occur, the Company's deferred compensation obligations remain in selling, general and administrative expenses or, in the case of risk consulting and internal audit services, costs of services. The value of the related investment trust assets also changes by an equal and offsetting amount, leaving no net cost to the Company. The Company's (income) loss from investments held in employee deferred compensation trusts consists primarily of unrealized and realized gains and losses and dividend income from trust investments. The Company's (income) loss from investments held in employee deferred compensation trusts was (\$55 million) for the year ended December 31, 2019, and \$11 million for the year ended December 31, 2018. The higher 2019 income from trust investments was due to positive market returns in 2019.

Income before income taxes and Segment income. The Company's total income before income taxes was \$626 million, or 10.3% of revenues, for the year ended December 31, 2019, up 5.7% from \$592 million, or 10.2% of revenues, for the year ended December 31, 2018. Combined segment income was \$622 million, or 10.2% of revenues, for the year ended December 31, 2019, up 5.6% from \$589 million, or 10.2% of revenues, for the year ended December 31, 2018.

The following table provides a reconciliation of the reported income before income taxes to the non-GAAP combined segment income for the years ended December 31, 2019 and 2018 (in thousands):

	Year Ended December 31					
	_	2019		2018		
Income before income taxes	\$	625,515	\$	591,602		
Interest income, net		(5,125)		(4,382)		
Amortization of intangible assets		1,361		1,705		
Combined segment income	\$	621,751	\$	588,925		

For the Company's temporary and consultant staffing division, segment income was \$410 million, or 9.3% of applicable revenues, for the year ended December 31, 2019, up from \$405 million, or 9.3% of applicable revenues, for the year ended December 31, 2018. For the Company's permanent placement staffing division, segment income was \$84 million, or 15.7% of applicable revenues for the year ended December 31, 2019, down from segment income of \$91 million, or 17.7% of applicable revenues, for the year ended December 31, 2018. For the Company's risk consulting and internal audit services division, segment income was \$128 million, or 11.3% of applicable revenues, for the year ended December 31, 2019, up from segment income of \$93 million, or 9.7% of applicable revenues, for the year ended December 31, 2018.

Liquidity and Capital Resources

The change in the Company's liquidity during the years ended December 31, 2020 and 2019, is primarily the net effect of funds generated by operations and the funds used for capital expenditures, investment in employee deferred compensation trusts, net of redemptions from employee deferred compensation trusts, repurchases of common stock, and payment of dividends.

Cash and cash equivalents were \$574 million and \$270 million at December 31, 2020 and 2019, respectively. Operating activities provided \$597 million during the year ended December 31, 2020, in addition to \$9 million generated from investing activities offset by \$315 million of net cash used in financing activities. Operating activities provided \$520 million during the year ended December 31, 2019, offset by \$102 million and \$423 million of net cash used in investing activities and financing activities, respectively.

Operating activities—Net cash provided by operating activities for the year ended December 31, 2020, was \$597 million. This was composed of net income of \$306 million adjusted upward for non-cash items and changes in working capital of \$59 million and \$232 million, respectively. Net cash provided by operating activities for the year ended December 31, 2019, was \$520 million. This was composed of net income of \$454 million adjusted upward for non-cash items of \$74 million offset by net cash used by changes in working capital of \$8 million.

Investing activities—Net cash provided by investing activities for the year ended December 31, 2020, was \$9 million. This was composed of proceeds from employee deferred compensation trust redemptions of \$123 million, largely offset by capital expenditures of \$33 million, investments in employee deferred compensation trusts of \$65 million and \$16 million cash paid for an acquisition. Cash used in investing activities for the year ended December 31, 2019, was \$102 million. This was primarily composed of capital expenditures of \$59 million and investments in employee deferred compensation plans of \$72 million, offset by employee deferred compensation trust redemptions of \$29 million.

Financing activities—Cash used in financing activities for the year ended December 31, 2020, was \$315 million. This included repurchases of \$159 million in common stock and \$156 million in dividends paid to stockholders. Cash used in financing activities for the year ended December 31, 2019, was \$423 million. This included repurchases of \$277 million in common stock and \$146 million in dividends paid to stockholders.

As of December 31, 2020, the Company is authorized to repurchase, from time to time, up to 9.9 million additional shares of the Company's common stock on the open market or in privately negotiated transactions, depending on market conditions. During the years ended December 31, 2020 and 2019, the Company repurchased approximately 2.5 million shares and 4.3 million shares of common stock on the open market for a total cost of \$138 million and \$250 million, respectively. Additional stock repurchases were made in connection with employee stock plans, whereby Company shares were tendered by employees for the payment of applicable statutory withholding taxes. During the years ended December 31, 2020 and 2019, such repurchases totaled approximately 0.4 million shares and 0.4 million shares at a cost of \$17 million and \$22 million, respectively. Repurchases of shares have been funded with cash generated from operations.

The Company's working capital at December 31, 2020, included \$574 million in cash and cash equivalents and \$714 million in accounts receivable, both of which will be a significant source of ongoing liquidity and financial resilience. The Company expects that internally generated cash will be sufficient to support the working capital needs of the Company, the Company's fixed payments, dividends, and other obligations on both a short-term and long-term basis.

We have limited visibility into future cash flows as the Company's revenues are dependent on macroeconomic conditions. As a result of continued economic disruptions, we have continued to control costs during the year. We have been focused on maintaining low travel and events costs, as well as managing headcount. This cost management, coupled with a talented and driven team that is backed by our industry-leading technology, positions us to fully participate in the economic recovery. In addition, the Company's variable direct costs related to its temporary and consultant staffing business will largely fluctuate in relation to its revenues.

In May 2020, the Company entered into a new \$100 million unsecured revolving credit facility (the "364-Day Credit Agreement"). Borrowings under the 364-Day Credit Agreement will bear interest in accordance with the terms of the borrowing, which typically will be calculated according to the LIBOR plus an applicable margin. The 364-Day Credit Agreement is subject to certain financial covenants and the Company was in compliance with these covenants as of December 31, 2020. There were no borrowings under the 364-Day Credit Agreement as of December 31, 2020.

On February 11, 2021, the Company announced a quarterly dividend of \$.38 per share to be paid to all shareholders of record on February 25, 2021. The dividend will be paid on March 15, 2021.

The Company's cash flows generated from operations are also the primary source for funding various contractual obligations. The table below summarizes the Company's major commitments as of December 31, 2020 (in thousands):

	Payments due by period										
Contractual Obligations		2021		22 and 023		024 and 2025	The	ereafter		Total	
Debt obligations	\$	252	\$	_	\$		\$	_	\$	252	
Operating lease obligations		78,303	12	2,061		73,582	2	28,727	3	02,673	
Purchase obligations		80,161	2	3,892		4,049		7,233	1	15,335	
Other liabilities		1,436		1,162		2,813	1	3,518		18,929	
Total	\$	160,152	\$14	7,115	\$	80,444	\$ 4	19,478	\$4.	37,189	

Debt obligations consist of promissory notes and related interest issued in connection with certain acquisitions and other payment obligations. Operating lease obligations consist of undiscounted minimum rental commitments for 2021 and thereafter under non-cancelable lease contracts executed as of December 31, 2020. Purchase obligations consist of purchase commitments primarily related to telecom service agreements, software subscriptions, and computer hardware and software maintenance agreements. Other liabilities consist of asset retirement and deferred compensation obligations.

Item 7A. Quantitative and Qualitative Disclosures About Market Risk

In March 2020, the World Health Organization announced that COVID-19 had become pandemic. The subsequent global stay-at-home orders resulted in significant travel restrictions and business closures. These actions have led to global economic disruptions. We are continuing to monitor the efforts to mitigate the spread of COVID-19, including uncertainty around the duration and extent of the stay-at-home orders and the effect on the Company's results of operations, financial condition, and liquidity. In light of the economic disruption, we face a greater degree of uncertainty than normal in making the judgments and estimates needed to apply the Company's significant accounting policies. As the situation continues to develop, we may make changes to these estimates and judgments over time, which could result in meaningful impacts to the Company's financial statements in future periods. Actual results and outcomes may differ from management's estimates and assumptions.

Because a portion of the Company's net revenues are derived from its operations outside the U.S. and are denominated in local currencies, the Company is exposed to the impact of foreign currency fluctuations. The Company's exposure to foreign currency exchange rates relates primarily to the Company's foreign subsidiaries. Exchange rates impact the U.S. dollar value of the Company's reported revenues, expenses, earnings, assets and liabilities.

For the year ended December 31, 2020, approximately 22% of the Company's revenues were generated outside of the United States. These operations transact business in their functional currency, which is the same as their local currency. As a result, fluctuations in the value of foreign currencies against the U.S. dollar, particularly the Canadian dollar, British pound, Euro, and Australian dollar have an impact on the Company's reported results. Under GAAP, revenues and expenses denominated in foreign currencies are translated into U.S. dollars at the monthly average exchange rates prevailing during the period. Consequently, as the value of the U.S. dollar changes relative to the currencies of the Company's non-U.S. markets, the Company's reported results vary.

During 2020, the U.S. dollar fluctuated and strengthened against the Canadian dollar and Australian dollar but weakened against the British pound and Euro, compared to one year ago. Currency exchange rates had the effect of decreasing reported service revenues by \$1.6 million, or less than 0.1%, in 2020 compared to prior year. The general fluctuation of the U.S. dollar also affected the reported level of expenses incurred in the Company's foreign operations. Because substantially all of the Company's foreign operations generated revenues and incurred expenses within the same country and currency, the effect of lower reported revenues is largely offset by the decrease in reported operating expenses. Reported net income was \$0.9 million, or 0.2%, lower in the year ended December 31, 2020, compared to prior year due to the effect of currency exchange rates.

For the one month ended January 31, 2021, the U.S. dollar has strengthened against the Euro, Canadian dollar, and Australian dollar and weakened against the British pound, since December 31, 2020. If currency exchange rates were to remain at January 2021 levels throughout 2021, the currency impact on the Company's full-year reported revenues and operating expenses would be nearly flat compared to full year 2020 results. Should current trends continue, the impact on reported net income would be immaterial.

Fluctuations in currency exchange rates impact the U.S. dollar amount of the Company's stockholders' equity. The assets and liabilities of the Company's non-U.S. subsidiaries are translated into U.S. dollars at the exchange rates in effect at period end. The resulting translation adjustments are recorded in stockholders' equity as a component of accumulated other comprehensive income. Although currency fluctuations impact the Company's reported results and shareholders' equity, such fluctuations generally do not affect cash flow or result in actual economic gains or losses. The Company generally has few cross-border transfers of funds, except for transfers to the U.S. for payment of intercompany loans, working capital loans made between the U.S. and the Company's foreign subsidiaries, and dividends from the Company's foreign subsidiaries.

ROBERT HALF INTERNATIONAL INC. CONSOLIDATED STATEMENTS OF FINANCIAL POSITION (in thousands, except share amounts)

	Decem	ber 31,
	2020	2019
ASSETS		
Cash and cash equivalents	\$ 574,426	\$ 270,478
Accounts receivable, net	714,163	832,797
Employee deferred compensation trust assets	406,634	398,442
Other current assets	147,515	127,132
Total current assets	1,842,738	1,628,849
Property and equipment, net	109,817	128,385
Right-of-use assets	262,688	241,029
Other intangible assets, net	5,594	1,752
Goodwill	223,055	210,364
Noncurrent deferred income taxes	113,532	101,029
Total assets	\$2,557,424	\$2,311,408
LIABILITIES		
Accounts payable and accrued expenses	\$ 130,770	\$ 123,841
Accrued payroll and benefit costs	397,877	322,404
Employee deferred compensation plan obligations	435,121	421,198
Income taxes payable	4,015	1,623
Notes payable, current	239	218
Current operating lease liabilities	78,604	71,408
Total current liabilities	1,046,626	940,692
Notes payable, less current portion	_	239
Noncurrent operating lease liabilities	223,869	201,961
Other liabilities	81,640	24,833
Total liabilities	1,352,135	1,167,725
Commitments and Contingencies (Note L)		
STOCKHOLDERS' EQUITY		
Preferred stock, \$0.001 par value; authorized 5,000,000 shares; none issued		
Common stock, \$0.001 par value; authorized 260,000,000 shares; issued and		
outstanding 113,127,501 and 115,120,404 shares	113	115
Additional paid-in capital	1,179,972	1,127,487
Accumulated other comprehensive income (loss)	(4,732)	(19,986)
Retained earnings	29,936	36,067
Total stockholders' equity	1,205,289	1,143,683
Total liabilities and stockholders' equity	\$2,557,424	\$2,311,408

The accompanying Notes to Consolidated Financial Statements are an integral part of these financial statements.

ROBERT HALF INTERNATIONAL INC. CONSOLIDATED STATEMENTS OF OPERATIONS

(in thousands, except per share amounts)

	Year Ended December 31,					1,
	_	2020	_	2019	_	2018
Service revenues	\$5	,109,000	\$6	,074,432	\$5	5,800,271
Costs of services	3	,096,389	3	,549,303	3	,389,259
Gross margin	2	,012,611	2	,525,129	2	2,411,012
Selling, general and administrative expenses	1	,666,041	1	,958,295	1	,810,601
(Income) loss from investments held in employee deferred compensation trusts (which is completely offset by related costs and expenses - Notes A & I)		(75,188)		(54,917)		11,486
Amortization of intangible assets		1,219		1,361		1,705
Interest income, net		(1,343)		(5,125)		(4,382)
Income before income taxes		421,882		625,515		591,602
Provision for income taxes		115,606		171,082		157,314
Net income	\$	306,276	\$	454,433	\$	434,288
Net income per share:						
Basic	\$	2.72	\$	3.93	\$	3.60
Diluted	\$	2.70	\$	3.90	\$	3.57
Shares:						
Basic		112,729		115,656		120,513
Diluted		113,318		116,411		121,602
Dividends declared per share	\$	1.36	\$	1.24	\$	1.12

The accompanying Notes to Consolidated Financial Statements are an integral part of these financial statements.

ROBERT HALF INTERNATIONAL INC. CONSOLIDATED STATEMENTS OF COMPREHENSIVE INCOME (LOSS) (in thousands)

	Year Ended December 31,				
	2020	2019	2018		
COMPREHENSIVE INCOME (LOSS):					
Net income	\$306,276	\$454,433	\$434,288		
Other comprehensive income (loss):					
Foreign currency translation adjustments, net of tax	18,973	(1,553)	(19,616)		
Foreign defined benefit plans, net of tax	(3,719)	(2,324)			
Total other comprehensive income (loss)	15,254	(3,877)	(19,616)		
Total comprehensive income (loss)	\$321,530	\$450,556	\$414,672		

ROBERT HALF INTERNATIONAL INC. CONSOLIDATED STATEMENTS OF STOCKHOLDERS' EQUITY (in thousands, except per share amounts)

	Comm	on Stock		Additional Paid-In	Accumulated Other Comprehensive	Retained	
	Shares	res Par Value		Capital	Income (Loss)	Earnings	Total
Balance at December 31, 2017	124,261	\$	124	\$ 1,064,601	\$ 3,507	\$ 37,033	\$ 1,105,265
Net income			_	_	_	434,288	434,288
Other comprehensive income (loss)			_	_	(19,616)	_	(19,616)
Dividends declared (\$1.12 per share)			_	(30,365)	_	(106,459)	(136,824)
Net issuances of restricted stock	666		1	(1)	_	_	_
Stock-based compensation			_	44,953	_	_	44,953
Repurchases of common stock	(5,849)		(6)			(364,862)	(364,868)
Balance at December 31, 2018	119,078	\$	119	\$ 1,079,188	\$ (16,109)	<u>\$</u>	\$ 1,063,198
Net income	_		_	_	_	454,433	454,433
Other comprehensive income (loss)			_	_	(3,877)	_	(3,877)
Dividends declared (\$1.24 per share)			_	_	_	(145,726)	(145,726)
Net issuances of restricted stock	647		1	(1)	_	_	
Stock-based compensation			_	48,300	_	_	48,300
Repurchases of common stock	(4,605)		(5)			(272,640)	(272,645)
Balance at December 31, 2019	115,120	\$	115	\$ 1,127,487	\$ (19,986)	\$ 36,067	\$ 1,143,683
Net income			_	_	_	306,276	306,276
Adoption of accounting pronouncement						(558)	(558)
Other comprehensive income (loss)			_	_	15,254	_	15,254
Dividends declared (\$1.36 per share)			_	_	_	(156,045)	(156,045)
Net issuances of restricted stock	879		1	(1)	_	_	_
Stock-based compensation			_	52,486	_	_	52,486
Repurchases of common stock	(2,871)		(3)			(155,804)	(155,807)
Balance at December 31, 2020	113,128	\$	113	\$ 1,179,972	\$ (4,732)	\$ 29,936	\$ 1,205,289

The accompanying Notes to Consolidated Financial Statements are an integral part of these financial statements.

ROBERT HALF INTERNATIONAL INC. CONSOLIDATED STATEMENTS OF CASH FLOWS (in thousands)

(iii thousands)	Year Ended December 31		
	2020	2019	2018
CASH FLOWS FROM OPERATING ACTIVITIES:			
Net income	\$ 306,276	\$ 454,433	\$ 434,288
Adjustments to reconcile net income to net cash provided by operating activities:			
Allowance for credit losses	4,200	9,868	11,914
Depreciation	62,281	64,264	64,244
Amortization of cloud computing implementation costs	18,399	3,624	_
Amortization of intangible assets	1,219	1,361	1,705
Realized and unrealized (gains) losses from investments held in employee deferred compensation trusts	(66,866)	(44,492)	22,343
Stock-based compensation	52,486	48,300	44,953
Deferred income taxes	(13,146)	(9,473)	(15,885)
Changes in operating assets and liabilities, net of effects of acquisitions:			
Accounts receivable	127,740	(48,461)	(86,217)
Capitalized cloud computing implementation costs	(33,178)	(30,338)	_
Accounts payable and accrued expenses	1,098	(9,204)	32,428
Accrued payroll and benefit costs	119,231	17,705	13,845
Employee deferred compensation plan obligations	13,923	87,670	21,099
Income taxes payable	182	(18,798)	28,900
Other assets and liabilities, net	2,683	(6,830)	(1,295)
Net cash flows provided by operating activities	596,528	519,629	572,322
CASH FLOWS FROM INVESTING ACTIVITIES:			
Capital expenditures	(22 277)	(50.464)	(42.494)
Investments in employee deferred compensation trusts	(33,377) (64,351)	(59,464) (71,432)	(42,484) (69,716)
Proceeds from employee deferred compensation trust redemptions	123,025	28,758	23,691
Payments for acquisitions, net of cash acquired	(15,836)	20,730	23,091
Net cash flows provided by (used in) investing activities		(102,138)	(88,509)
Net cash hows provided by (used iii) investing activities	9,401	(102,136)	(88,309)
CASH FLOWS FROM FINANCING ACTIVITIES:			
Repayment of notes payable	(218)	(200)	(183)
Repurchases of common stock	(159,172)	(277,535)	(353,509)
Dividends paid	(155,935)	(145,631)	(136,423)
Net cash flows used in financing activities	(315,325)	(423,366)	(490,115)
Effect of exchange rate fluctuations	13,284	(226)	(11,872)
Change in cash and cash equivalents	303,948	(6,101)	(18,174)
Cash and cash equivalents at beginning of period	270,478	276,579	294,753
Cash and cash equivalents at end of period	\$ 574,426	\$ 270,478	\$ 276,579
SUPPLEMENTAL DISCLOSURES OF CASH FLOW INFORMATION:			
Cash paid during the year for:			
Interest	\$ 577	\$ 232	\$ 233
Income taxes, net of refunds	\$ 128,321	\$ 191,522	\$ 137,147
Non-cash items:		<i>,-</i> -	, .
Stock repurchases awaiting settlement	\$ 3,104	\$ 6,469	\$ 11,359
Fund exchanges within employee deferred compensation trusts	\$ 208,055	\$ 41,648	\$ 79,300
	,		, 5 0 0

The accompanying Notes to Consolidated Financial Statements are an integral part of these financial statements.

NOTES TO CONSOLIDATED FINANCIAL STATEMENTS

Note A—Summary of Significant Accounting Policies

Nature of Operations. Robert Half International Inc. (the "Company") provides specialized staffing and risk consulting services through such divisions as Accountemps®, Robert Half® Finance & Accounting, OfficeTeam®, Robert Half® Technology, Robert Half® Management Resources, Robert Half® Legal, The Creative Group®, and Protiviti®. The Company, through its Accountemps, Robert Half Finance & Accounting, and Robert Half Management Resources divisions, is a specialized provider of contract, full-time, and senior-level project professionals in the fields of accounting and finance. OfficeTeam specializes in highly skilled contract administrative support professionals. Robert Half Technology provides project and full-time technology professionals. Robert Half Legal provides contract, project, and full-time staffing of lawyers, paralegals and legal support personnel. The Creative Group provides interactive, design, marketing, advertising and public relations professionals. Protiviti is a global consulting firm that helps companies solve problems in finance, technology, operations, data, analytics, governance, risk and internal audit. Revenues are predominantly derived from specialized staffing services. The Company operates in North America, South America, Europe, Asia and Australia. The Company is a Delaware corporation.

Basis of Presentation. The Consolidated Financial Statements ("Financial Statements") of the Company are prepared in conformity with accounting principles generally accepted in the United States of America ("GAAP") and the rules of the Securities and Exchange Commission ("SEC"). Certain reclassifications have been made to prior years' consolidated financial statements to conform to the current presentation.

Principles of Consolidation. The Financial Statements include the accounts of the Company and its subsidiaries, all of which are wholly owned. All intercompany balances and transactions have been eliminated in consolidation.

Use of Estimates. The preparation of financial statements in conformity with GAAP requires management to make estimates and assumptions that affect the reported amounts of assets and liabilities and disclosure of contingent assets and liabilities at the date of the financial statements and the reported amounts of revenues and expenses during the reporting period. Such estimates include allowances for uncollectible accounts receivable, variable consideration, workers' compensation losses, income and other taxes, and assumptions used in the Company's goodwill impairment assessment and in the valuation of stock grants subject to market conditions. Actual results and outcomes may differ from management's estimates and assumptions.

We are continuing to monitor the efforts to mitigate the spread of coronavirus ("COVID-19"), including uncertainty around the duration and extent of the stay-at-home orders and the effect on the Company's results of operations, financial condition, and liquidity. In light of the ongoing economic disruption, we continue to face a greater degree of uncertainty than normal in making the judgments and estimates needed to apply the Company's significant accounting policies. As the situation continues to develop, we may make changes to these estimates and judgments over time, which could result in meaningful impacts to the Company's financial statements in future periods. Actual results and outcomes may differ from management's estimates and assumptions.

Service Revenues. The Company derives its revenues from three segments: temporary and consultant staffing, permanent placement staffing, and risk consulting and internal audit services. Revenues are recognized when promised goods or services are delivered to customers, in an amount that reflects the consideration the Company expects to be entitled to in exchange for those goods or services. See Note C for further discussion of the revenue recognition accounting policy.

Costs of Services. Direct costs of temporary and consultant staffing consist of payroll, payroll taxes and benefit costs for the Company's engagement professionals, as well as reimbursable expenses. Direct costs of permanent placement staffing services consist of reimbursable expenses. Risk consulting and internal audit direct costs of services include professional staff payroll, payroll taxes and benefit costs, as well as reimbursable expenses.

Advertising Costs. The Company expenses all advertising costs as incurred. Advertising costs were \$37.2 million, \$54.3 million, and \$52.5 million for the years ended December 31, 2020, 2019 and 2018, respectively.

(Income) loss from investments held in employee deferred compensation trusts. The Company has changed its Consolidated Statements of Operations to separately present (income) loss from investments held in employee deferred compensation trusts. Under the Company's employee deferred compensation plans, employees direct the investment of their account balances, and the Company invests amounts held in the associated investment trusts consistent with these directions. As realized and unrealized investment gains and losses occur, the Company's deferred compensation obligation to employees changes accordingly. Changes in the Company's deferred compensation obligations remain in selling, general and administrative expenses or, in the case of risk consulting and internal audit services, costs of services. The value of the related investment trust assets also changes by an equal and offsetting amount, leaving no net cost to the Company. The Company's (income) loss from investments held in employee deferred compensation trusts consists primarily of unrealized and realized gains and losses and dividend income from trust investments. Such amounts were previously presented as a component of selling, general and administrative expenses, or, in the case of risk consulting and internal audit services, costs of services. Reclassifications have been made to prior year's consolidated financial statements to conform to the current presentation.

The following table presents the Company's (income) loss from investments held in employee deferred compensation trusts (in thousands):

	Year Ended December 31,						
		2020	2019			2018	
Dividend income	\$	(8,322)	\$	(10,425)	\$	(10,857)	
Realized and unrealized (gains) losses		(66,866)		(44,492)		22,343	
	\$	(75,188)	\$	(54,917)	\$	11,486	

Comprehensive Income (Loss). Comprehensive income (loss) includes net income and certain other items that are recorded directly to stockholders' equity. The Company's only sources of other comprehensive income (loss) are foreign currency translation and foreign defined benefit plan adjustments.

Cash and Cash Equivalents. The Company considers all highly liquid investments with a maturity at the date of purchase of three months or less as cash equivalents. This includes money market funds that meet the requirements to be treated as cash equivalents. However, money market funds held in investment trusts that are being used as investments to satisfy the Company's obligations under its employee deferred compensation plans are treated as investments and are included in employee deferred compensation trust assets on the Consolidated Statements of Financial Position.

Fair Value of Financial Instruments. Assets and liabilities recorded at fair value are measured and classified in accordance with a three-tier fair value hierarchy based on the observability of the inputs available in the market to measure fair value, summarized as follows:

- Level 1: observable inputs for identical assets or liabilities, such as quoted prices in active markets
- Level 2: inputs other than the quoted prices in active markets that are observable either directly or indirectly
- Level 3: unobservable inputs in which there is little or no market data, which requires management's best estimates and assumptions that market participants would use in pricing the asset or liability

The carrying value of cash and cash equivalents, accounts receivable, accounts payable and accrued expenses, approximates fair value because of their short-term nature. The Company holds mutual funds and money market funds to satisfy its obligations under its employee deferred compensation plans, which are carried at fair value based on quoted market prices in active markets for identical assets (level 1).

The following table sets forth the composition of the underlying assets which comprise the Company's deferred compensation trust assets (in thousands):

	Fair Value Measurements Using								
	Balance at December 31, 2020		N Ide	uoted Prices in Active Markets for entical Assets (Level 1)	Significant Other Observable Inputs (Level 2)	Significant Unobservable Inputs (Level 3)			
Assets									
Money market funds	\$	69,681	\$	69,681	_				
Mutual funds - bond		27,282		27,282	_				
Mutual funds - stock		234,667		234,667					
Mutual funds - blend		75,004		75,004	<u> </u>				
	\$	406,634	\$	406,634					
			Fa	air Value Meas	urements Using				
		Balance at cember 31, 2019	Qı M Ide	air Value Meas uoted Prices in Active Markets for entical Assets (Level 1)	Significant Other Observable Inputs (Level 2)	Significant Unobservable Inputs (Level 3)			
Assets		cember 31,	Qı M Ide	uoted Prices in Active Markets for entical Assets	Significant Other Observable Inputs	Unobservable Inputs			
Assets Money market funds		cember 31,	Qı M Ide	uoted Prices in Active Markets for entical Assets	Significant Other Observable Inputs	Unobservable Inputs			
	De	cember 31, 2019	Qu M Ide	in Active In Active Inrkets for Intical Assets (Level 1)	Significant Other Observable Inputs	Unobservable Inputs			
Money market funds	De	2019 141,295	Qu M Ide	uoted Prices in Active Markets for intical Assets (Level 1)	Significant Other Observable Inputs	Unobservable Inputs			
Money market funds Mutual funds - bond	De	141,295 28,451	Qu M Ide	uoted Prices in Active Markets for ntical Assets (Level 1) 141,295 28,451	Significant Other Observable Inputs	Unobservable Inputs			

Certain items such as goodwill and other intangible assets are recognized or disclosed at fair value on a non-recurring basis. The Company determines the fair value of these items using level 3 inputs. There are inherent limitations when estimating the fair value of financial instruments, and the fair values reported are not necessarily indicative of the amounts that would be realized in current market transactions.

Allowance for Credit Losses. The Company is exposed to credit losses resulting from the inability of its customers to make required payments. The Company establishes an allowance for these potential credit losses based on its review of customers' credit profiles, historical loss statistics, prepayments, recoveries, current business conditions and macro-economic trends. The Company considers risk characteristics of trade receivables based on asset type, size, term, and geographical locations to evaluate trade receivables on a collective basis. The Company applies credit loss estimates to these pooled receivables to determine expected credit losses.

The following table sets forth the activity in the allowance for credit losses from December 31, 2019, through December 31, 2020 (in thousands):

	owance for edit Losses
Balance as of December 31, 2019	\$ 22,885
Adoption of accounting pronouncement	558
Balance as of January 1, 2020	\$ 23,443
Charges to expense	4,200
Deductions	(7,906)
Other, including translation adjustments	(120)
Balance as of December 31, 2020	\$ 19,617

Property and Equipment. Property and equipment are recorded at cost. Depreciation is computed using the straight-line method over the following useful lives:

Computer hardware	2 to 3 years
Computer software	2 to 3 years
Furniture and equipment	3 to 5 years
Leasehold improvements	Term of lease

Internal-use Software. The Company capitalizes direct costs incurred in the development of internal-use software. Cloud computing implementation costs incurred in hosting arrangements are capitalized and reported as a component of other assets. All other internal-use software development costs are capitalized and reported as a component of computer software within property and equipment on the Consolidated Statements of Financial Position. Capitalized internal-use software development costs were \$40.6 million, \$35.6 million, and \$3.3 million for the years ended December 31, 2020, 2019 and 2018, respectively.

Leases. The Company determines if a contractual arrangement is a lease at inception. Operating leases are included in operating lease right-of-use ("ROU") assets, current operating lease liabilities, and noncurrent operating lease liabilities on the Company's Consolidated Statements of Financial Position. The Company does not currently have finance leases.

ROU assets represent the Company's right to use an underlying asset for the lease term and lease liabilities represent the Company's obligation to make lease payments arising from the lease. Operating lease ROU assets and liabilities are recognized at the commencement date of the lease based on the present value of lease payments over the lease term. The lease payments included in the present value are fixed lease payments and index-based variable lease payments. As most of the Company's leases do not provide an implicit rate, the Company estimates its collateralized incremental borrowing rate, based on information available at the commencement date, in determining the present value of lease payments. The Company applies the portfolio approach in applying discount rates to its classes of leases. The operating lease ROU assets include any payments made before the commencement date and exclude lease incentives. Lease expense for lease payments is recognized on a straight-line basis over the lease term. The Company does not currently have subleases. The Company does not currently have residual value guarantees or restrictive covenants in its leases. The Company has contracts with lease and non-lease components, which are accounted for on a combined basis.

Goodwill and Intangible Assets. Goodwill and intangible assets primarily consist of the cost of acquired companies in excess of the fair market value of their net tangible assets at the date of acquisition. Identifiable intangible assets are amortized over their useful lives, typically ranging from two to five years. Goodwill is not amortized, but is tested at least annually for impairment. The Company completed its annual goodwill impairment assessment as of June 30 in each of the years ended December 31, 2020, 2019, and 2018, and determined that no adjustment to the carrying value of goodwill was required. There were no events or changes in circumstances during the six months ended December 31, 2020, that caused the Company to perform an interim impairment assessment.

Income Taxes. The Company's operations are subject to U.S. federal, state and local, and foreign income taxes. In establishing its deferred income tax assets and liabilities and its provision for income taxes, the Company makes judgments and interpretations based on the enacted tax laws that are applicable to its operations in various jurisdictions. Deferred tax assets and liabilities are measured and recorded using current enacted tax rates, which the Company expects will apply to taxable income in the years in which those temporary differences are recovered or settled. The likelihood of a material change in the Company's expected realization of its deferred tax assets is dependent on future taxable income and the effectiveness of its tax planning strategies in the various relevant jurisdictions.

The Company also evaluates the need for valuation allowances to reduce the deferred tax assets to realizable amounts. Management evaluates all positive and negative evidence and uses judgment regarding past and future events, including operating results, to help determine when it is more likely than not that all or some portion of the deferred tax assets may not be realized. When appropriate, a valuation allowance is recorded against deferred tax assets to offset future tax benefits that may not be realized. Valuation allowances of \$24.1 million and \$21.6 million were recorded as of December 31, 2020 and 2019, respectively. The valuation allowances recorded related primarily to net operating losses in certain foreign operations. If such losses are ultimately utilized to offset future segment income, the Company will recognize a tax benefit up to the full amount of the valuation reserve.

Workers' Compensation. Except for states which require participation in state-operated insurance funds, the Company retains the economic burden for the first \$0.5 million per occurrence in workers' compensation claims. Workers' compensation includes the ongoing medical and indemnity costs for claims filed, which may be paid over numerous years following the date of injury. Claims in excess of \$0.5 million are insured. Workers' compensation expense includes the insurance premiums for claims in excess of \$0.5 million, claims administration fees charged by the Company's workers' compensation administrator, premiums paid to state-operated insurance funds, and an estimate for the Company's liability for Incurred But Not Reported ("IBNR") claims and for the ongoing development of existing claims.

The reserves for IBNR claims and for the ongoing development of existing claims in each reporting period includes estimates. The Company has established reserves for workers' compensation claims using loss development rates which are estimated using periodic third party actuarial valuations based upon historical loss statistics which include the Company's historical frequency and severity of workers' compensation claims, and an estimate of future cost trends. While management believes that its assumptions and estimates are appropriate, significant differences in actual experience or significant changes in assumptions may materially affect the Company's future results.

Foreign Currency Translation. The reporting currency of the Company and its subsidiaries is the U.S. dollar. The functional currency of the Company's foreign subsidiaries is their local currency. The results of operations of the Company's foreign subsidiaries are translated at the monthly average exchange rates prevailing during the period. The financial position of the Company's foreign subsidiaries is translated at the current exchange rates at the end of the period, and the related translation adjustments are recorded as a component of accumulated other comprehensive income (loss) within Stockholders' Equity. Gains and losses resulting from foreign currency transactions are included as a component of selling, general and administrative expenses in the Consolidated Statements of Operations, and have not been material for all periods presented.

Stock-based Compensation. Under various stock plans, officers, employees and outside directors have received or may receive grants of restricted stock, stock units, stock appreciation rights or options to purchase common stock.

The Company recognizes compensation expense equal to the grant-date fair value for all stock-based payment awards that are expected to vest. This expense is recorded on a straight-line basis over the requisite service period of the entire award, unless the awards are subject to performance conditions, in which case the Company recognizes compensation expense over the requisite service period of each separate vesting tranche. The Company determines the grant-date fair value of its restricted stock and stock unit awards using the fair market value of its stock on the grant date, unless the awards are subject to market conditions, in which case the Company utilizes a binomial-lattice model (i.e., Monte Carlo simulation model). The Monte Carlo simulation model utilizes multiple input variables to determine the stock-based compensation expense.

No stock appreciation rights have been granted under the Company's existing stock plans. The Company has not granted any options to purchase common stock since 2006.

Note B—New Accounting Pronouncements

Recently Adopted Accounting Pronouncements

Current Expected Credit Losses Model. In June 2016, the Financial Accounting Standards Board ("FASB") issued authoritative guidance amending how entities will measure credit losses for most financial assets and certain other instruments that are not measured at fair value through net income. The guidance requires the application of a current expected credit loss model, which is a new impairment model based on expected losses. The new guidance was effective for interim and annual reporting periods beginning after December 15, 2019. The Company adopted the new guidance prospectively as of January 1, 2020, and the impact of adoption was not material to its financial statements.

Simplifying the Test for Goodwill Impairment. In January 2017, the FASB issued authoritative guidance to simplify the goodwill impairment testing process. The new standard eliminates Step 2 of the goodwill impairment test. If a company determines in Step 1 of the goodwill impairment test that the carrying value of goodwill is greater than the fair value, an impairment in that amount should be recorded to the income statement, rather than proceeding to Step 2. The new guidance was effective for the Company for fiscal years beginning after December 15, 2019, although early adoption was permitted. The Company adopted the new guidance prospectively as of January 1, 2020, and the impact of adoption was not material to its financial statements.

Reference Rate Reform. In March 2020, the FASB issued ASU 2020-04, "Reference Rate Reform (Topic 848): Facilitation of the Effects of Reference Rate Reform on Financial Reporting." The amendments provide optional guidance for a limited time to ease the potential burden in accounting for reference rate reform. The new guidance provides optional expedients and exceptions for applying U.S. GAAP to contracts, hedging relationships and other transactions affected by reference rate reform if certain criteria are met. The amendments apply only to contracts and hedging relationships that reference London Interbank Offered Rate ("LIBOR") or another reference rate expected to be discontinued due to reference rate reform. These amendments are effective immediately and may be applied prospectively to contract modifications made and hedging relationships entered into or evaluated on or before December 31, 2022. The application of this guidance did not have a material impact on the Company's financial statements.

Recently Issued Accounting Pronouncements Not Yet Adopted

None

Note C—Revenue Recognition

The Company derives its revenues from three segments: temporary and consultant staffing, permanent placement staffing, and risk consulting and internal audit services. Revenues are recognized when promised goods or services are delivered to customers, in an amount that reflects the consideration the Company expects to be entitled to in exchange for those goods or services. Service revenues as presented on the Consolidated Statements of Operations represent services rendered to customers less variable consideration, such as sales adjustments and allowances. Reimbursements, including those related to travel and out-of-pocket expenses, are also included in service revenues, and equivalent amounts of reimbursable expenses are included in costs of services.

Temporary and consultant staffing revenues. Temporary and consultant staffing revenues from contracts with customers are recognized in the amount to which the Company has a right to invoice, when the services are rendered by the Company's engagement professionals. The substantial majority of engagement professionals placed on assignment by the Company are the Company's legal employees while they are working on assignments. The Company pays all related costs of employment, including workers' compensation insurance, state and federal unemployment taxes, social security and certain fringe benefits. The Company assumes the risk of acceptability of its employees to its customers.

The Company records temporary and consultant staffing revenue on a gross basis as a principal versus on a net basis as an agent in the presentation of revenues and expenses. The Company has concluded that gross reporting is appropriate because the Company (i) has the risk of identifying and hiring qualified employees, (ii) has the discretion to select the employees and establish their price and duties and (iii) bears the risk for services that are not fully paid for by customers. Fees paid to Time Management or Vendor Management service providers selected by clients are recorded as a reduction of revenues, as the Company is not the primary obligor with respect to those services.

Permanent placement staffing revenues. Permanent placement staffing revenues from contracts with customers are primarily recognized when employment candidates accept offers of permanent employment. The Company has a substantial history of estimating the financial impact of permanent placement candidates who do not remain with its clients through the 90-day guarantee period. These amounts are established based primarily on historical data and are recorded as contract liabilities. Fees to clients are generally calculated as a percentage of the new employee's annual compensation. No fees for permanent placement services are charged to employment candidates.

Risk consulting and internal audit services revenues. Risk consulting and internal audit services are generally provided on a time-and-material basis or fixed-fee basis. Revenues earned under time-and-material arrangements and fixed-fee arrangements are recognized using a proportional performance method. Revenue is measured using cost incurred relative to total estimated cost for the engagement to measure progress towards satisfying the Company's performance obligations. Cost incurred represents work performed and thereby best depicts the transfer of control to the customer. Risk consulting and internal audit services generally contain one or more performance obligation(s) which are satisfied over a period of time. Revenues are recognized over time as the performance obligations are satisfied, because the services provided do not have any alternative use to the Company, and contracts generally include language giving the Company an enforceable right to payment for services provided to date.

The Company periodically evaluates the need to provide for any losses on these projects, and losses are recognized when it is probable that a loss will be incurred.

The following table presents the Company's revenues disaggregated by line of business (in thousands):

	Year Ended December 31,			
	2020	2019	2018	
Accountemps	\$1,558,024	\$1,985,221	\$1,941,544	
OfficeTeam	764,947	1,040,755	1,065,427	
Robert Half Technology	695,418	765,831	717,166	
Robert Half Management Resources	698,942	792,757	738,810	
Elimination of intersegment revenues (a)	(239,996)	(172,439)	(132,381)	
Temporary and consultant staffing	3,477,335	4,412,125	4,330,566	
Permanent placement staffing	370,109	533,432	511,989	
Risk consulting and internal audit services	1,261,556	1,128,875	957,716	
Service revenues	\$5,109,000	\$6,074,432	\$5,800,271	

(a) Service revenues for *Accountemps, OfficeTeam, Robert Half Technology* and *Robert Half Management Resources* include intersegment revenues, which represent revenues from services provided to the Company's risk consulting and internal audit services segment in connection with the Company's blended business solutions. Intersegment revenues for each line of business are aggregated and then eliminated as a single line.

Payment terms in the Company's contracts vary by the type and location of the Company's customer and the services offered. The term between invoicing and when payment is due is not significant.

Contracts with multiple performance obligations are recognized as performance obligations are delivered, and contract value is allocated based on relative stand-alone selling values of the services and products in the arrangement. As of December 31, 2020, aggregate transaction price allocated to the performance obligations that were unsatisfied for contracts with an expected duration of greater than one year was \$134.9 million. Of this amount, \$123.6 million is expected to be recognized within the next twelve months. As of December 31, 2019, aggregate transaction price allocated to the performance obligations that were unsatisfied for contracts with an expected duration of greater than one year was \$81.7 million.

Contract liabilities are recorded when cash payments are received or due in advance of performance and are reflected in accounts payable and accrued expenses on the Consolidated Statements of Financial Position. The following table sets forth the activity in contract liabilities from January 1, 2018 through December 31, 2020 (in thousands):

	(Contract
	I	Liabilities
Balance as of January 1, 2018	\$	9,003
Payments in advance of satisfaction of performance obligations		12,170
Revenue recognized		(10,542)
Other, including translation adjustments		2,366
Balance as of December 31, 2018	\$	12,997
Payments in advance of satisfaction of performance obligations		13,030
Revenue recognized		(12,072)
Other, including translation adjustments		(1,007)
Balance as of December 31, 2019	\$	12,948
Payments in advance of satisfaction of performance obligations		25,614
Revenue recognized		(20,687)
Other, including translation adjustments		377
Balance as of December 31, 2020	\$	18,252

Note D—Other Current Assets

Other current assets consisted of the following (in thousands):

	December 31,	
	2020	2019
Prepaid expenses	\$ 97,674	\$ 84,364
Other	49,841	42,768
Other current assets	\$147,515	\$127,132

Note E—Property and Equipment, Net

Property and equipment consisted of the following (in thousands):

	December 31,	
	2020	2019
Computer hardware	\$159,180	\$164,547
Computer software	250,585	291,681
Furniture and equipment	91,112	88,136
Leasehold improvements	164,807	150,644
Property and equipment, cost	665,684	695,008
Accumulated depreciation	(555,867)	(566,623)
Property and equipment, net	\$109,817	\$128,385

Note F—Leases

The Company has operating leases for corporate and field offices, and certain equipment. The Company's leases have remaining lease terms of 1 month to 9 years, some of which include options to extend the leases for up to 10 years, and some of which include options to terminate the leases within 1 year. Operating lease expense was \$81.5 million and \$77.7 million for the years ended December 31, 2020, and 2019, respectively. Rental expense, primarily for offices premises, was \$89.4 million for the year ended December 31, 2018.

Supplemental cash flow information related to leases consisted of the following (in thousands):

	7	ear Ended	Decen	ecember 31,		
	:	2020		2019		
Cash paid for operating lease liabilities	\$	84,569	\$	78,152		
Right-of-use assets obtained in exchange for new operating lease liabilities		37,786		32,170		
Supplemental balance sheet information related to leases consisted of the following:						
		Decen	iber 3	1,		
		2020		2019		
Weighted average remaining lease term for operating leases		4.5 years		4.8 years		
Weighted average discount rate for operating leases		2.6%		3.0%		
Future minimum lease payments under non-cancellable leases as of December 31, 2020, 2021			`	ousands): 84,849		
2022				71,119		
2023				59,211		
2024				47,478		
2025				29,173		
Thereafter				29,440		
Less: Imputed interest				(18,797)		
Present value of operating lease liabilities (a)			\$	302,473		

(a) Includes current portion of \$78.6 million for operating leases.

As of December 31, 2020, the Company had no material future minimum lease obligations that had not yet commenced.

Note G-Goodwill

The following table sets forth the activity in goodwill from December 31, 2018, through December 31, 2020 (in thousands):

	Goodwill				
	Temporary and consultant staffing	Permanent placement staffing	Risk consulting and internal audit services	Total	
Balance as of December 31, 2018	\$134,067	\$ 26,058	\$ 49,833	\$209,958	
Foreign currency translation adjustments	143	39	224	406	
Balance as of December 31, 2019	\$134,210	\$ 26,097	\$ 50,057	\$210,364	
Acquisitions (a)	_	_	12,199	12,199	
Foreign currency translation adjustments	301	83	108	492	
Balance as of December 31, 2020	\$134,511	\$ 26,180	\$ 62,364	\$223,055	

⁽a) In December 2020 the Company, through its wholly owned subsidiary Protiviti, acquired Identropy, Inc., an independent security consulting firm specializing in advisory, implementation and managed services for identity, access management and access governance solutions. As part of the acquisition, the Company recorded goodwill of \$12.2 million within its risk consulting and internal audit services segment.

Note H-Accrued Payroll and Benefit Costs

Accrued payroll and benefit costs consisted of the following (in thousands):

	December 31,	
	2020	2019
Payroll and benefits	311,169	280,918
Payroll taxes	67,712	21,831
Workers' compensation	18,996	19,655
Accrued payroll and benefit costs	\$397,877	\$322,404

The Company, under the Coronavirus Aid, Relief, and Economic Security (CARES) Act, deferred paying \$102.2 million of applicable payroll taxes as of December 31, 2020, of which \$51.1 million is expected to be paid during the next 12 months and is included in accrued payroll and benefit costs and the remaining \$51.1 million is included in other liabilities on the Consolidated Statements of Financial Position.

Note I—Employee Deferred Compensation Plan Obligations

The Company provides various qualified defined contribution 401(k) plans covering eligible employees. The plans offer a savings feature with the Company matching employee contributions. Assets of this plan are held by an independent trustee for the sole benefit of participating employees. Nonqualified plans are provided for employees not eligible for the qualified plans. These plans include provisions for salary deferrals and Company matching and discretionary contributions. The asset value of the nonqualified plans was \$406.6 million and \$398.4 million as of December 31, 2020 and 2019, respectively. The Company holds these assets to satisfy the Company's liabilities under its employee deferred compensation plans.

The liability value for the nonqualified plans was \$435.1 million and \$421.2 million as of December 31, 2020 and 2019, respectively.

Deferred compensation plan and other benefits related to the Company's executive chairman was \$91.8 million as of December 31, 2019, and was included in the liability value for the nonqualified plans. The Company paid out the full balance of this plan during the year ended December 31, 2020.

The following table presents the Company's compensation expense related to its qualified defined contribution plans and nonqualified plans (in thousands):

	Year Ended December 31,				,	
		2020		2019		2018
Contribution expense	\$	42,092	\$	26,122	\$	24,184
Employee deferred compensation expense (income) related to changes in the fair value of trust assets		75,188		54,917		(11,486)
	\$	117,280	\$	81,039	\$	12,698

The Company has statutory defined contribution plans and defined benefit plans outside the U.S., which are not material.

Note J-Notes Payable

The Company has a promissory note payable with a balance of \$0.2 million at December 31, 2020, and \$0.5 million at December 31, 2019, which bears interest at a fixed interest rate of 9.0% per annum and will mature in October 2021.

The Company has an uncommitted letter of credit facility (the "facility") of up to \$35.0 million, which is available to cover the issuance of debt support standby letters of credit. The Company had used \$17.0 million in debt support standby letters of credit as of December 31, 2020, and \$16.8 million as of December 31, 2019. Of the debt support standby letters of credit outstanding, \$16.8 million as of December 31, 2020, and \$16.3 million as of December 31, 2019, satisfies workers' compensation insurer's collateral requirements. There is a service fee of 1.5% on the used portion of the facility. The facility is subject to certain financial covenants and expires on August 31, 2021. The Company was in compliance with these covenants as of December 31, 2020. The Company intends to renew this facility prior to its August 31, 2021 expiration.

In May 2020 the Company entered into a new \$100 million unsecured revolving credit facility (the "364-Day Credit Agreement"). Borrowings under the 364-Day Credit Agreement will bear interest in accordance with the terms of the borrowing, which typically will be calculated according to the LIBOR plus an applicable margin. The 364-Day Credit Agreement is subject to certain financial covenants and the Company was in compliance with these covenants as of December 31, 2020. There were no borrowings under the 364-Day Credit Agreement as of December 31, 2020.

Note K-Income Taxes

The provision for income taxes for the years ended December 31, 2020, 2019 and 2018, consisted of the following (in thousands):

	Year Ended December 31,			
	2020	2019	2018	
Current:				
Federal	\$ 79,926	\$107,699	\$ 99,830	
State	27,401	39,028	38,356	
Foreign	20,018	33,227	35,007	
Deferred:				
Federal and state	(9,089)	(9,959)	(15,849)	
Foreign	(2,650)	1,087	(30)	
	\$115,606	\$171,082	\$157,314	

Income before the provision for income taxes for the years ended December 31, 2020, 2019 and 2018, consisted of the following (in thousands):

	Year Ended December 31,			
	2020	2019	2018	
Domestic	\$378,876	\$545,695	\$485,489	
Foreign	43,006	79,820	106,113	
	\$421,882	\$625,515	\$591,602	

The income taxes shown above varied from the statutory federal income tax rates for these periods as follows:

_	Year Ended December 31,		
	2020	2019	2018
Federal U.S. income tax rate	21.0%	21.0%	21.0%
State income taxes, net of federal tax benefit	4.9	4.9	4.7
Permanent book/tax differences	0.3	0.5	0.2
Compensation book/tax differences	1.3	0.6	0.4
Non-U.S. income taxed at different rates, net of foreign tax credits	1.7	2.1	2.0
Federal tax credits	(1.5)	(1.4)	(1.7)
Tax impact of uncertain tax positions	0.1	0.2	0.8
Tax effects of TCJA		_	0.4
Other, net	(0.4)	(0.5)	(1.2)
Effective tax rate	27.4%	27.4%	26.6%

The deferred portion of the tax (benefit) provision consisted of the following (in thousands):

	Year Ended December 31,		
	2020	2019	2018
Accrued expenses, deducted for tax when paid	\$ (19,115)	\$ (17,797)	\$ (21,884)
Capitalized costs for books, deducted for tax	1,904	3,246	(4,832)
Depreciation	6,732	3,526	10,071
Other, net	(1,260)	2,153	766
	\$ (11,739)	\$ (8,872)	\$ (15,879)

The components of the deferred income tax amounts at December 31, 2020 and 2019, were as follows (in thousands):

	December		
	2020	2019	
Deferred Income Tax Assets			
Employee deferred compensation and other benefit obligations	\$102,478	\$105,096	
Deferred Payroll Taxes (CARES Act)	27,086	_	
Credits and net operating loss carryforwards	30,651	25,130	
Stock-based compensation	3,637	7,805	
Allowance for credit losses	5,272	7,944	
Workers' compensation	3,774	3,929	
Operating lease liabilities	59,249	51,932	
Other	13,361	10,256	
Total deferred income tax assets	245,508	212,092	
Deferred Income Tax Liabilities			
Amortization of intangible assets	(24,163)	(22,009)	
Property and equipment basis differences	(25,555)	(16,981)	
Right-of-use assets	(49,833)	(44,448)	
Other	(8,922)	(7,278)	
Total deferred income tax liabilities	(108,473)	(90,716)	
Valuation allowance	(24,132)	(21,618)	
Total deferred income tax assets, net	\$112,903	\$ 99,758	

Credits and net operating loss carryforwards primarily include tax-effected net operating losses in foreign countries of \$27.6 million that expire in 2021 and later; and California enterprise zone tax credits of \$2.2 million that expire in 2023. Of the \$2.2 million of California enterprise zone tax credits, the Company expects that it will utilize \$0.7 million of these credits prior to expiration. Valuation allowances of \$22.6 million have been maintained against net operating loss carryforwards and other deferred items in foreign countries. In addition, a valuation allowance of \$1.5 million has been maintained against California enterprise zone tax credits.

As of December 31, 2020, the Company's consolidated financial statements provide for any related U.S. tax liability on earnings of foreign subsidiaries that may be repatriated.

The following table reconciles the total amounts of gross unrecognized tax benefits from January 1, 2018 to December 31, 2020 (in thousands):

December 31,					
2020			2019	2018	
\$	9,354	\$	8,418	\$	2,886
	220				3,259
			(760)		(8)
	1,678		1,703		2,284
			(4)		
	(1,467)		(3)		(3)
\$	9,785	\$	9,354	\$	8,418
	\$	2020 \$ 9,354 220 — 1,678 — (1,467)	2020 \$ 9,354 \$ 220 — 1,678 — (1,467)	2020 2019 \$ 9,354 \$ 8,418 220 — — (760) 1,678 1,703 — (4) (1,467) (3)	2020 2019 \$ 9,354 \$ 8,418 220 — — (760) 1,678 1,703 — (4) (1,467) (3)

The total amount of unrecognized tax benefits that, if recognized, would impact the effective tax rate is \$9.8 million, \$9.3 million and \$8.3 million or the years ended December 31, 2020, 2019 and 2018, respectively.

The Company's continuing practice is to recognize interest and penalties related to income tax matters in income tax expense. The total amount of interest and penalties accrued as of December 31, 2020 was \$0.5 million, including less than \$0.1 million increase recorded in income tax expense during the year. The total amount of interest and penalties accrued as of December 31, 2019 was \$0.5 million, including a \$0.2 million increase recorded in income tax expense during the year. The total amount of interest and penalties accrued as of December 31, 2018, was \$0.3 million.

The Company does not believe it is reasonably possible that the settlement of tax uncertainties will occur within the next twelve months.

The Company's major income tax jurisdictions are the United States, Australia, Belgium, Canada, France, Germany and the United Kingdom. For U.S. federal income tax, the Company remains subject to examination for 2017 and subsequent years. For major U.S. states, with few exceptions, the Company remains subject to examination for 2016 and subsequent years. Generally, for foreign countries, the Company remains subject to examination for 2013 and subsequent years.

Note L—Commitments and Contingencies

On March 23, 2015, Plaintiff Jessica Gentry, on her own behalf and on behalf of a putative class of allegedly similarly situated individuals, filed a complaint against the Company in the Superior Court of California, San Francisco County, which was subsequently amended on October 23, 2015. The complaint alleges that a putative class of current and former employees of the Company working in California since March 13, 2010 were denied compensation for the time they spent interviewing "for temporary and permanent employment opportunities" as well as performing activities related to the interview process. Gentry seeks recovery on her own behalf and on behalf of the putative class in an unspecified amount for this allegedly unpaid compensation. Gentry also seeks recovery of an unspecified amount for the alleged failure of the Company to provide her and the putative class with accurate wage statements. Gentry also seeks an unspecified amount of other damages, attorneys' fees, and statutory penalties, including penalties for allegedly not paying all wages due upon separation to former employees and statutory penalties on behalf of herself and other allegedly "aggrieved employees" as defined by California's Labor Code Private Attorney General Act ("PAGA"). On January 4, 2016, the Court denied a motion by the Company to compel all of Gentry's claims, except the PAGA claim, to individual arbitration. At this stage of the litigation, it is not feasible to predict the outcome of or a range of loss, should a loss occur, from this proceeding and, accordingly, no amounts have been provided in the Company's Financial Statements. The Company believes it has meritorious defenses to the allegations and the Company intends to continue to vigorously defend against the litigation.

On April 6, 2018, Plaintiff Shari Dorff, on her own behalf and on behalf of a putative class of allegedly similarly situated individuals, filed a complaint against the Company in the Superior Court of California, County of Los Angeles. In addition to certain claims individual to Plaintiff Dorff, the complaint alleges that salaried recruiters based in California have been misclassified as exempt employees and seeks an unspecified amount for: unpaid wages resulting from such alleged misclassification; alleged failure to provide a reasonable opportunity to take meal periods and rest breaks; alleged failure to pay wages on a timely basis both during employment and upon separation; alleged failure to comply with California requirements regarding wage statements and record-keeping; and alleged improper denial of expense reimbursement. Plaintiff Dorff also seeks an unspecified amount of other damages, attorneys' fees, and penalties, including but not limited to statutory penalties on behalf of herself and other allegedly "aggrieved employees" as defined by PAGA. At this stage of the litigation, it is not feasible to predict the outcome of or a range of loss, should a loss occur, from this proceeding and, accordingly, no amounts have been provided in the Company's Financial Statements. The Company believes it has meritorious defenses to the allegations and the Company intends to continue to vigorously defend against the litigation.

The Company is involved in a number of other lawsuits arising in the ordinary course of business. While management does not expect any of these other matters to have a material adverse effect on the Company's results of operations, financial position or cash flows, litigation is subject to certain inherent uncertainties.

Legal costs associated with the resolution of claims, lawsuits and other contingencies are expensed as incurred.

Note M—Stockholders' Equity

Stock Repurchase Program. As of December 31, 2020, the Company is authorized to repurchase, from time to time, up to 9.9 million additional shares of the Company's common stock on the open market or in privately negotiated transactions, depending on market conditions. The number and the cost of common stock shares repurchased during the years ended December 31, 2020, 2019 and 2018, are reflected in the following table (in thousands):

	Teal Elided December				
	2020	2019	2018		
Common stock repurchased (in shares)	2,505	4,253	5,614		
Common stock repurchased	\$138,408	\$250,154	\$351,194		

Additional stock repurchases were made in connection with employee stock plans, whereby Company shares were tendered by employees for the payment of applicable statutory withholding taxes. The number and the cost of employee stock plan repurchases made during the years ended December 31, 2020, 2019 and 2018, are reflected in the following table (in thousands):

	Year	ber 31,	
	2020	2019	2018
Repurchases related to employee stock plans (in shares)	366	352	235
Repurchases related to employee stock plans	\$ 17,399	\$ 22,491	\$ 13,674

The repurchased shares are held in treasury and are presented as if constructively retired. Treasury stock is accounted for using the cost method. Treasury stock activity for each of the three years ended December 31, 2020, 2019 and 2018 (consisting of purchase of shares for the treasury) is presented in the Consolidated Statements of Stockholders' Equity.

Dividends. The Company's Board of Directors may at their discretion declare and pay cash dividends upon the shares of the Company's stock either out of the Company's retained earnings or additional paid-in capital. The dividends declared per share were \$1.36, \$1.24, and \$1.12 during the years ended December 31, 2020, 2019 and 2018, respectively.

Repurchases of shares and issuances of dividends are applied first to the extent of retained earnings and any remaining amounts are applied to additional paid-in capital.

Note N-Stock Plans

Under various stock plans, officers, employees, and outside directors have received or may receive grants of restricted stock, stock units, stock appreciation rights or options to purchase common stock. Grants have been made at the discretion of the Committees of the Board of Directors. Grants generally vest either on a straight-line basis over four years or on a cliff basis over three years. Shares offered under the plan are authorized but unissued shares.

Recipients of restricted stock do not pay any cash consideration to the Company for the shares and have the right to vote all shares subject to such grant. Restricted stock grants contain forfeitable rights to dividends. Dividends for these grants are accrued on the dividend payment dates but are not paid until the shares vest, and dividends accrued for shares that ultimately do not vest are forfeited. Recipients of stock units do not pay any cash consideration for the units, do not have the right to vote, and do not receive dividends with respect to such units.

During the year ended December 31, 2020, the Company granted performance shares to its executives in the form of restricted stock. The shares granted contain (1) a performance condition based on Return on Invested Capital ("ROIC"), and (2) a market condition based on Total Shareholder Return ("TSR"). The ROIC performance condition and the TSR market condition measure the Company's performance against a peer group. Shares will be delivered at the end of a three year vesting, TSR and ROIC performance period based on the Company's actual performance compared to the peer group. The ROIC performance condition is calculated first and has a range of possible outcomes of zero percent (0%) to one hundred fifty percent (150%). The TSR condition is considered a modifier of the ROIC performance condition. The range for the TSR condition is seventy-five percent (75%) to one hundred twenty-five percent (125%). The result calculated by multiplying the ROIC percentage by the TSR percentage is used to calculate the actual number of shares earned. The fair value of this award was determined using a Monte Carlo simulation with the following assumptions: a historical volatility of 26.44%, a 0% dividend yield, and a risk-free interest rate of 1.42%. The historical volatility was based on the most recent 2.88-year period for the Company and the components of the peer group. The stock price movements have been modeled such that the dividends are

incorporated in the returns of each company's stock, therefore the Monte Carlo simulation reflects a 0% dividend yield for each stock. The use of a 0% dividend yield is mathematically equivalent to including the dividends in the calculation of TSR. The risk-free interest rate is equal to the yield, as of the valuation date, of the zero-coupon U.S. Treasury bill that is commensurate with the remaining performance period.

Unrecognized compensation cost is expected to be recognized over the next four years. Total unrecognized compensation cost, net of estimated forfeitures, for restricted stock and stock units was \$73.9 million, \$71.6 million, and \$65.6 million for the years ended December 31, 2020, 2019 and 2018, respectively.

The following table reflects activity under all stock plans from December 31, 2017 through December 31, 2020, and the weighted average exercise prices (in thousands, except per share amounts):

		Non-Executive Officer Time Based Awards Performance Based Awards with Market Conditions		Market	Perform Award Market	ls wi	thout	Total Awards with Performance Condition				
	Number of Shares/ Units	Weighted Average Grant Date Fair Value		Number Weighted of Average Shares/ Grant Date Units Fair Value		of Average Shares/ Grant Date		ber Weighted Average es/ Grant Dat ts Fair Valu		Number of Shares/ Units	A Gr	eighted Everage ant Date ir Value
Outstanding, December 31, 2017	1,160	\$	45.75	616	\$	56.76	330	\$	47.45	946	\$	53.51
Granted	533	\$	57.16			_	278	\$	56.83	278	\$	56.83
Restrictions lapsed	(568)	\$	47.62	(129)	\$	71.86				(129)	\$	71.86
Forfeited	(40)	\$	49.10	(129)	\$	71.86				(129)	\$	71.86
Outstanding, December 31, 2018	1,085	\$	50.24	358	\$	45.93	608	9	551.74	966	\$	49.58
Granted	434	\$	66.66	236	\$	74.01			_	236	\$	74.01
Restrictions lapsed	(557)	\$	50.29	(338)	\$	45.93			_	(338)	\$	45.93
Forfeited	(15)	\$	53.85	(20)	\$	45.93			_	(20)	\$	45.93
Outstanding, December 31, 2019	947	\$	57.67	236	\$	74.01	608	\$	51.74	844	\$	57.97
Granted	625	\$	54.92	223	\$	66.86	70	\$	47.45	293	\$	62.22
Restrictions lapsed	(526)	\$	54.57				(400)	\$	47.45	(400)	\$	47.45
Forfeited	(26)	\$	58.37						_			
Outstanding, December 31, 2020	1,020	\$	57.57	459	\$	70.53	278	\$	56.83	737	\$	65.36

The total fair value of shares vested was \$46.2 million, \$57.0 million, and \$40.6 million for the years ended December 31, 2020, 2019 and 2018, respectively.

At December 31, 2020, the total number of available shares to grant under the plans (consisting of either restricted stock, stock units, stock appreciation rights or options to purchase common stock) was approximately 4.3 million.

Note O-Net Income Per Share

The calculation of net income per share for the three years ended December 31, 2020, 2019 and 2018, are reflected in the following table (in thousands, except per share amounts):

	Year Ended December 31,				
	2020	2019	2018		
Net income Basic:	\$306,276	\$454,433	\$434,288		
Weighted average shares	112,729	115,656	120,513		
Diluted:		-			
Weighted average shares	112,729	115,656	120,513		
Dilutive effect of potential common shares	589	755	1,089		
Diluted weighted average shares	113,318	116,411	121,602		
Net income per share:					
Basic	\$ 2.72	\$ 3.93	\$ 3.60		
Diluted	\$ 2.70	\$ 3.90	\$ 3.57		

Potential common shares include the dilutive effect of unvested performance-based restricted stock, restricted stock which contains forfeitable rights to dividends, and stock units.

Note P—Business Segments

The Company has three reportable segments: temporary and consultant staffing, permanent placement staffing, and risk consulting and internal audit services. Operating segments are defined as components of the Company for which separate financial information is evaluated regularly by the chief operating decision maker in deciding how to allocate resources and assess performance. The temporary and consultant staffing segment provides specialized staffing in the accounting and finance, administrative and office, information technology, legal, advertising, marketing and web design fields. The permanent placement staffing segment provides full-time personnel in the accounting, finance, administrative and office, and information technology fields. The risk consulting and internal audit services segment provides business and technology risk consulting and internal audit services.

The accounting policies of the segments are set forth in Note A—Summary of Significant Accounting Policies. The Company evaluates performance based on income from operations before net interest income, intangible amortization expense, and income taxes.

The following table provides a reconciliation of service revenues and segment income by reportable segment to consolidated results (in thousands):

	Year Ended December 31,				
	2020	2019	2018		
Service revenues					
Temporary and consultant staffing	\$3,477,335	\$4,412,125	\$4,330,566		
Permanent placement staffing	370,109	533,432	511,989		
Risk consulting and internal audit services	1,261,556	1,128,875	957,716		
	\$5,109,000	\$6,074,432	\$5,800,271		
Segment income					
Temporary and consultant staffing	\$ 237,279	\$ 410,153	\$ 404,800		
Permanent placement staffing	28,799	83,885	90,801		
Risk consulting and internal audit services	155,680	127,713	93,324		
Combined segment income	421,758	621,751	588,925		
Amortization of intangible assets	1,219	1,361	1,705		
Interest income, net	(1,343)	(5,125)	(4,382)		
Income before income taxes	\$ 421,882	\$ 625,515	\$ 591,602		

Service revenues presented above are shown net of eliminations of intersegment revenues. Intersegment revenues between temporary and consultant staffing segment and risk consulting and internal audit services segment were \$240.0 million \$172.4 million and \$132.4 million for the years ended December 31, 2020, 2019 and 2018, respectively.

Assets by reportable segment are not presented as the Company does not allocate assets to its reportable segments, nor is such information used by management for purposes of assessing performance or allocating resources.

The Company operates internationally, with operations in North America, South America, Europe, Asia and Australia. The following tables represent revenues and long-lived assets by geographic location (in thousands):

	Year Ended December 31,							
	2020			2019		2018		
Service revenues (a)								
Domestic	\$3	,984,742	\$4	,708,715	\$4	,433,767		
Foreign (b)	_1	,124,258	_1	,365,717	_1	,366,504		
	\$5	,109,000	\$6	5,074,432	\$5	,800,271		
			De	ecember 31,				
		2020		2019		2018		
Property and equipment, net								
Domestic	\$	88,117	\$	99,365	\$	96,169		
Foreign		21,700		29,020		29,007		
	\$	109,817	\$	128,385	\$	125,176		

⁽a) There were no customers that accounted for more than 10% of the Company's total service revenues in any year presented.

⁽b) No individual country represented more than 10% of revenues in any year presented.

Note Q—Quarterly Financial Data (Unaudited)

The following tabulation shows certain quarterly financial data for 2020 and 2019 (in thousands, except per share amounts):

	Quarter							
<u>2020</u>		One		Two		Three		Four
Service revenues	\$1	,506,691	\$1	,108,326	\$1	,189,897	\$1	,304,086
Gross margin	\$	614,388	\$	416,535	\$	467,346	\$	514,342
Income before income taxes	\$	131,763	\$	58,024	\$	102,510	\$	129,585
Net income	\$	89,915	\$	46,196	\$	75,749	\$	94,416
Basic net income per share	\$.79	\$.41	\$.67	\$.84
Diluted net income per share	\$.79	\$.41	\$.67	\$.84

	Quarter							
<u>2019</u>		One		Two		Three		Four
Service revenues	\$1	,468,530	\$1	,516,385	\$1	,552,132	\$1	,537,385
Gross margin	\$	605,401	\$	636,589	\$	646,278	\$	636,861
Income before income taxes	\$	147,383	\$	160,103	\$	163,782	\$	154,247
Net income	\$	109,798	\$	114,612	\$	117,181	\$	112,842
Basic net income per share	\$.94	\$.98	\$	1.02	\$.99
Diluted net income per share	\$.93	\$.98	\$	1.01	\$.98

Note R—Subsequent Events

On February 11, 2021, the Company announced the following:

Quarterly dividend per share	\$.38
Declaration date	February 11, 2021
Record date	February 25, 2021
Payment date	March 15, 2021

REPORT OF INDEPENDENT REGISTERED PUBLIC ACCOUNTING FIRM

To the Board of Directors and Stockholders of Robert Half International Inc.

Opinions on the Financial Statements and Internal Control over Financial Reporting

We have audited the consolidated financial statements, including the related notes, as listed in the index appearing under Item 15(a)(1), and the financial statement schedule listed in the index appearing under Item 15(a)(2), of Robert Half International Inc. and its subsidiaries (the "Company") (collectively referred to as the "consolidated financial statements"). We also have audited the Company's internal control over financial reporting as of December 31, 2020, based on criteria established in Internal Control - Integrated Framework (2013) issued by the Committee of Sponsoring Organizations of the Treadway Commission (COSO).

In our opinion, the consolidated financial statements referred to above present fairly, in all material respects, the financial position of the Company as of December 31, 2020 and 2019, and the results of its operations and its cash flows for each of the three years in the period ended December 31, 2020 in conformity with accounting principles generally accepted in the United States of America. Also in our opinion, the Company maintained, in all material respects, effective internal control over financial reporting as of December 31, 2020, based on criteria established in Internal Control - Integrated Framework (2013) issued by the COSO.

Basis for Opinions

The Company's management is responsible for these consolidated financial statements, for maintaining effective internal control over financial reporting, and for its assessment of the effectiveness of internal control over financial reporting, included in Management's Report on Internal Control over Financial Reporting appearing under Item 9A. Our responsibility is to express opinions on the Company's consolidated financial statements and on the Company's internal control over financial reporting based on our audits. We are a public accounting firm registered with the Public Company Accounting Oversight Board (United States) (PCAOB) and are required to be independent with respect to the Company in accordance with the U.S. federal securities laws and the applicable rules and regulations of the Securities and Exchange Commission and the PCAOB.

We conducted our audits in accordance with the standards of the PCAOB. Those standards require that we plan and perform the audits to obtain reasonable assurance about whether the consolidated financial statements are free of material misstatement, whether due to error or fraud, and whether effective internal control over financial reporting was maintained in all material respects.

Our audits of the consolidated financial statements included performing procedures to assess the risks of material misstatement of the consolidated financial statements, whether due to error or fraud, and performing procedures that respond to those risks. Such procedures included examining, on a test basis, evidence regarding the amounts and disclosures in the consolidated financial statements. Our audits also included evaluating the accounting principles used and significant estimates made by management, as well as evaluating the overall presentation of the consolidated financial statements. Our audit of internal control over financial reporting included obtaining an understanding of internal control over financial reporting, assessing the risk that a material weakness exists, and testing and evaluating the design and operating effectiveness of internal control based on the assessed risk. Our audits also included performing such other procedures as we considered necessary in the circumstances. We believe that our audits provide a reasonable basis for our opinions.

Definition and Limitations of Internal Control over Financial Reporting

A company's internal control over financial reporting is a process designed to provide reasonable assurance regarding the reliability of financial reporting and the preparation of financial statements for external purposes in accordance with generally accepted accounting principles. A company's internal control over financial reporting includes those policies and procedures that (i) pertain to the maintenance of records that, in reasonable detail, accurately and fairly reflect the transactions and dispositions of the assets of the company; (ii) provide reasonable assurance that transactions are recorded as necessary to permit preparation of financial statements in accordance with generally accepted accounting principles, and that receipts and expenditures of the company are being made only in accordance with authorizations of management and directors of the company; and (iii) provide reasonable assurance regarding prevention or timely detection of unauthorized acquisition, use, or disposition of the company's assets that could have a material effect on the financial statements.

Because of its inherent limitations, internal control over financial reporting may not prevent or detect misstatements. Also, projections of any evaluation of effectiveness to future periods are subject to the risk that controls may become inadequate because of changes in conditions, or that the degree of compliance with the policies or procedures may deteriorate.

Critical Audit Matters

The critical audit matter communicated below is a matter arising from the current period audit of the consolidated financial statements that was communicated or required to be communicated to the audit committee and that (i) relates to accounts or disclosures that are material to the consolidated financial statements and (ii) involved our especially challenging, subjective, or complex judgments. The communication of critical audit matters does not alter in any way our opinion on the consolidated financial statements, taken as a whole, and we are not, by communicating the critical audit matter below, providing a separate opinion on the critical audit matter or on the accounts or disclosures to which it relates.

Income taxes

As described in Notes A and K to the consolidated financial statements, the Company's operations are subject to U.S. federal, state and local, and foreign income taxes. In establishing its deferred income tax assets and liabilities and its provision for income taxes, management makes judgments and interpretations based on the enacted tax laws that are applicable to its operations in various jurisdictions. Deferred tax assets and liabilities are measured and recorded using current enacted tax rates, which management expects will apply to taxable income in the years in which those temporary differences are recovered or settled. Management also evaluates the need for valuation allowances to reduce the deferred tax assets to realizable amounts. In determining the realizability of its deferred tax assets, management evaluates all positive and negative evidence and uses judgment regarding past and future events, including operating results, to help determine when it is more likely than not that all or some portion of the deferred tax assets may not be realized. As disclosed by management, the likelihood of a material change in the Company's expected realization of its deferred tax assets is dependent on future taxable income and the effectiveness of its tax planning strategies in the various relevant jurisdictions. The Company recorded a provision for income taxes of \$115.6 million for the year ended December 31, 2020 and net deferred income tax assets of \$112.9 million including a valuation allowance of \$24.1 million as of December 31, 2020.

The principal considerations for our determination that performing procedures relating to income taxes is a critical audit matter are the significant judgment and estimation by management when assessing current enacted tax laws and published tax guidance as it relates to determining the provision for income taxes as well as in assessing the realizability of its deferred income tax assets, specifically related to evaluating positive and negative evidence regarding past and future events, including operating results. This resulted in significant audit effort, judgment, and subjectivity in performing procedures and evaluating audit evidence over income taxes. The audit effort involved the use of professionals with specialized skill and knowledge to assist in performing procedures and evaluating the audit evidence obtained from these procedures.

Addressing the matter involved performing procedures and evaluating audit evidence in connection with forming our overall opinion on the consolidated financial statements. These procedures included testing the effectiveness of controls relating to income taxes, including management's controls over the application of current enacted tax laws and published tax guidance and their impact to the current year provision, the establishment of deferred tax assets and liabilities, and the evaluation of the realizability of deferred tax assets. These procedures included (i) testing the provision for income taxes and the application of current enacted tax laws and published tax guidance, including the effective tax rate reconciliation, return to provision adjustments, and permanent and temporary differences, (ii) testing the underlying data used in establishing and measuring deferred tax assets and liabilities, and (iii) evaluating management's assessment of the realizability of deferred tax assets by evaluating factors used in management's assessment of positive and negative evidence regarding past and future events, including operating results and the related expected utilization of deferred tax assets. Professionals with specialized skill and knowledge were used to assist in the evaluation of the calculations, including application of relevant tax laws and published tax guidance.

/s/ PricewaterhouseCoopers LLP San Francisco, California February 12, 2021

We have served as the Company's auditor since 2002.

Item 9. Changes in and Disagreements with Accountants on Accounting and Financial Disclosure

None.

Item 9A. Controls and Procedures

Disclosure Controls and Procedures. Management, including the Company's President and Chief Executive Officer and the Chief Financial Officer, evaluated the effectiveness of the design and operation of the Company's disclosure controls and procedures as of the end of the period covered by this report. Based upon that evaluation, the Chief Executive Officer and the Chief Financial Officer concluded that the disclosure controls and procedures were effective to ensure that information required to be disclosed in the reports the Company files and submits under the Exchange Act is recorded, processed, summarized and reported within the time periods specified in the rules and forms of the Securities and Exchange Commission and that information required to be disclosed by the Company in the reports that it files or submits under the Exchange Act is accumulated and communicated to the Company's management, including its principal executive and principal financial officers, as appropriate to allow timely decisions regarding required disclosure.

Changes in Internal Control over Financial Reporting. There have been no changes in the Company's internal controls over financial reporting identified in connection with the evaluation required by Rule 13a-15 of the Securities Exchange Act of 1934 that occurred during the Company's fourth quarter that has materially affected, or is reasonably likely to materially affect, the Company's internal control over financial reporting.

Management's Report on Internal Control over Financial Reporting. Management is responsible for establishing and maintaining adequate internal control over financial reporting (as defined in Rule 13a-15(f) under the Securities Exchange Act of 1934, as amended). Management assessed the effectiveness of the Company's internal control over financial reporting as of December 31, 2020, using criteria established in Internal Control-Integrated Framework (2013) issued by the Committee of Sponsoring Organizations of the Treadway Commission ("COSO") and concluded that the Company maintained effective internal control over financial reporting as of December 31, 2020.

Because of its inherent limitations, internal control over financial reporting may not prevent or detect misstatements. Also, projections of any evaluation of effectiveness to future periods are subject to the risk that controls may become inadequate because of changes in conditions, or that the degree of compliance with the policies and procedures may deteriorate.

The effectiveness of the Company's internal control over financial reporting as of December 31, 2020, has been audited by PricewaterhouseCoopers LLP, an independent registered public accounting firm, as stated in their report which is included herein.

Item 9B. Other Information

None.

PART III

Except as provided below in this Part III, the information required by Items 10 through 14 of Part III is incorporated by reference from Item 1 of this Report and from the registrant's Proxy Statement, under the captions "Nomination and Election of Directors," "Beneficial Stock Ownership," "Compensation Discussion and Analysis," "Compensation Tables," "Corporate Governance," "The Board and Committees" and "Independent Registered Public Accounting Firm" which Proxy Statement will be mailed to stockholders in connection with the registrant's annual meeting of stockholders which is scheduled to be held in May 2021.

PART IV

Item 15. Exhibits and Financial Statement Schedules

(a) 1. Financial Statements

The following consolidated financial statements of the Company and its subsidiaries are included in Item 8 of this report:

	Page(s)
Consolidated statements of financial position at December 31, 2020 and 2019	27
Consolidated statements of operations for the years ended December 31, 2020, 2019, and 2018	28
Consolidated statements of comprehensive income (loss) for the years ended December 31, 2020, 2019, and 2018.	29
Consolidated statements of stockholders' equity for the years ended December 31, 2020, 2019, and 2018	30
Consolidated statements of cash flows for the years ended December 31, 2020, 2019, and 2018	31
Notes to consolidated financial statements	32-50
Report of independent registered public accounting firm	51-53
Selected quarterly financial data for the years ended December 31, 2020 and 2019 are set forth in Note Q —Quarterly Financial Data (Unaudited) included in Item 8 of this report.	50
2. Financial Statement Schedules Schedule II - Valuation and Qualifying Accounts for the years ended December 31, 2020, 2019, and 2018.	63
Schedules I, III, IV and V have been omitted as they are not applicable.	

3. Exhibits

Exhibit No.	Exhibit
3.1	Restated Certificate of Incorporation, incorporated by reference to Exhibit 3.1 to Registrant's Quarterly Report on Form 10-Q for the fiscal quarter ended March 31, 2009.
3.2	Amended and Restated By-Laws, incorporated by reference to Exhibit 3.2 to Registrant's Current Report on Form 8-K dated February 13, 2020.
4.1	Description of Securities Registered Pursuant to Section 12 of the Securities Exchange Act of 1934.
*10.1	Form of Power of Attorney and Indemnification Agreement, incorporated by reference to Exhibit 10.1 to the Registrant's Quarterly Report on Form 10-Q for the fiscal quarter ended September 30, 2002.
*10.2	Employment Agreement between the Registrant and Harold M. Messmer, Jr., incorporated by reference to (i) Exhibit 10.(c) to the Registrant's Annual Report on Form 10-K for the fiscal year ended December 31, 1985(P), (ii) Exhibit 10.2(b) to Registrant's Registration Statement on Form S-1 (No. 33-15171)(P), (iii) Exhibit 10.2(c) to the Registrant's Annual Report on Form 10-K for the fiscal year ended December 31, 1987(P), (iv) Exhibit 10.2(d) to the Registrant's Annual Report on Form 10-K for the fiscal year ended December 31, 1988(P), (v) Exhibit 28.1 to the Registrant's Quarterly Report on Form 10-Q for the fiscal quarter ended March 31, 1990(P), (vi) Exhibit 10.8 to the Registrant's Annual Report on Form 10-K for the fiscal year ended December 31, 1991(P), (vii) Exhibit 10.1 to the Registrant's Quarterly Report on Form 10-Q for the fiscal quarter ended June 30, 1993(P), (viii) Exhibit 10.7 to the Registrant's Annual Report on Form 10-Q for the fiscal quarter ended March 31, 1995, (x) Exhibit 10.7 to the Registrant's Quarterly Report on Form 10-Q for the fiscal quarter ended December 31, 1995, (x) Exhibit 10.7 to the Registrant's Annual Report on Form 10-K for the fiscal year ended December 31, 1995, (xi) Exhibit 10.2 to the Registrant's Annual Report on Form 10-K for the fiscal year ended December 31, 1996, (xii) Exhibit 10.2 to the Registrant's Annual Report on Form 10-K for the fiscal year ended December 31, 1999, (xiii) Exhibit 10.2 to the Registrant's Annual Report on Form 10-K for the fiscal year ended December 31, 1999, (xv) Exhibit 10.1 to the Registrant's Quarterly Report on Form 10-Q for the fiscal quarter ended March 31, 2004, (xvi) Exhibit 10.5 to the Registrant's Quarterly Report on Form 10-Q for the fiscal quarter ended June 30, 2008, (xvii) Exhibit 10.2 to the Registrant's Quarterly Report on Form 10-K for the fiscal year ended December 31, 2010, (xviii) Exhibit 10.1 to the Registrant's Quarterly Report on Form 10-Q for the fiscal year ended December 31, 2010, (xviii) Exhibit 10.1 to the Registran
*10.3	Amended and Restated Deferred Compensation Plan, incorporated by reference to Exhibit 10.4 to the Registrant's Quarterly Report on Form 10-Q for the fiscal quarter ended June 30, 2008.
*10.4	Amended and Restated Severance Agreement dated as of February 9, 2011, between Registrant and Paul F. Gentzkow, incorporated by reference to Exhibit 10.8 to Registrant's Annual Report on Form 10-K for the fiscal year ended December 31, 2010.
*10.5	Agreement dated as of July 31, 1995, between Registrant and Paul F. Gentzkow, incorporated by reference to Exhibit 10.6 to Registrant's Quarterly Report on Form 10-Q for the fiscal quarter ended September 30, 2000.
*10.6	Form of Amended and Restated Severance Agreement, incorporated by reference to Exhibit 10.10 to Registrant's Annual Report on Form 10-K for the fiscal year ended December 31, 2010.
*10.7	Form of Indemnification Agreement for Directors of the Registrant, incorporated by reference to Exhibit 10.27 to the Registrant's Annual Report on Form 10-K for the fiscal year ended December 31, 1989(P).
*10.8	Form of Indemnification Agreement for Executive Officers of Registrant, incorporated by reference to Exhibit 10.4 to the Registrant's Quarterly Report on Form 10-Q for the fiscal quarter ended September 30, 2000.
*10.9	Senior Executive Retirement Plan, as amended and restated December 15, 2019, incorporated by reference to to Exhibit 10.9 to Registrant's Annual Report on Form 10-K for the fiscal year ended December 31, 2019.

Exhibit No.	Exhibit
*10.10	Form of Part-Time Employment Agreement, as amended and restated, incorporated by reference to Exhibit 10.1 to the Registrant's Quarterly Report on Form 10-Q for the fiscal quarter ended September 30, 2014.
*10.11	Annual Performance Bonus Plan, as amended and restated, incorporated by reference to Exhibit 99.1 to Registrant's Current Report on Form 8-K dated May 23, 2013.
*10.12	Summary of Outside Director Cash Remuneration, incorporated by reference to Exhibit 10.2 to the Registrant's Quarterly Report on Form 10-Q for the fiscal quarter ended March 31, 2010.
*10.13	Stock Incentive Plan, as amended and restated, incorporated by reference to Exhibit 99.1 to the Registrant's Current Stock Incentive Plan, as amended and restated, incorporated by reference to Exhibit 99.1 to the Registrant's Current Report on Form 8-K dated May 22, 2019.
*10.14	Stock Incentive Plan—Form of Restricted Share Agreement for Executive Officers effective through February 11, 2020, incorporated by reference to Exhibit 10.1 to Registrant's Quarterly Report on Form 10-Q for the fiscal quarter ended March 31, 2013.
*10.15	Stock Incentive Plan—Form of Stock Option Agreement for Executive Officers, incorporated by reference to Exhibit 99.4 to Registrant's Current Report on Form 8-K dated May 3, 2005.
*10.16	Stock Incentive Plan—Form of Restricted Share Agreement for Outside Directors effective through October 28, 2020, incorporated by reference to Exhibit 10.1 to Registrant's Quarterly Report on Form 10-Q for the fiscal quarter ended March 31, 2006.
*10.17	Stock Incentive Plan—Form of Stock Option Agreement for Outside Directors, incorporated by reference to Exhibit 99.6 to Registrant's Current Report on Form 8-K dated May 3, 2005.
*10.18	Stock Incentive Plan—Form of Restricted Share Agreement for Executive Officers effective through October 28, 2020, incorporated by reference to Exhibit 10.18 to Registrant's Annual Report on Form 10-K for the fiscal year ended December 31, 2019.
*10.19	Stock Incentive Plan – Form of Restricted Share Agreement for Executive Officers effective October 29, 2020, incorporated by reference to Exhibit 10.1 to Registrant's Quarterly Report on Form 10-Q for the fiscal quarter ended September 30, 2020.
*10.20	Stock Incentive Plan – Form of Restricted Share Agreement for Independent Directors effective October 29, 2020, incorporated by reference to Exhibit 10.2 to Registrant's Quarterly Report on Form 10-Q for the fiscal quarter ended September 30, 2020.
21.1	Subsidiaries of the Registrant
23.1	Independent Registered Public Accounting Firm's Consent.
31.1	Rule 13a-14(a) Certification of Chief Rule 13a-14(a) Certification of Chief Executive Officer.
31.2	Rule 13a-14(a) Certification of Chief Financial Officer.
32.1	Rule 1350 Certification of Chief Executive Officer.
32.2	Rule 1350 Certification of Chief Rule 1350 Certification of Chief Financial Officer.
101.INS	Inline XBRL Instance Document
101.SCH	Inline XBRL Taxonomy Extension Schema Document
101.CAL	Inline XBRL Taxonomy Extension Calculation Linkbase Document
101.DEF	Inline XBRL Taxonomy Extension Definition Linkbase Document
101.LAB	Inline XBRL Taxonomy Extension Label Linkbase Document
101.PRE	Inline XBRL Taxonomy Extension Presentation Linkbase Document
104	Cover Page Interactive Data File (embedded within the Inline XBRL document)

^{*} Management contract or compensatory plan.
(P) This Exhibit was originally filed in paper format. Accordingly, a hyperlink has not been provided.

Item 16. Form 10-K Summary

None.

SIGNATURES

Pursuant to the requirements of Section 13 or 15(d) of the Securities Exchange Act of 1934, the registrant has duly caused this report to be signed on its behalf by the undersigned, thereunto duly authorized.

ROBERT HALF INTERNATIONAL INC.

		(Registrant)
Date: February 12, 2021	By:	/s/ MICHAEL C. BUCKLEY
	_	Michael C. Buckley Executive Vice President, Chief Financial Officer (Principal Financial Officer)
Pursuant to the requirements of the Secupersons on behalf of the registrant and in the content of the registrant and in the content of the registrant and in the content of the requirements of the Secure persons on behalf of the registrant and in the content of the requirements of the Secure persons on behalf of the requirements of the Secure persons on behalf of the requirements of the Secure persons on behalf of the registrant and in the content of the Secure persons on behalf of the registrant and in the content of the Secure persons on behalf of the registrant and in the content of the registrant and in the content of the secure persons on behalf of the registrant and in the content of the secure persons of the secure persons of the registrant and in the content of the registrant and in the content of the registrant and the secure persons of the registrant and the secure person of the se		34, this report has been signed below by the following indicated.
Date: February 12, 2021	By:	/s/ HAROLD M. MESSMER, JR.
		Harold M. Messmer, Jr. Executive Chairman of the Board, and a Director
Date: February 12, 2021	By:	/s/ M. KEITH WADDELL
,	,	M. Keith Waddell
		President
		Chief Executive Officer and a Director
		(Principal Executive Officer)
Date: February 12, 2021	Ву:	/s/ Julia L. Coronado
•	_	Julia L. Coronado, Director
Date: February 12, 2021	By:	/s/ DIRK A. KEMPTHORNE
	_	Dirk A. Kempthorne, Director
Date: February 12, 2021	By:	/s/ MARC H. MORIAL
	_	Marc H. Morial, Director
Date: February 12, 2021	By:	/s/ Barbara J. Novogradac
	_	Barbara J. Novogradac, Director
Date: February 12, 2021	By:	/s/ ROBERT J. PACE
		Robert J. Pace, Director
Date: February 12, 2021	By:	/s/ Frederick A. Richman
		Frederick A. Richman, Director
Date: February 12, 2021	By:	/s/ MICHAEL C. BUCKLEY
	_	Michael C. Buckley Executive Vice President, Chief Financial Officer (Principal Financial Officer and Principal Accounting Officer)

Schedule II—Valuation and Qualifying Accounts (in thousands)

	Balance at Beginning of Period		Charged to Expenses	Deductions	Translation Adjustments	Balance at End of Period		
Year Ended December 31, 2018			· -	_				_
Allowance for doubtful accounts receivable	\$	23,682	(a)	11,914	(8,690)	772	\$	27,678
Deferred tax valuation allowance	\$	20,178		5,683	(2,599)	(190)	\$	23,072
Year Ended December 31, 2019								
Allowance for doubtful accounts receivable	\$	27,678		9,868	(8,687)	(103)	\$	28,756
Deferred tax valuation allowance	\$	23,072		719	(2,154)	(19)	\$	21,618
Year Ended December 31, 2020								
Allowance for credit losses	\$	23,443	(b)	4,200	(7,906)	(120)	\$	19,617
Deferred tax valuation allowance	\$	21,618		3,462	(2,333)	1,385	\$	24,132

⁽a) In accordance with its adoption of ASC 606 *Revenue from Contracts with Customers*, on January 1, 2018, the Company reclassified certain allowances that are now reflected as liabilities in the amount of \$9.5 million.

⁽b) In accordance with its adoption of ASC 326 *Current Expected Credit Losses Model*, on January 1, 2020, the Company established allowances based on expected losses due to credit risk of its customers.

[This Page Intentionally Left Blank]

Description of Securities Registered Pursuant to Section 12 of the Securities Exchange Act of 1934

Description of Capital Stock

As of December 31, 2020, Robert Half International Inc., a Delaware corporation (the "Company"), had one class of securities registered under Section 12 of the Securities Exchange Act of 1934, as amended: Common Stock, par value \$.001 per share (the "Common Stock"). The following summary includes a brief description of the Common Stock, as well as certain related additional information. The summary is not complete and is qualified in its entirety by reference to the Company's Restated Certificate of Incorporation (the "Certificate of Incorporation") and By-Laws, as amended and restated (the "By-Laws"), which are filed as exhibits to this Annual Report on Form 10-K.

Authorized Shares

Pursuant to the Certificate of Incorporation, the total number of shares of stock that the Company has authority to issue is 265,000,000 shares, consisting of 260,000,000 shares of Common Stock and 5,000,000 shares of Preferred Stock, par value \$.001 per share (the "Preferred Stock").

The Company's Board of Directors is authorized to issue Preferred Stock in one or more series, with such voting powers, or without voting powers, and with such designations, preferences, rights, and qualifications, limitations or restrictions thereon as the Board of Directors may determine, and as are not stated and expressed in the Certificate of Incorporation, or any amendment thereto, which could affect the relative voting power or other rights of the holders of Common Stock.

Voting Rights

Each share of Common Stock entitles the holder to one vote on each matter voted on by stockholders. Under Section 5 of Article II of the Company's By-Laws, except where other provision is made by law, by the Certificate of Incorporation or by the By-Laws, all matters shall be decided by the vote of a majority in voting interest of the stockholders present in person or by proxy and entitled to vote on that matter. Except as provided in Section 5 of Article III of the Company's By-Laws or as otherwise required by law or by the Certificate of Incorporation, each director shall be elected by the vote of the majority of the votes cast with respect to the director at any meeting for the election of directors at which a quorum is present, provided that if on the record date for such meeting or the advance notice date for nominations at such meeting, the number of nominees exceeds the number of directors to be elected, the directors shall be elected by the vote of a plurality of the shares represented in person or by proxy at any such meeting and entitled to vote on the election of directors. There is no cumulative voting.

Dividend Rights

The holders of shares of Common Stock shall be entitled to receive such dividends as may be declared by the Board of Directors.

Liquidation Rights

In the event of voluntary or involuntary liquidation of the Company, the holders of shares of Common Stock shall be entitled to receive pro rata all of the remaining assets of the Company available for distribution to its stockholders after all amounts to which the holders of shares of Preferred Stock are entitled have been paid or set aside in cash for payment.

Other Rights

The Company's Common Stock has no conversion rights, sinking fund provisions, redemption provisions or preemptive rights.

Stock Exchange Listing

The Company's Common Stock is listed on the New York Stock Exchange under the ticker symbol "RHI."

Transfer Agent and Registrar

The transfer agent and registrar for the Company's Common Stock is Computershare Investor Services.

Potential Anti-Takeover Effects of the Preferred Stock

Certain provisions of the Delaware General Corporation Law ("DGCL"), the Certificate of Incorporation and the By-Laws summarized in the paragraphs above and in the following paragraphs may have an anti-takeover effect. In other words, they could delay, defer or prevent a tender offer or takeover attempt that a stockholder might consider in its best interests, including those attempts that might result in a premium over the market price for the shares held by such stockholder.

Certain Provisions of the Certificate of Incorporation and the By-Laws

Under the By-Laws, a special meeting of the stockholders for any purpose or purposes, unless otherwise prescribed by statute, may only be called by the Chairman of the Board, the Vice Chairman of the Board or the Chief Executive Officer or by order of the Board of Directors.

The By-Laws sets forth advance notice procedures with respect to stockholder proposals and the nomination of candidates for election as directors, other than nominations made by or at the direction of the Board of Directors or a committee of the Board of Directors.

Under the Certificate of Incorporation, the Board of Directors has the ability to authorize undesignated preferred stock which make it possible for the Board of Directors to issue preferred stock with voting or other rights or preferences that could impede the success of any attempt to change control of the Company. These and other provisions may have the effect of deterring hostile takeovers or delaying changes in control or management of the Company.

Certain Provisions of Delaware Law

The Company is subject to Section 203 of the DGCL. Section 203 of the DGCL prohibits persons deemed "interested stockholders" from engaging in a "business combination" with a publicly-held Delaware corporation for three years following the date these persons become interested stockholders unless the business combination is, or the transaction in which the person became an interested stockholder was, approved in a prescribed manner or another prescribed exception applies. Generally, an "interested stockholder" is a person who, together with affiliates and associates, owns, or within three years prior to the determination of interested stockholder status did own, 15% or more of a corporation's voting stock and a "business combination" includes a merger, asset or stock sale, or other transaction resulting in a financial benefit to the interested stockholder. The existence of this provision may have an anti-takeover effect with respect to transactions not approved in advance by the Company's Board of Directors, such as discouraging takeover attempts that might result in a premium over the market price of the Company's Common Stock.

SUBSIDIARIES OF ROBERT HALF INTERNATIONAL INC.

Name of Subsidiary	Jurisdiction of Incorporation
Protiviti Digital Identity Solutions Inc.	Delaware
Protiviti Inc.	Delaware
Protiviti Holdings Inc.	Delaware
RHHC LLC	Delaware
RH-TM Resources, Inc.	Delaware
Protiviti Government Services, Inc.	Maryland
Protiviti Pty. Limited	Australia
Robert Half Australia Pty. Limited	Australia
Robert Half Austria GmbH	Austria
Robert Half B.V.	Belgium
Robert Half Trabalho Temporário Ltda.	Brazil
Protiviti EOOD	Bulgaria
Robert Half Canada Inc.	Canada
Robert Half Chile Sociedad por Acciones	Chile
Robert Half Internacional Empresa De Servicios Transitorios Limitada	Chile
Protiviti Shanghai Co. Ltd.	China
Robert Half Human Resources Shanghai Company Limited	China
Robert Half Hong Kong Limited	China, Hong Kong SAR
Protiviti Hong Kong Co. Limited	China, Hong Kong SAR
Protiviti SAS	France
Robert Half International France SAS	France
Robert Half SAS	France
Protiviti GmbH	Germany
Robert Half Deutschland Beteiligungsgesellschaft mbH	Germany
Robert Half Deutschland GmbH & Co. KG	Germany

Name of Subsidiary	Jurisdiction of Incorporation
Identropy Private Limited	India
Protiviti Consulting Private Limited	India
Protiviti Government Services S.r.l.	Italy
Protiviti S.r.l.	Italy
Protiviti LLC	Japan
Robert Half Japan Ltd.	Japan
Robert Half S.à r.l.	Luxembourg
Robert Half Holding S.à r.l.	Luxembourg
Protiviti B.V.	Netherlands
Robert Half International B.V.	Netherlands
Robert Half Nederland B.V.	Netherlands
Robert Half New Zealand Limited	New Zealand
Protiviti Pte. Ltd.	Singapore
Robert Half International Pte. Ltd.	Singapore
Protiviti Switzerland GmbH	Switzerland
Robert Half GmbH	Switzerland
Robert Half International (Dubai) Ltd.	United Arab Emirates
Protiviti Limited	United Kingdom
Robert Half Holdings Limited	United Kingdom
Robert Half Limited	United Kingdom

CONSENT OF INDEPENDENT REGISTERED PUBLIC ACCOUNTING FIRM

We hereby consent to the incorporation by reference in the Registration Statements on Form S-8 (Nos. 33-14706, 33-32622, 33-32623, 33-39187, 33-39204, 33-40795, 33-52617, 33-56639, 33-56641, 33-57763, 33-62138, 33-62140, 33-65401, 33-65403, 333-05743, 333-05745, 333-18283, 333-18339, 333-38786, 333-38820, 333-42471, 333-42573, 333-42343, 333-42269, 333-50068, 333-50094, 333-66038, 333-66042, 333-68193, 333-68135, 333-68273, 333-75694, 333-79793, 333-79829, 333-88001, 333-91173, 333-91151, 333-91167, 333-98737, 333-125044, 333-151015, 333-196291, and 333-231788) of Robert Half International Inc., of our report dated February 14, 2020, relating to the consolidated financial statements and financial statement schedule and the effectiveness of internal control over financial reporting, which appears in this Form 10-K.

/s/ PricewaterhouseCoopers LLP San Francisco, California February 12, 2021

Certification Pursuant to Rule 13a-14 under the Securities Exchange Act of 1934

I, M. Keith Waddell certify that:

- 1. I have reviewed this report on Form 10-K of Robert Half International Inc.;
- 2. Based on my knowledge, this report does not contain any untrue statement of a material fact or omit to state a material fact necessary to make the statements made, in light of the circumstances under which such statements were made, not misleading with respect to the period covered by this report;
- 3. Based on my knowledge, the financial statements, and other financial information included in this report, fairly present in all material respects the financial condition, results of operations and cash flows of the registrant as of, and for, the periods presented in this report;
- 4. The registrant's other certifying officer and I are responsible for establishing and maintaining disclosure controls and procedures (as defined in Exchange Act Rules 13a-15(e) and 15d-15(e)) and internal control over financial reporting (as defined in Exchange Act Rules 13a-15(f) and 15d-15(f)) for the registrant and have:
 - (a) Designed such disclosure controls and procedures, or caused such disclosure controls and procedures to be designed under our supervision, to ensure that material information relating to the registrant, including its consolidated subsidiaries, is made known to us by others within those entities, particularly during the period in which this report is being prepared;
 - (b) Designed such internal control over financial reporting, or caused such internal control over financial reporting to be designed under our supervision, to provide reasonable assurance regarding the reliability of financial reporting and the preparation of financial statements for external purposes in accordance with generally accepted accounting principles;
 - (c) Evaluated the effectiveness of the registrant's disclosure controls and procedures and presented in this report our conclusions about the effectiveness of the disclosure controls and procedures as of the end of the period covered by this report based on such evaluation; and
 - (d) Disclosed in this report any change in the registrant's internal control over financial reporting that occurred during the registrant's most recent fiscal quarter (the registrant's fourth fiscal quarter in the case of an annual report) that has materially affected, or is reasonably likely to materially affect, the registrant's internal control over financial reporting; and
- 5. The registrant's other certifying officer and I have disclosed, based on our most recent evaluation of internal control over financial reporting, to the registrant's auditors and the audit committee of the registrant's board of directors (or persons performing the equivalent functions):
 - (a) all significant deficiencies and material weaknesses in the design or operation of internal control over financial reporting which are reasonably likely to adversely affect the registrant's ability to record, process, summarize and report financial information; and
 - (b) any fraud, whether or not material, that involves management or other employees who have a significant role in the registrant's internal control over financial reporting.

Date: February 12, 2021		
	/s/ M. KEITH WADDELL	

M. Keith Waddell President and Chief Executive Officer

Certification Pursuant to Rule 13a-14 under the Securities Exchange Act of 1934

I, Michael C. Buckley, certify that:

- 1. I have reviewed this report on Form 10-K of Robert Half International Inc.;
- 2. Based on my knowledge, this report does not contain any untrue statement of a material fact or omit to state a material fact necessary to make the statements made, in light of the circumstances under which such statements were made, not misleading with respect to the period covered by this report;
- 3. Based on my knowledge, the financial statements, and other financial information included in this report, fairly present in all material respects the financial condition, results of operations and cash flows of the registrant as of, and for, the periods presented in this report;
- 4. The registrant's other certifying officer and I are responsible for establishing and maintaining disclosure controls and procedures (as defined in Exchange Act Rules 13a-15(e) and 15d-15(e)) and internal control over financial reporting (as defined in Exchange Act Rules 13a-15(f) and 15d-15(f)) for the registrant and have:
 - (a) Designed such disclosure controls and procedures, or caused such disclosure controls and procedures to be designed under our supervision, to ensure that material information relating to the registrant, including its consolidated subsidiaries, is made known to us by others within those entities, particularly during the period in which this report is being prepared;
 - (b) Designed such internal control over financial reporting, or caused such internal control over financial reporting to be designed under our supervision, to provide reasonable assurance regarding the reliability of financial reporting and the preparation of financial statements for external purposes in accordance with generally accepted accounting principles;
 - (c) Evaluated the effectiveness of the registrant's disclosure controls and procedures and presented in this report our conclusions about the effectiveness of the disclosure controls and procedures as of the end of the period covered by this report based on such evaluation; and
 - (d) Disclosed in this report any change in the registrant's internal control over financial reporting that occurred during the registrant's most recent fiscal quarter (the registrant's fourth fiscal quarter in the case of an annual report) that has materially affected, or is reasonably likely to materially affect, the registrant's internal control over financial reporting; and
- 5. The registrant's other certifying officer and I have disclosed, based on our most recent evaluation of internal control over financial reporting, to the registrant's auditors and the audit committee of the registrant's board of directors (or persons performing the equivalent functions):
 - (a) all significant deficiencies and material weaknesses in the design or operation of internal control over financial reporting which are reasonably likely to adversely affect the registrant's ability to record, process, summarize and report financial information; and
 - (b) any fraud, whether or not material, that involves management or other employees who have a significant role in the registrant's internal control over financial reporting.

Date: February 12, 2021

/s/ MICHAEL C. BUCKLEY

Michael C. Buckley Executive Vice President and Chief Financial Officer

CERTIFICATION PURSUANT TO 18 U.S.C. 1350, AS ADOPTED PURSUANT TO SECTION 906 OF THE SARBANES-OXLEY ACT OF 2002

In connection with the Annual Report on Form 10-K for the fiscal year ended December 31, 2020 of Robert Half International Inc. (the "Form 10-K"), I, M. Keith Waddell, Chief Executive Officer of Robert Half International Inc., certify, pursuant to 18 U.S.C. 1350, as adopted pursuant to Section 906 of the Sarbanes-Oxley Act of 2002, that:

- 1. The Form 10-K fully complies with the requirements of Section 13(a) or 15(d) of the Securities Exchange Act of 1934; and
- 2. The information contained in the Form 10-K fairly presents, in all material respects, the financial condition and results of operations of Robert Half International Inc.

A signed original of this written statement required by Section 906, or other document authenticating, acknowledging, or otherwise adopting the signature that appears in typed form within the electronic version of this written statement required by Section 906, has been provided to Robert Half International Inc. and will be retained by Robert Half International Inc. and furnished to the Securities and Exchange Commission or its staff upon request.

February 12, 2021

/s/ M. Keith Waddell

M. Keith Waddell Chief Executive Officer Robert Half International Inc.

CERTIFICATION PURSUANT TO 18 U.S.C. 1350, AS ADOPTED PURSUANT TO SECTION 906 OF THE SARBANES-OXLEY ACT OF 2002

In connection with the Annual Report on Form 10-K for the fiscal year ended December 31, 2020 of Robert Half International Inc. (the "Form 10-K"), I, Michael C. Buckley, Chief Financial Officer of Robert Half International Inc., certify, pursuant to 18 U.S.C. 1350, as adopted pursuant to Section 906 of the Sarbanes-Oxley Act of 2002, that:

- 1. The Form 10-K fully complies with the requirements of Section 13(a) or 15(d) of the Securities Exchange Act of 1934; and
- 2. The information contained in the Form 10-K fairly presents, in all material respects, the financial condition and results of operations of Robert Half International Inc.

A signed original of this written statement required by Section 906, or other document authenticating, acknowledging, or otherwise adopting the signature that appears in typed form within the electronic version of this written statement required by Section 906, has been provided to Robert Half International Inc. and will be retained by Robert Half International Inc. and furnished to the Securities and Exchange Commission or its staff upon request.

February 12, 2021

/s/ Michael C. Buckley

Michael C. Buckley Chief Financial Officer Robert Half International Inc. [This Page Intentionally Left Blank]



Robert Half Board of Directors (from left): Dirk A. Kempthorne; Robert J. Pace; Barbara J. Novogradac; M. Keith Waddell; Harold M. Messmer, Jr.; Frederick A. Richman; Julia L. Coronado; and Marc H. Morial

BOARD OF DIRECTORS

Harold M. Messmer, Jr.

Executive Chairman of Robert Half International

M. Keith Waddell

President and Chief Executive Officer of Robert Half International

Julia L. Coronado, Ph.D.

President and Founder, MacroPolicy Perspectives LLC, an economic research consulting firm

Dirk A. Kempthorne

President of The Kempthorne Group, a private consulting firm

Marc H. Morial

President and Chief Executive Officer of the National Urban League

Barbara J. Novogradac

President of Novogradac Investment Company, a private real estate investment company

Robert J. Pace

Founder and Chief Executive Officer of HundredX, Inc., a privately held technology company

Frederick A. Richman

Consultant to Deloitte Tax LLP

MANAGEMENT

Executive Officers

Harold M. Messmer, Jr. **Executive Chairman**

M. Keith Waddell

President and Chief Executive Officer

Paul F. Gentzkow

President and Chief Executive Officer — Staffing Services

Robert W. Glass

Executive Vice President, Corporate Development

Michael C. Buckley

Executive Vice President. Chief Financial Officer

Officers

Erica F. Bigley

Senior Vice President, Corporate Communications

Evelyn Crane-Oliver

Senior Vice President, Secretary and General Counsel

Stephen M. Hilton

Senior Vice President, Corporate Controller and Treasurer

Christopher M. Hoffmann

Senior Vice President and Global Privacy Officer, Business Operations and Law

James C. Johnson

Senior Vice President and Chief Technology Officer

Steven A. Kass

Senior Vice President and Chief Administrative Officer

Colin S. Mooney

Senior Vice President and Chief Digital Officer

Tami A. Munns

Senior Vice President, Corporate Services — Staffing

Brian C. Ochipinti

Senior Vice President, Chief Information Officer, Protiviti

Lynne C. Smith

Senior Vice President, Human Resources and Compensation

Corporate Headquarters

2884 Sand Hill Road Suite 200 Menlo Park, CA 94025 1.650.234.6000 www.roberthalf.com

Registrar & Stock Transfer Agent Computershare Investor Services

P.O. Box 505000 Louisville, KY 40233-5000

Private Couriers/Registered Mail

Computershare Investor Services 462 South 4th Street, Suite 1600 Louisville, KY 40202 1.800.676.0894 1.800.952.9245 (TDD for Hearing Impaired) 1.201.680.6578 (Foreign Shareholders) www.computershare.com/investor

 $Accountemps^{\tiny{\circledR}}$

Robert Half® Finance & Accounting

Robert Half® Management Resources

Robert Half® Technology

OfficeTeam®

Robert Half® Legal

The Creative Group®

Protiviti[®]









